Global status report on drowning prevention 2024



World Health Organization

Global status report

on drowning prevention 2024



Made possible by funding from Bloomberg Philanthropies

Global status report on drowning prevention 2024

ISBN 978-92-4-010396-2 (electronic version) ISBN 978-92-4-010397-9 (print version)

© World Health Organization 2024

Some rights reserved. This work is available under the Creative Commons Attribution-NonCommercial-ShareAlike 3.0 IGO licence (CC BY-NC-SA 3.0 IGO; https://creativecommons.org/licenses/by-nc-sa/3.0/igo).

Under the terms of this licence, you may copy, redistribute and adapt the work for non-commercial purposes, provided the work is appropriately cited, as indicated below. In any use of this work, there should be no suggestion that WHO endorses any specific organization, products or services. The use of the WHO logo is not permitted. If you adapt the work, then you must license your work under the same or equivalent Creative Commons licence. If you create a translation of this work, you should add the following disclaimer along with the suggested citation: "This translation was not created by the World Health Organization (WHO). WHO is not responsible for the content or accuracy of this translation. The original English edition shall be the binding and authentic edition".

Any mediation relating to disputes arising under the licence shall be conducted in accordance with the mediation rules of the World Intellectual Property Organization (http://www.wipo.int/amc/en/mediation/rules/).

Suggested citation. Global status report on drowning prevention 2024. Geneva: World Health Organization; 2024. Licence: CC BY-NC-SA 3.0 IGO.

Cataloguing-in-Publication (CIP) data. CIP data are available at https://iris.who.int/.

Sales, rights and licensing. To purchase WHO publications, see https://www.who.int/publications/book-orders. To submit requests for commercial use and queries on rights and licensing, see https://www.who.int/copyright.

Third-party materials. If you wish to reuse material from this work that is attributed to a third party, such as tables, figures or images, it is your responsibility to determine whether permission is needed for that reuse and to obtain permission from the copyright holder. The risk of claims resulting from infringement of any third-party-owned component in the work rests solely with the user.

General disclaimers. The designations employed and the presentation of the material in this publication do not imply the expression of any opinion whatsoever on the part of WHO concerning the legal status of any country, territory, city or area or of its authorities, or concerning the delimitation of its frontiers or boundaries. Dotted and dashed lines on maps represent approximate border lines for which there may not yet be full agreement.

The mention of specific companies or of certain manufacturers' products does not imply that they are endorsed or recommended by WHO in preference to others of a similar nature that are not mentioned. Errors and omissions excepted, the names of proprietary products are distinguished by initial capital letters.

All reasonable precautions have been taken by WHO to verify the information contained in this publication. However, the published material is being distributed without warranty of any kind, either expressed or implied. The responsibility for the interpretation and use of the material lies with the reader. In no event shall WHO be liable for damages arising from its use.

This document has been produced with a grant from Bloomberg Philanthropies. The contents of this document are the sole responsibility of the World Health Organization and can under no circumstances be regarded as reflecting the positions of Bloomberg Philanthropies.

Cover photo: Child collecting water in rural Bangladesh. © RNLI / Nihab Rahman

Design and layout by Lushomo.

Contents

≡

| Foreword |
|--|
| Acknowledgements |
| Abbreviations |
| Executive summaryix |
| Introduction |
| About this report |
| A note on methodology |
| Section 1: Current global drowning burden 11 |
| Drowning remains a major killer of children and young people |
| Drowning disproportionately affects low-income countries |
| Drowning deaths and rates are declining but the pace is too slow |
| Key risk factors |
| Age19 |
| Sex |
| Poverty and inequality |
| Occupational exposure |
| Climate-related risks |
| Transport on water |
| Migration and refuge-seeking |
| Intentional drowning deaths |
| Drowning risk: evidence and stakeholder perceptions |
| Section 2: Governance and coordination |
| National focal points |
| National drowning prevention strategies 33 |
| National coordination mechanisms |
| Sectoral engagement in drowning prevention |
| Section 3: Policy and legislation |
| National disaster risk management policies 42 |
| Legislation for safety of passenger water-transport vessels |
| Legislation mandating lifejacket use |
| Legislation for swimming pool fencing |
| Alcohol regulations |
| |

| Section 4: Community level interventions | 51 |
|---|-----|
| Installation of barriers near water | 53 |
| Swimming and water safety training | 54 |
| Day care services for pre-school children | 57 |
| Search and rescue services | 58 |
| Lifeguard services | 59 |
| First-responder training | 60 |
| Disaster warning systems | 61 |
| Freely available weather alerts | 62 |
| Building community disaster resilience | 63 |
| Community flood risk mitigation | 64 |
| Section 5: Awareness raising | 67 |
| Drowning prevention mass media campaigns | 68 |
| Section 6: Data and research | 75 |
| Capture of drowning deaths through civil registration systems | |
| Capture of drowning deaths through cross-sectoral data collection | 80 |
| Research on drowning prevention | |
| Section 7: Discussion and key findings | 83 |
| Section 8: Potential for progress | 89 |
| Conclusion | |
| Section 9: Country and territory profiles | 95 |
| References | 236 |
| Annex 1. Methodology | 238 |
| Annex 2. Five domains and 25 subdomains for drowning prevention | |
| | |

≡

Foreword

Globally, there were an estimated 300 000 drowning deaths in 2021 – this is equivalent to more than 30 people losing their lives to drowning every hour of every day. Almost half of these fatalities are under the age of 29, and one quarter are under the age of five.

Nearly all these deaths are preventable, and yet drowning prevention remains a neglected public health issue.

This first-ever WHO Global status report on drowning prevention is published 10 years after the landmark WHO Global report on drowning, which framed drowning as a highly preventable public health challenge that had never been subject to a strategic global prevention effort.

Progress is being made, including the adoption of UN General Assembly and World Health Assembly resolutions on drowning prevention – championed by the governments of Bangladesh and Ireland – and the establishment of World Drowning Prevention Day in 2021, marked on 25 July. The first Global Alliance for Drowning Prevention was established in 2023, which includes membership from UN agencies working to address drowning risk factors across multiple sectors including transport, education, maritime safety, disaster risk reduction and occupational safety, among others.

This report shows that estimated global drowning mortality has declined over time as risks and priorities are better understood. This, in turn, has helped develop more effective drowning prevention initiatives, particularly in low- and middle-income countries, which have the highest burden of drowning deaths. Many of these countries have made progress in addressing drowning prevention, with newly adopted national strategies, improved data systems, and widespread communitybased interventions. These are promising findings.

That said, progress falls far short of what is needed to meet global targets. If we do not urgently strengthen our efforts to prevent drowning, current trends indicate that by 2050, over 7.2 million people, mainly children, could lose their lives to drowning.

The report presents a benchmark against which to track drowning prevention progress over time – at global, regional and national levels - and to galvanize meaningful multisectoral collaboration within governments and across the UN.

This report is the result of a massive collective effort with contributions from over 950 collaborators from 139 Member States and territories.

Building on this momentum, WHO will continue to work closely with Member States to address this preventable cause of death and disability. I encourage all Member States to take the voluntary actions outlined in the UN General Assembly and World Health Assembly resolutions on drowning prevention. These are costeffective solutions that can save lives.

Anyone can drown. No one should.



Tedros Adhanom Ghebreyesus Director-General World Health Organization

Foreword

Drowning continues to be a major public health issue, causing over 300,000 deaths around the world each year. Young children are most at risk, and yet, drowning prevention does not receive the attention or the funding it deserves.

This status report provides specific examples of solutions that prevent drowning. Progress is possible, particularly if governments work with strong partners at the local level.


At Bloomberg Philanthropies, we have supported governments and local organizations that are leading drowning prevention efforts since 2012. As over 90 percent of drowning deaths occur in low- and middle-income countries, that is where we have focused our efforts.

Our work began in Bangladesh, where data showed that drowning was the leading cause of death among children ages 1-4. A lack of daytime supervision was endangering children, so we established and funded 2,500 community childcare sites – and the result was extraordinary. Drowning deaths fell by 88 percent among daycare-enrolled children, which got the attention of the national government. In 2024, the government of Bangladesh officially took over the funding for the program, scaling up support to 8,000 community childcare sites and reaching 200,000 children annually.

Viet Nam offers another example of how philanthropic organizations can, by testing an idea, work with governments to adopt them on a broader scale. Since 2018, Bloomberg Philanthropies has supported the government's development of a curriculum for survival swim instruction. We have also funded swim instruction in 13 provinces with high drowning rates, reaching more than 46,000 children. These efforts have spread across the country, and local governments have committed funding to help achieve an ambitious national goal: 60 percent of children ages 6-15 knowing basic swimming skills by the end of this decade.

Building on this success, Bloomberg Philanthropies announced a significant new investment in 2024. By committing an additional \$60 million, we broadened our support for drowning prevention solutions in Viet Nam and four more countries: Ghana, India, Uganda, and the United States. In the U.S., drowning is the leading cause of death for children ages 1-4, and we are supporting interventions in 10 states with high numbers of drowning deaths.

There is far more that countries can do to prevent drowning. Together with the World Health Organization and our partners, we can save thousands of lives every year.



Michael R. Bloomberg

Founder, Bloomberg L.P. and Bloomberg Philanthropies World Health Organization Global Ambassador for Noncommunicable Diseases and Injuries

vii

Acknowledgements

The Global status report on drowning prevention 2024 benefited from the substantial intellectual contribution of many WHO staff and collaborators. At WHO headquarters' Safety and Mobility Unit, Caroline Lukaszyk coordinated the technical concept, study design, data collection, data analysis, writing and review of the report. Also at WHO headquarters' Safety and Mobility Unit, Jessica Leech supported coordination of data collection and validation; Aida Kaffel led and performed the legislation review; and Rafal Halik and Roksana Mirkazemi led data synthesis and analysis, with support from Bochen Cao and Doris Ma Fat from the WHO Division of Data, Analytics and Delivery for Impact. Overall supervision was provided by David Meddings, Nhan Tran and Etienne Krug.

Advisory Group members actively contributed to study design, review of results, synthesis of key findings and review of the report: Tessa Clemens, Centers for Disease Control and Prevention, Atlanta, United States of America; Fang Dan, World Health Organization Regional Office for the Western Pacific Region, Manila, Philippines; Leilei Duan, National Center for Chronic and Noncommunicable Disease Control and Prevention, China CDC, Beijing, China; Jessica Leech, Royal National Lifeboat Institution, Poole, United Kingdom of Great Britain and Northern Ireland; Tom Mecrow, Royal National Lifeboat Institution, Poole, United Kingdom of Great Britain and Northern Ireland; Frederick Oporia, Makerere University School of Public Health, Uganda; Jonathon Passmore, World Health Organization Regional Office for the European Region, Copenhagen, Denmark; Amy Peden, University of New South Wales, Sydney, Australia; Ricardo Perez Nunez, World Health Organization Regional Office for the Americas, Washington (DC), United States of America; Ana Catarina Queiroga, University of Porto, Portugal; Aminur Rahman, International Drowning Research Centre-Bangladesh (IDRC-B), Dhaka, Bangladesh; Binta Sako, World Health

Organization Regional Office for the African Region, Brazzaville, Congo; Hala Sakr, World Health Organization Regional Office for the Eastern Mediterranean Region, Cairo, Egypt; Colleen Saunders, University of Cape Town, South Africa; Justin Scarr, Royal Life Saving Society – Australia, Sydney, Australia; Tashi Tobgay, World Health Organization Regional Office for the South-East Asia Region, New Delhi, India.

Data collection relied heavily on the collaboration of Member States and WHO regional personnel. Nominated Member State officials supported the project and provided official clearance of data gathered and compiled by designated National Data Focal Points and approximately 950 or more collaborators. Country data delivery involved securing consensus among participants. Country-level participation was facilitated through the WHO-designated Regional Data Focal Points who were responsible for training and supervision of country collaborators and ensuring the quality of submitted data: Eunice Chomi and Idrissa Talla (African Region), Alessandra Senisse (Region of the Americas), Salim Chowdhury (South-East Asia Region), Suad Ahmed (Eastern Mediterranean Region), Ana Catarina Queiroga (European Region), and Amy Bestman (Western Pacific Region). Further support at WHO regional level was provided by Binta Sako (African Region), Ricardo Pérez-Núñez (Region of the Americas), TashiTobgay (South-East Asia Region), Hala Sakr (Eastern Mediterranean Region), Jonathon Passmore (European Region), and Fang Dan (Western Pacific Region).

WHO also thanks the following consultants whose expert contributions made this document possible: Angela Burton provided technical writing; Adappt provided the data entry platform, Inis Communications provided country and territory profile generation. WHO thanks Bloomberg Philanthropies for its generous financial support for the development of this report.

Abbreviations

≡

| CRVS | civil registration and vital statistics |
|---------|--|
| GHE | Global Health Estimates |
| ICD | International Classification of Diseases |
| NGO | nongovernmental organization |
| SDG | Sustainable Development Goals |
| UNGA | United Nations General Assembly |
| WHA | World Health Assembly |
| wно | World Health Organization |
| WHO/DDI | World Health Organization Department for Delivery and Impact |

This first-ever WHO Global status report on drowning prevention reveals that an estimated 300 000 drowning deaths occurred globally in 2021. The Western Pacific Region and the South-East Asia Region account for the greatest number of drowning deaths (84 000 and 83 000 respectively, each representing 28% of the global drowning burden), while the African Region has the highest drowning death rate (5.6 per 100 000 population).

Since 2000 the global drowning death rate has fallen 38%, from 6.1 to 3.8 per 100 000 population. While the decline has been seen in all regions, it varies widely – for example, drowning rates decreased by 68% in the European Region, but only by 3% in the African Region.

Drowning deaths remain a tragic and preventable public health crisis, and the declines seen in the past two decades fall short of what is needed to meet the wide range of SDG targets to which drowning prevention can contribute.

Children and young people bear the largest burden

Drowning predominantly impacts children and young people. Children aged under 5 years account for the largest single share of drowning deaths (24%), with a further 19% of deaths among children aged 5–14 years, and 14% among young people aged 15–29 years. Globally, drowning is the fourth leading cause of death for children aged 1–4 years and the third leading cause of death for children aged 5–14 years.

Low- and middle-income countries remain worst affected

Drowning disproportionately affects the poor and marginalized. The vast majority of drowning deaths (92%) occur in low- and middle-income countries, where drowning death rates are 3.2 times higher than those in high-income countries.

Governance and coordination for drowning prevention is absent in many countries

Drowning is a complex health issue which requires the involvement of multiple sectors to effectively address the broad range of drowning risk factors. The degree of collaboration between government sectors and nongovernmental stakeholders for drowning prevention varies between countries, with 40% of countries participating in the report, covering five billion people, stating to bring together multisectoral stakeholders on a regular basis to coordinate national activities to improve safety around water. Just 26% of participating countries, covering 4.2 billion people, report having a national, multisectoral drowning prevention strategy with a sole focus to support the planning and implementation of drowning prevention activities.

Legislation remains an underutilized tool for drowning prevention

Legislation is an underused – albeit powerful – drowning-prevention tool. In some cases, legislation addressing specific drowning risks has high coverage, yet the comprehensiveness of individual laws varies greatly. For example, although 81% of participating countries, covering six billion people, report some type of legislation for the safety of domestic passenger transport vessels, specific attributes to ensure passenger safety are often omitted in the legislation itself: just 38% of submitted laws list specific lifesaving equipment required onboard passenger vessels; only 17% of laws state a ban on the boarding of crew or passengers in a state of intoxication; and just 12% of laws require emergency plans for passenger vessels.

In other cases, there is a notable absence of legislation to address specific drowning risks. Just 14% of participating countries, covering 630 million people, report having national laws for fencing around the perimeter of private and/or public swimming pools for preventing unsupervised access by children. These findings reveal that legislation is often out of step with the scale of the challenge.

Selected community-based drowning prevention interventions are implemented with high-coverage

Promisingly, several WHO-recommended interventions for drowning prevention are reported to be implemented across a large proportion of countries to a high level of coverage. At the national level, 81% of participating countries report providing freely available weather alerts, 73% of participating countries undertake communitybased efforts to manage flood risks, and 71% of participating countries have advanced, national cyclone/ flood/tsunami warning systems.

Other community-based drowning prevention interventions are not prioritized

By contrast, a number of WHO-recommended drowning prevention interventions are not implemented to the same extent. Less than a quarter of participating countries (22%) report incorporating swimming and water safety training into national school curricula despite school aged children (aged 5–14 years) accounting for 19% of the global drowning burden. Further, despite children aged 1–4 years accounting for 24% of the global drowning burden, less than a third of countries (28%) report having national programmes providing safe places for pre-school children with trained carers.

Better data are required to fully understand the burden, context and impact of drowning

Accurate data on the circumstances in which drowning occurs are critical to inform the design and delivery of targeted prevention efforts. In total, 65% of participating countries, covering 3.5 billion people, report collecting data on drowning deaths through civil registration and vital statistics systems (CRVS). Age and sex of the drowning victim are collected by 59% of countries, but information on the place where the drowning took place is collected by just 31% of countries and details on the activity at the time of drowning is collected by just 27% of countries. This often-missing information is critical for informing the design of effective drowning prevention interventions.

The UNGA and WHA resolutions offer a roadmap for action

There is significant evidence on what works to prevent the human, social and economic toll that drowning takes, and both the UNGA and WHA resolutions on drowning prevention offer a clear framework for action. This means accelerating country uptake of the broad sweep of recommendations made through both resolutions, increased investment in proven strategies; matching research, strategies and interventions more closely to the burden; increasing understanding of drowning as a public health, development and equity issue; and increasing public awareness of drowning and ways to prevent it.

Investing in drowning prevention is critical to prevent millions more deaths by 2050

The drowning crisis – largely unrecognized to date, particularly in low- and middle-income countries – requires political will commensurate with its scale and urgency. Increasing global investment in drowning prevention could save the lives of over 774 000 children; prevent 178 000 nonfatal drowning victims from sustaining severe, life-limiting injury; and avert more than US\$ 400 billion in potential economic losses in highburden low- and middle-income countries by 2050.

Progress is possible

Progress is possible and – albeit gradually – it is happening. Some of the commitments set out in the UNGA resolution have seen 50% of countries or more meeting them.

Low- and middle-income countries – those bearing most of the burden – lead the way on some indicators. They are more likely to report a broader range of government sectors involved in drowning prevention efforts than high-income countries, and some have made rapid progress in addressing drowning prevention over the past decade – many with newly developed and adopted national strategies, improved data systems, and community-based interventions with widespread reach.

Everyone should have safe access to water and be able to enjoy water safely. The UNGA and WHA resolutions provide a roadmap that all countries can pursue, and this report can both help lead the way and act as a benchmark for measuring progress into the future.

Introduction

At least 3 million people have lost their lives to drowning over the past decade. An estimated 300 000 of these drowning deaths occurred in 2021¹ alone, 43% of which were among children aged 14 years or younger.

Historically, drowning has been largely absent from the global political agenda, but this changed when the United Nations General Assembly (UNGA) adopted its firstever United Nations General Assembly Resolution on Drowning Prevention in 2021 (1) (Box 1), creating a global framework for drowning prevention that all 194 Member States endorsed.

The resolution affirmed that drowning is preventable; that scalable, low-cost interventions exist; and emphasized the urgency of developing an effective and coordinated response by stakeholders. It also recognized the many intersections that exist between drowning prevention and the SDGs, and highlighted how efforts in drowning prevention can help drive progress towards sustainable development (Box 2).

Box 1. UNGA Resolution on drowning prevention

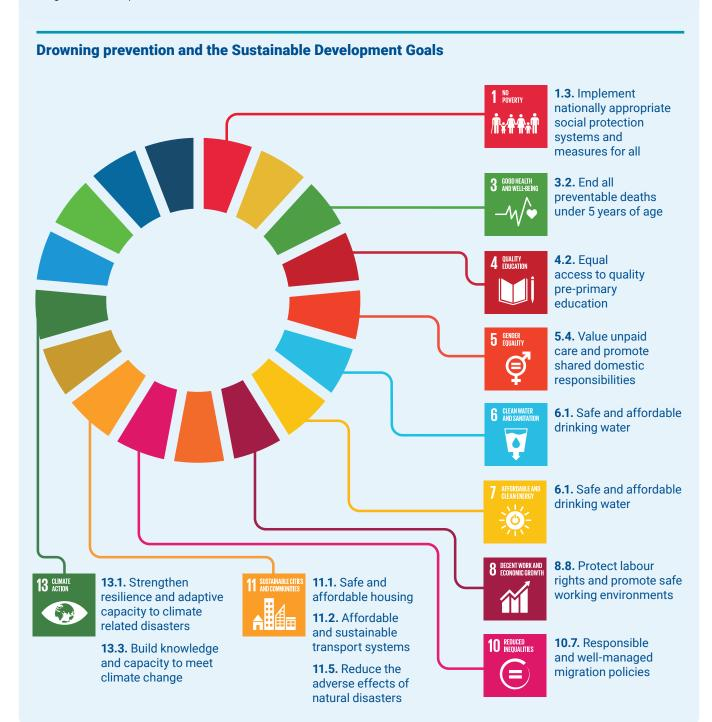
The UNGA resolution provides a framework for drowning prevention for countries in all regions and all income levels. It offers a roadmap for action, supported by available technical guidance from WHO and opportunities for knowledge exchange and collaboration between countries. It requests that all Member States:

- appoint a national focal point for drowning prevention;
- develop a national drowning prevention plan;
- · develop drowning prevention programming in line with WHO-recommended interventions;
- · enact and enforce of water safety laws, across all relevant sectors;
- include drowning within civil registration and vital statistics registers and aggregate all drowning mortality data into national estimates;
- · promote drowning prevention public awareness and behaviour-change campaigns;
- integrate drowning prevention within existing disaster risk reduction programmes;
- support international cooperation by sharing lessons learned, experiences and best practices, within and among regions;
- promote research and development of innovative drowning prevention tools and technology, and to promote capacity-building through international cooperation, in particular for developing countries;
- · consider the introduction of water safety, swimming and first aid lessons as part of school curricula.

²⁰²¹ is the most recent year for which estimated drowning death data are available.

Box 2. Drowning prevention and the Sustainable Development Goals

Drowning prevention efforts are critical to achieving many SDG targets. As the drowning burden falls particularly heavily on young children, drowning prevention efforts are particularly important to reach target **3.2**, to end all preventable deaths of children aged under 5 years. Furthermore, ensuring safe child access to day care and pre-school services in communities near waterbodies contributes to SDG target **4.2**, equal access to pre-primary education. And in addressing the critical role of caregivers in providing effective supervision to young children around water (among many domestic responsibilities), drowning prevention links to the achievement of target **5.4** on unpaid care work.



Box 2. (continued)

Establishing environments where individuals have safe access to water for daily household tasks links to the water, sanitation and hygiene (WASH) agenda, feeding into the achievement of target **6.1**, safe and affordable drinking water. Ensuring safe working environments and safe working conditions for occupations that involve frequent exposure to hazardous water, such as in the fishing and maritime sectors, contributes to target **8.8**, protect labour rights and promote safe working environment.

Policies to improve the safety of migration routes over water, particularly for those travelling in treacherous conditions on overcrowded and unsafe vessels are critical for achieving target **10.7** on well-managed migration. Ensuring access to safe and reliable transport over water contributes to the achievement of target **11.2**, affordable and sustainable transport systems. Building sustainable communities that are resilient to the impacts of water-related natural disasters, including floods, and able to adapt to the growing impacts of climate change corresponds to a variety of targets in SDGs **1, 11 and 13**.

About this report

In 2023, the World Health Assembly (WHA) Resolution on Accelerating Action on Global Drowning Prevention (2) (which builds on the recommendations of the UN resolution on drowning prevention) requested the development of a WHO Global status report on drowning prevention. This report, the first of its kind, outlines the drowning burden globally and at country level, and acts both as a benchmark for tracking global drowning prevention efforts into the future and as a roadmap to inform those efforts. It has been developed with contributions from over 950 collaborators from 139 Member States and territories, demonstrating the high degree of global commitment to addressing this issue.

Purpose of this report

This report fulfils WHO's mandate under the UN resolution to assist Member States in their drowning prevention efforts, and reports on Member States' actions to meet the recommendations set out in both the UN and WHA resolutions. It can be used to generate greater political action by relevant government stakeholders – from health to transport and tourism, education to maritime safety, and law enforcement, among others – and to spur greater national and international collaboration to address what is a preventable cause of death and injury. The report:

- summarizes available data to help understand the drowning burden both globally and at the country level, and provides an overview of trends since 2000;
- presents findings on the global status of drowningprevention governance efforts, and legislation addressing drowning-prevention risk factors;
- provides an overview of the status of key actions and interventions to prevent drowning;
- highlights gaps in knowledge to inform further research on drowning prevention;
- aims to strengthen the network of individuals working on drowning prevention around the world;
- provides a benchmark to assess progress in drowning prevention.

What this report contains

This report is structured around five key domains to help guide implementation of drowning-prevention efforts, and an associated 25 subdomains that together reflect the key actions of the UN and WHA resolutions (Fig. 1). These domains are: central governance and cross-sectoral coordination for drowning prevention at the national level; development of cross-sectoral policies and legislation to address the broad scope of drowning risks; implementation of evidence-based, community-level interventions for drowning prevention; awareness-raising and strategic communications to increase understanding of the drowning burden and risks; data-system capacity to capture high-quality data on drowning events; and research sector involvement in drowning-prevention efforts.

This framework aims to enable and engage actors of different types in drowning prevention efforts with various sets of skills, expertise, resources, networks, and means of influence. For maximum effectiveness it is intended that these efforts happen across all domains simultaneously and collaboratively.

| Domains | Sub-domains for drowning prevention | | |
|-------------------------------------|--|--|--|
| Governance and coordination | National focal point National coordination mechanism National drowning prevention strategy | | |
| Policy and legislation | Disaster risk management policyLegislation for safety of passenger vesselsLegislation mandating lifejacket useLegislation for swimming pool fencingAlcohol regulations | | |
| Community level interventions | Daycare services for pre-school childrenInstallation of barriers near waterLifeguard servicesDisaster warning systemsCommunity | | |
| Awareness raising | Drowning prevention mass media campaignsAwareness campaigns on alcohol use near waterAwareness campaigns on child drowning | | |
| Data and research | Capture of drowning deaths through civil registration systemsResearch on drowning preventionAvailability of sufficiently | | |

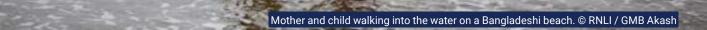
Fig. 1. Five domains and 25 subdomains for drowning prevention

- Section 1 sets out global drowning burden estimates based on latest statistics from WHO's Global Health Estimates (3) by WHO region, country-income level, and key risk factors. It also presents an overall picture of stakeholders' own perceptions of drowning burden and risk.
- Section 2 contains information from countries on drowning-prevention governance and coordination, including national strategies and focal points.
- Section 3 contains information from countries on drowning-prevention policy and legislation, particularly maritime safety, fencing around public and private swimming pools, and regulation of alcohol sale and use near water.

- Section 4 contains information from countries on evidence-based, community-level interventions to prevent drowning.
- **Section 5** sets out countries' efforts to raise public awareness of drowning.
- Section 6 presents a snapshot on data collection systems in countries via two sources – civil registration and vital statistics systems (CRVS) and routine data collection by sectors.
- Section 7 discusses the report's findings at global and regional levels.
- Section 8 explores the potential for progress.
- **Section 9** contains a set of at-a-glance summaries of individual countries' status on work to prevent drowning.

What this report does not contain

While this report has a primary focus on fatal drowning (i.e. drowning events that result in death), it is critical to acknowledge the potentially severe impacts that nonfatal drowning can have. This can include longterm health problems and life-long disability (4). Due to significant challenges in documenting cases of nonfatal drowning, particularly in settings with limited access to health care and a lack of robust data systems, accurate global data on the scale and impacts of nonfatal drowning are largely unavailable. As a result, drowning deaths only are used throughout this report to quantify the impact of drowning.



A note on methodology

This report has been developed through a national consultation process open to all countries. In 2023, a questionnaire was developed in consultation with the Advisory Group formed for this report, comprising 19 global drowning prevention experts representing all WHO regions. The questionnaire was designed to gain a country-by-country understanding of:

- the current scale of the drowning burden according to WHO's Global Health Estimates data, and how stakeholders contributing to this report perceive risk factors;
- the development and status of action plans, laws and policies that respond to drowning prevention challenges;

- the status of existing national, multisectoral collaborations to address drowning;
- the availability of drowning data and reporting mechanisms;
- the availability of drowning prevention interventions at the community level; and
- any technical assistance required to address shortcomings.

All 194 WHO Member States were formally invited to collaborate on this report. In total, 135 Member States (70%) and four Territories submitted completed questionnaires and agreed to be included in the report. This covers a population of 6.9 billion people, equivalent to 85% of the world's population.

Content analysis of selected policies, plans and legislation

Detailed content analysis was performed on the evidence submitted by countries for the following strategies, mechanisms, policies and laws (where they existed):

- national drowning-prevention strategies;
- national coordination mechanisms for drowning prevention;
- policies for disaster risk management that reference drowning prevention.
- legislation for safety of water-transport vessels;
- legislation for fencing around the perimeter of public and private swimming pools.

The exploratory analysis reveals the presence of several sets of "key attributes" common to many of the most comprehensive policies, plans and laws. These key attributes, and their prevalence, are set out in the relevant subsections of this report. While these key attributes in no way represent best practice, they may nevertheless form the starting point for activities to identify evidencebased guidance for drowning prevention policies, plans and laws into the future. Their prevalence as described in this report may help form a baseline against which to measure their inclusion in coming reports.

Mortality estimates

Mortality estimates for all causes of death are updated periodically by the WHO Division of Data, Analytics and Delivery for Impact (WHO DDI). As more data are submitted by countries and territories to WHO DDI, mortality estimates for all causes are updated retrospectively. Thus, total fatality numbers presented in this report do not necessarily correspond to WHO estimates published in previous years. The revised drowning mortality estimates for the previous years are as follows:

- 2021 300 000 drowning deaths
- **2019** 314 000 drowning deaths
- 2015 334 000 drowning deaths
- **2010** 339 000 drowning deaths
 - 2000 375 000 drowning deaths

WHO mortality estimates for drowning are based on International Classification of Diseases (ICD) categories W65–W74. ICD categories with relevance to drowning beyond this range (such as X71, X92, Y21, V90, V92 and X38) are not included in WHO drowning mortality estimates (Box 3). The country-income levels used in this report reflect World Bank Group classification (low, lower-middle, upper-middle, and high), based on each country's gross national income in 2023. Population estimates have been taken from UN World Population Prospects (2024 Revision). More information is available in the Methodology section.

Box 3. WHO Global Heath Estimates for drowning

WHO Global Health Estimates (GHE) are primarily based on most the recent vital registration (VR) data submitted by countries to WHO. To be included in GHE, VR data must meet certain criteria for completeness and quality: the data are available for 5-year age groups to ages 85 and over; data are coded using ICD-9 or ICD-10 (vs. a prior version of ICD); at least five years of data are provided by ICD code; both early (1998-2006) and recent (2015-2021) data were reported to WHO; the average prevalence of HIV among adults aged 15 to 49 was 1.5% or lower during 2000-2018; and the country/territory's vital registration data were assessed as medium or high quality. To assess drowning burden, WHO includes ICD categories **W65–W74** in drowning death estimates:


- W65: Accidental drowning and submersion while in bathtub
- W67: Accidental drowning and submersion while in swimming pool
- W69: Accidental drowning and submersion while in natural water
- W73: Other specified cause of accidental non-transport drowning and submersion
- W74: Unspecified cause of accidental drowning and submersion

WHO does not include the following ICD categories in drowning death estimates:

- X71: Suicide by drowning
- X92: Homicide by drowning
- Y21: Cases of drowning of undetermined intent
- V90: Drowning and submersion due to watercraft overturning
- V92: Drowning and submersion due to accident on board watercraft, without accident to watercraft
- X38: Flood

Only 26 countries provided data for ICD codes outside of W65–W74 of appropriate quality, resulting in a small dataset which for which it was not possible to meaningfully extrapolate global trends. As a result, these data are not included in this report.

Group of children playing in a river in Bangladesh. © RNLI / GMB Akash



SECTION 1: Current global drowning burden

In 2021, there were an estimated 300 000 drowning deaths globally (3) – a slight decline of almost 14 000 deaths from the 2019 drowning fatality estimate.²

In terms of overall **numbers**, an alarming 24% of these deaths (73 000 deaths) are among children aged under 5 years, with a further 19% (57 000 deaths) among children aged 5–14 years.

Drowning death **rates**³ were highest among children aged under 5 years (10.9 deaths per 100 000 population), followed by older people aged 70 years and above (7.7 per 100 000 population). Most drowning deaths (92%) occurred in low- and middle-income countries, with WHO's Western Pacific Region accounting for the highest number of deaths of all regions.

Drowning remains a major killer of children and young people

Compared to other causes of death, WHO's latest Global Health Estimates (2021) reveal that drowning is the fourth leading killer of children aged 1–4 years and the third leading killer of children aged 5-14 years. Among adolescents and young adults aged 15-29 years, drowning is the 12^{th} leading cause of death (Table 1).

Table 1. Leading causes of death for children and young people, globally, 2021

| | 1-4 years | 5-14 years | 15-29 years | |
|----|------------------------------|--|--|--|
| 1 | Lower respiratory infections | Road injury | Road injury | |
| 2 | Malaria | Lower respiratory infections | Interpersonal violence | |
| 3 | Diarrhoeal diseases | Drowning | Self-harm | |
| 4 | Drowning | Diarrhoeal diseases | COVID-19 | |
| 5 | Measles | Congenital anomalies Maternal conditions | | |
| 6 | Congenital anomalies | Meningitis | Tuberculosis | |
| 7 | Tuberculosis | Malaria | Collective violence and legal intervention | |
| 8 | Protein-energy malnutrition | Tuberculosis HIV/AIDS | | |
| 9 | HIV/AIDS | COVID-19 Ischaemic heart disease | | |
| 10 | Meningitis | HIV/AIDS Cirrhosis of the liver | | |
| 11 | Road injury | Falls | Lower respiratory infections | |
| 12 | Whooping cough | Leukaemia | Drowning | |

Source: (3)

² Mortality estimates for all causes are updated retrospectively and thus total fatality numbers presented within this report will not necessarily be the same as WHO estimates in previous years.

³ This section reports on estimated numbers and rates; the numbers represent overall totals of deaths for populations (be they global or regional) while the rates represent deaths per 100 000 people. Counts of deaths are helpful for quantifying a meaningful burden of drowning (i.e. how many individuals lost their lives each year) while rates are a more reliable tool for investigating change over time (i.e. rates take account of changes in population structure).

Drowning is the leading killer of children aged 5–14-years in the Western Pacific Region; the second leading killer of children aged 5–14 years in the Eastern Mediterranean Region; the third in the South-East Asia Region; fourth in the European Region; and the sixth and seventh leading cause of death for this age group in the African Region and Region of the Americas respectively (Table 2).

Table 2. Leading causes of death for 5–14-year-olds, by region, 2021

| | African Region | Region of the Americas | Eastern Mediterranean Region | European Region | South-East Asia Region | Western Pacific Region |
|----|------------------------------------|----------------------------------|--|----------------------------------|---------------------------------|----------------------------------|
| 1 | Lower respiratory infections | Road injury | Road injury | Road injury | COVID-19 | Drowning |
| 2 | Road injury | Interpersonal violence | Drowning | Congenital anomalies | Road injury | Road injury |
| 3 | Diarrhoeal diseases | Leukaemia | Collective violence and legal intervention | COVID-19 | Drowning | Leukaemia |
| 4 | Malaria | Congenital anomalies | Congenital anomalies | Drowning | Diarrhoeal diseases | Congenital anomalies |
| 5 | Meningitis | COVID-19 | Lower respiratory infections | Lower respiratory infections | Lower respiratory infections | Lower respiratory infections |
| 6 | Drowning | Self-harm | Diarrhoeal diseases | Brain and nervous system cancers | Congenital anomalies | Brain and nervous system cancers |
| 7 | Congenital anomalies | Drowning | Meningitis | Leukaemia | Tuberculosis | Rabies |
| 8 | HIV/AIDS | Brain and nervous system cancers | Tuberculosis | Self-harm | Falls | Falls |
| 9 | Tuberculosis | Lower respiratory infections | Falls | Epilepsy | Encephalitis | COVID-19 |
| 10 | Sickle cell disorders and trait | Epilepsy | COVID-19 | Interpersonal violence | Meningitis | Self-harm |

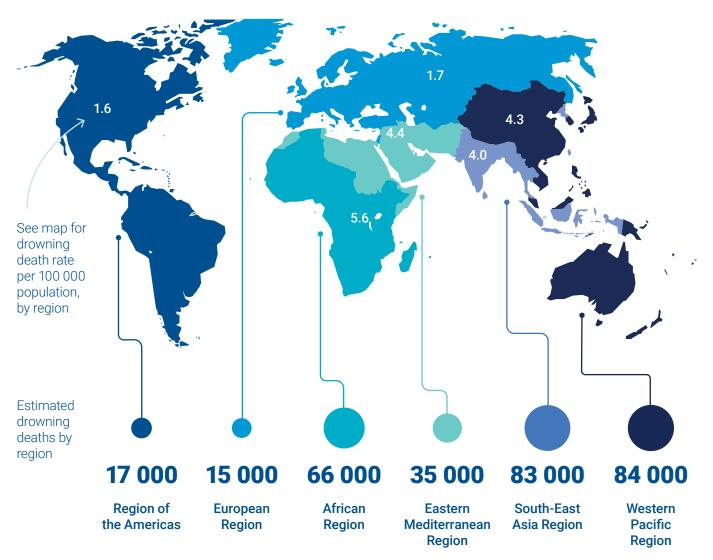
Source: (3)

Drowning disproportionately affects low-income countries

Numbers and rates of drowning deaths by WHO region

In 2021, the highest **number** of drowning deaths occurred in the Western Pacific Region (84 000 deaths, 28% of the global burden) and the South-East Asia Region (83 000 deaths, 28%), followed the African Region (66 000 deaths, 22%); the Eastern Mediterranean Region (35 000 deaths, 12%); the Region of the Americas (17 000 deaths, 6%); and the European Region (15 000 deaths, 5%) (Fig. 2). While the global **rate** of drowning deaths stands at 3.8 per 100 000 people, rates vary significantly by region (Fig. 2). The African Region has the highest rate (5.6 per 100 000 population), followed by the Eastern Mediterranean Region (4.4 per 100 000 population); the Western Pacific Region (4.3 per 100 000 population), the South-East Asia Region (4.0 per 100 000 population); the European Region (1.7 per 100 000 population) and the Region of the Americas (1.6 per 100 000 population).

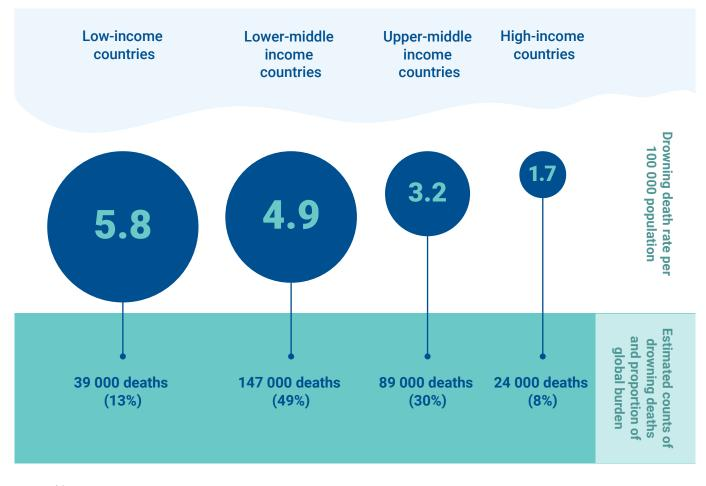




Numbers and rates of drowning deaths by country-income level

Analysis of drowning deaths by country-income level shows that 92% of drowning deaths occur in low-, lower-middle, and upper-middle-income countries, with the remaining 8% occurring in high-income countries (Fig. 3). Low-income countries have a drowning rate 3.2 times higher than high-income countries, at 5.8 deaths per 100 000 people compared to 1.7 deaths per 100 000 people respectively. 92% of drownings occur in low- and middle-income countries, with the rate of drowning 3.2 times higher in low-income countries than high-income countries.

Fig. 3. Estimated counts and rates of drowning deaths by country income level, 2021



Source: (3)

A similar pattern is seen within regions, whereby the highest rates of drowning deaths occur in regions' lowincome and lower-middle-income countries compared to their upper-middle income and high-income countries (Fig. 4). The one exception to this trend is the Seychelles (an archipelago of 115 islands) – the only high-income African Region country to contribute to regional estimates, which has a high drowning mortality rate of 6.6 per 100 000 population.

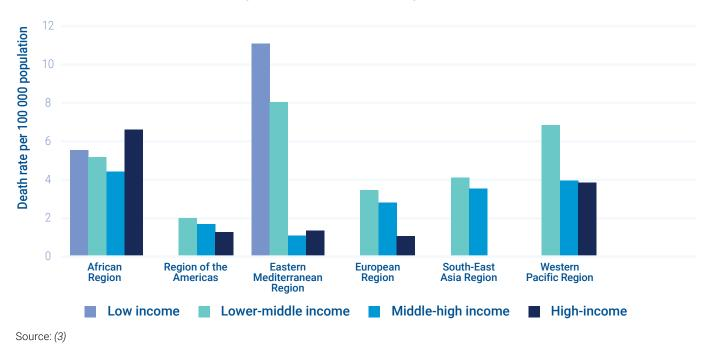


Fig. 4. Rates of drowning deaths, by WHO region and country-income level, 2021

Rates of drowning 2021, by country

Drowning rates by country vary, from 0.2 deaths per 100 000 population (Luxembourg) to 11.9 deaths

per 100 000 population (Solomon Islands). The African Region and the South-East Asia Region have the greatest concentrations of countries with high drowning death rates (Fig. 5).

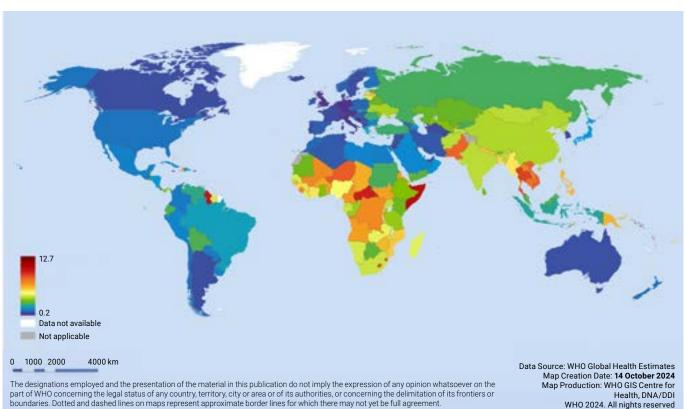


Fig. 5. Rates of drowning by country, 2021

Drowning deaths and rates are declining but the pace is too slow

Globally, estimated **numbers** of drowning deaths have fallen 20% over the past two decades, from 375 000 in 2000 to 300 000 in 2021. Drowning death **rates** have also fallen since 2000 – a decline of 38%, evidenced in all WHO regions and even in some of the highest-burden countries such as Bangladesh (falling from 17 to 6 per 100 000 population), Belarus (falling from 17 to 4 per 100 000 population), Lao People's Democratic Republic (falling from 17 to 7 per 100 000 population) and Myanmar (falling from 13 to 7 per 100 000 population).

However, the decline in rates is slow (an average decline of just 1% per year) and varies markedly by region, with rates in the African Region falling by just 3% since 2000; the Eastern Mediterranean Region by 21%; the Region of the Americas by 38%; the Western Pacific Region by 38%; the South-East Asia Region by 48%; and the European Region by 68% (Fig. 6). Globally, drowning rates have fallen 38% since 2000, but regionally, progress varies widely, signaling the potential for international sharing of best practices.



Fig. 6. Drowning rates 2000–2021, globally and by WHO region



Source: (3)

Key risk factors

Key risk factors for drowning are well-established for high-income countries, but there is much to learn about the context of drowning and associated risks for populations in low-resource settings.

For this section, data from WHO's Global Health Estimates 2021⁴ have been analysed to investigate

patterns of drowning deaths by age and sex, while evidence from other studies has been used provide additional context on those drowning risk factors reported as priorities by stakeholders involved in this report, including occupational exposure to water, climate-related risks, transport over water, migration, and intentional drowning.

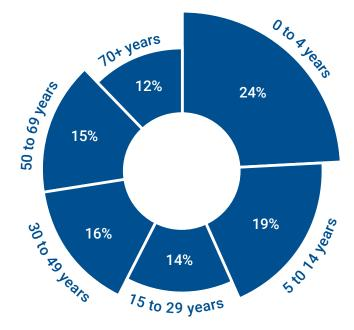
Age

Young children are at a particularly high risk of drowning due to an underdeveloped ability to assess risk, and a lack of swimming and water safety skills. Risk of drowning increases when children interact with water outside of active adult supervision (5). For older children and adolescents, factors such as burgeoning independence, peer pressure, increased risk-taking behaviours, entry into the workforce, and experimenting with drugs and alcohol all increase the risk of drowning (6).

Unsurprisingly, older adults experience different risks for drowning than younger people. These include reduced physical ability and increased mobility limitations, reduced fitness, pre-existing medical conditions, and an associated increased use of medications (7). With many countries experiencing rising life expectancy and ageing populations, drowning prevention among older people is likely to become an issue of greater priority over time.

In terms of overall **numbers**, children, adolescents and young adults aged 0–29 years together account for over half (57%) of all drowning deaths globally. Adults aged 30–69 years account for a further 31%, while those aged over 70 years account for the remaining 12% (Fig. 7).

Fig. 7. Proportion of drowning deaths by age group, globally, 2021



Source: (3)

⁴ WHO's Global Health Estimates present comprehensive and comparable time-series data from 2000 onwards for health-related indicators, including life expectancy, healthy life expectancy, mortality and morbidity, as well as burden of diseases at global, regional and country levels, disaggregated by age, sex and cause.

Analysis of drowning death **rates** per 100 000 population show that the 0–4-year-old age group has the highest rate of drowning deaths (10.9 per 100 000 population), followed by those aged 70 years and above (7.7 per 100 000 population). Regionally, drowning rates among those aged under 0-4 years are highest in the Eastern Mediterranean Region (16.8 deaths per 100 000 population), followed by the African Region (13.5 deaths per 100 000 population); the South-East Asia Region (12.4 deaths per 100 000 population); and the Western Pacific Region (9.2 deaths per 100 000 population) (Fig. 8).

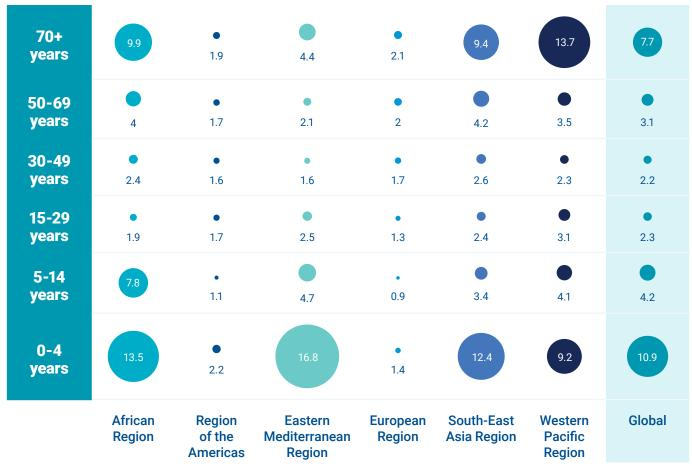


Fig. 8. Rates of drowning deaths (per 100 000 population) by age, globally and by WHO region, 2021

Source: (3)

The burden of drowning according to age groups varies by region. In the African Region, the South-East Asia Region and the Eastern Mediterranean Region, drowning deaths among those aged 70 years or older are lower than those for children aged 0–4 years.

By contrast, in the Western Pacific Region, the drowning death rate for those aged 70 years or older is higher than for those aged 0–4 years, standing at 13.7 deaths per 100 000 population.

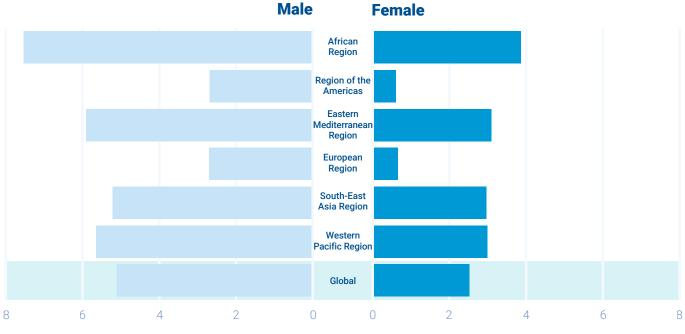
Sex

Globally, the drowning death rate for males is more than twice as high as that for females (5.1 deaths per 100 000 male population versus 2.5 deaths per 100 000 female population). This trend holds true across all regions except in the Region of the Americas and the European Region, where drowning rates are than four times higher for males than females (Fig. 9).

It is worth noting that these two regions have the lowest overall drowning death burdens (6% and 5% of the global share respectively, see next section), indicating that even when environmental risk factors come under control, some of the hardest risk factors to address are intrinsic and/or behavioural. For example, studies show that overall, males are more likely than females to engage in risky activities that can lead to drowning incidents, such as swimming in open water, swimming alone, and at night (8). Males are less likely to wear lifejackets when on board water vessels, and more likely Male drowning death rates are at least double those of female drowning death rates.

to consume alcohol at higher rates than females when engaging in aquatic activities (8). Further, males are more likely than females to be employed in work that frequently exposes them to potentially hazardous water, such as fishing, construction, transport and maritime occupations (3).

Fig. 9. Rates of drowning deaths by sex, globally and by WHO region, 2021



Death rate per 100 000 population

Source: (3)





Poverty and inequality

Drowning disproportionately affects poor and marginalized people, with the rate of drowning 3.2 times higher in lowincome countries than high-income countries (see "Numbers and rates of drowning deaths by country-income level" section). People in low- and middle-income countries interact with water very differently to those in high-income countries, and the general level of economic and social development in low- and middle-income countries means exposure to water is riskier. Further, populations in low-income countries have the least resources to safely adapt to the risks around them (4).

Regardless of a country's economic development, drowning often affects the poorest and least-educated people who live in rural settings, especially where people have close daily contact with water for work, transport and agriculture (4).

Occupational exposure

The Food and Agriculture Organization estimates that more than 32 000 fishers die while working every year – 80 deaths each day – and hundreds more are injured (9). Fishers often work long hours under harsh weather conditions, increasing the likelihood of injury. Climate change has aggravated the hazardous conditions under which most fishers work, as extreme weather events continue to increase in number and severity, and natural disasters become more prevalent and destructive. Fishers operating in low-lying coastal areas are particularly vulnerable to storms, storm surges or tsunamis, and strong winds. Inland fisheries along rivers or lakes and aquaculture ponds are exposed to flooding.

Small-scale fisheries are particularly vulnerable to the risk of drowning. In some regions, small-scale fishers do not carry safety equipment on board and few wear lifejackets. Many small-scale fishing vessels do not have essential communication and emergency messaging equipment to reach emergency support in case of need (10). Despite greater awareness and improved practices in some countries, the number of injuries and deaths among fishers has risen with the increase in the numbers of commercial fishers worldwide, causing major impacts on families, fishing crews and communities (9).

Climate-related risks

Human-generated climate change is causing extreme weather events, thereby increasing the likelihood and severity of high-impact floods and droughts (11). This rise in water-related hazards disproportionately impacts vulnerable populations and makes previously unaffected communities newly vulnerable.

Flooding

Floods accounted for 44% of all disasters between 2000 and 2019 (12), and it is estimated that 75% of fatalities in flood-related disasters are drowning deaths (13). Along with increased frequency and severity of flood disasters and unplanned urbanization, the number of people exposed to hazards is rising (4), particularly in low- and middle-income countries where people live in flood-prone areas with inadequate warning, evacuation and community protection systems. In a changing climate, exposure to river flooding will double for 323–570 million people, with South and East Asia being the most affected regions (12).

Warmer global temperatures will have implications for winter drownings in countries that have historically

had ice cover on inland waters. The complex nature of changing winters, including warming temperatures, rain on snow, and freeze-thaw events could decrease the stability of ice, suggesting that the risk of winter drowning may increase until lakes become completely ice-free (14). Greater degrees of melting ice contribute to higher and stronger waterflow in rivers which increases likelihood of floods and compromises the safety of water channels such as rivers that often used for transport and fishing, among other purposes (15).

Heatwaves

An increasing likelihood and severity of heatwaves further contributes to drowning risk. As temperatures increase, more people seek water for heat relief and will typically spend longer periods of time in and on the water. Evidence from Australia highlights that risk of fatal drowning is 18% higher on a heatwave day compared to non-heatwave days and further, alcohol consumption increases on days with hotter temperatures (16). Extreme heat may also push people to visit aquatic locations earlier in the morning and later in the evening, potentially triggering a need to reconsider traditional supervised bathing periods (12).



Transport on water

Travelling on water, particularly in volatile weather conditions or without appropriate safety equipment, can increase drowning risk (4). Coastlines and inland waterways are often used as water transport routes, with the type and purpose of the vessels making these journeys varying greatly depending on context. In many low- and middle-income countries, water transport is significantly less regulated than in high-income countries. As a result, daily commuting often takes place on overcrowded and unsafe vessels, operated by staff who have not been appropriately trained to recognize dangerous conditions or perform high-seas navigation, increasing risk of boat capsize and collision (17).

Migration and refuge-seeking

An increasing number of people are displaced from their homes due to conflict, violence, political or economic instability, as well as climate change and other disasters. In many cases, people resort to irregular channels for migration that are extremely hazardous (18). At times, these channels require passage over large expanses of water in treacherous conditions, using overcrowded, unsafe vessels. The Missing Migrants Project, led by the International Organization for Migration, estimates that more than 67 922 people have lost their lives during unsafe migration journeys since 2014. Of these deaths, 39 383 (57%) are attributed to drowning (19). These deaths are not included in WHO global drowning estimates.

Further, evidence indicates that migrants and refugees are at higher risk of drowning after arriving at their destination because they are unfamiliar with their new environment and potential associated aquatic risks, together with a lack of swimming and water safety skills (20).

Intentional drowning deaths

Intentional drowning deaths are comprised of suicide (self-harm) and homicide (assault). The global burden of fatal intentional drowning is not known due to medicolegal challenges in determining intent, as well as religious and cultural beliefs rendering suicide by drowning unacceptable or a crime (21). From a small proportion of high-income countries that do have such data,⁵ suicide may account for up to 42% of national drowning deaths. From the limited available literature, older age and psychiatric illness are known risk factors (21).

⁵ Between 2017 and 2021, 222 drowning deaths in the Republic of Ireland were attributed to suicide, accounting for 38% of all drownings in that period. And between 2012 and 2019, 1739 drowning deaths In the United Kingdom of Great Britain and Northern Ireland were attributed to suicide, accounting for 42% of all drownings in that period.

Drowning risk: evidence and stakeholder perceptions

This report investigated the perceptions of drowning risks held by stakeholders contributing data to this report to gain a deeper understanding of both drowning context and risk that may not be captured through routine data collection systems.⁶

While stakeholders in most participating countries show a broad knowledge of how drowning risk factors are affected by age, location, activity, and circumstances (noting that these perceptions vary according to countryincome level, Fig. 10), there are gaps in knowledge and action around those groups most at risk.

When drowning rates are considered, those worstaffected are children aged 0–4 years, followed by people aged 70 years and above. Despite this, only a quarter of stakeholders consider older people to be particularly at risk of drowning. Although 16% of countries report occupational activities to be a key risk factor for drowning (with 26% specifying fishing as a hazardous activity), there is a notable lack of available data to better understand and address drowning as a component of occupational safety. Further, although 29% of countries report alcohol consumption as contributor to drowning, very few countries collect sufficiently detailed data to understand the context of this risk, and, in turn, develop effective policy and interventions in response.

⁶ As part of data collection for this report, all multisectoral respondents contributing data to the project questionnaire were asked to discuss their perspectives on drowning within their country. Prompts were provided to illicit discussion on drowning risks for specific life stages, locations, activities and events in the national context. The outcomes of these discussions were summarized in one sentence of open text against each prompt. This text underwent qualitative analysis (thematic coding) to investigate trends. Due to a general dearth in quantitative data providing detail on the context of drowning deaths, these open-text responses have been used as a proxy to better understand national circumstances in which drownings occur.



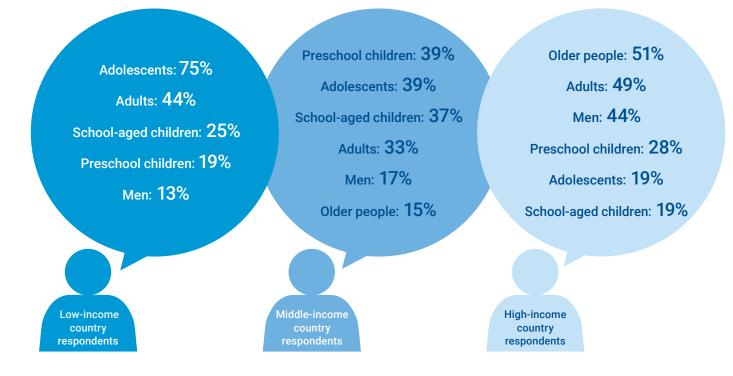


Fig. 10. Stakeholder perspectives on drowning, by age, location, activity^a

Following a survey on perceived drowning risk factors, the number of mentions of key terms was counted and assessed, showing that the broad range of perceived risks can differ between contexts and settings. Note: Percentages represent the proportion of countries reporting each specific risk factor. Many countries reported more than one risk factor per category.

10.1 Demographics

Drowning deaths occur among people of all ages, however, the risk is not uniform across the lifespan, nor is it equal among men and women. Respondents perceived the following demographics to be at greatest risk of drowning in their country:



10.2 Location

Risk of drowning is greater in locations where people often interact with water, particularly if appropriate barriers, safety equipment or rescue services are not available. Respondents perceived the following locations as high risk areas for drowning in their country:



Rivers and lakes 79%



Dams, canals,

channels 14%

irrigation



Home /

surrounds 6%

Ponds and

ditches 32%



Wells 6%



Coastal areas and beaches 29%







Open sea 26%









28

containers 5%

Water tanks / Construction areas 4%


Bath tubs 2%

Harbors 1%

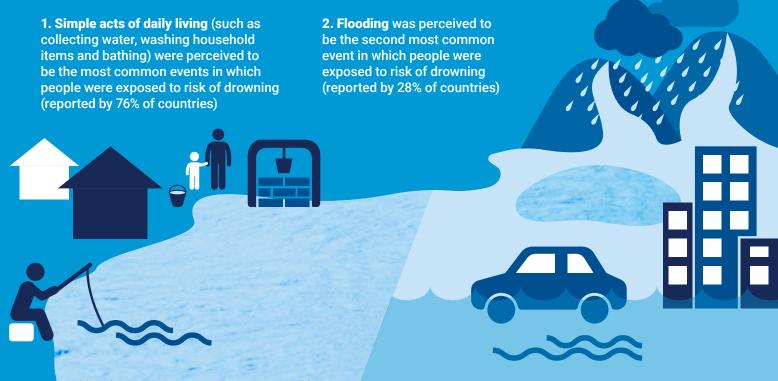
Swimming pools 29%

10.3 Activity

Risk of drowning can increase during activities which place people in close proximity to water without appropriate safeguarding, or through exposure to factors which influence decision making ability. Respondents perceived that the following activities increased the risk of drowning in their country:



10.4 Events Drowning risk can rise during key events which expose people to hazardous water in unanticipated circumstances.





SECTION 2: Governance and coordination

Drowning is a multisectoral issue, and effective prevention measures require the involvement of multiple sectors, including the health, transport, police, tourism, fishing and maritime sectors, among others. Each has its own jurisdiction, knowledge, and resources to contribute, and where aims intersect, each sector can help others achieve their goals. Establishing mechanisms and strategies to lead, coordinate and guide this response is critical, as are government-appointed national focal points to ensure leadership and accountability. This section presents findings on the presence of national focal points, national drowning prevention strategies, national coordination mechanisms, and multisectoral collaboration.

National focal points

Only around half of countries have national focal points for drowning prevention

Government-designated, national focal points for drowning prevention (e.g. a government agency, organization, committee or individual) are reported by only 53% of countries globally, with 41% reporting no national focal point and 6% either not knowing or not providing evidence of one (Fig. 11). Encouragingly, the Eastern Mediterranean Region, the African Region Only around half of countries have a national focal point for drowning prevention, and around one quarter have strategies specific to drowning prevention.

and the South-East Asia Region all report over 60% of countries having a national focal point, which is above the global average.

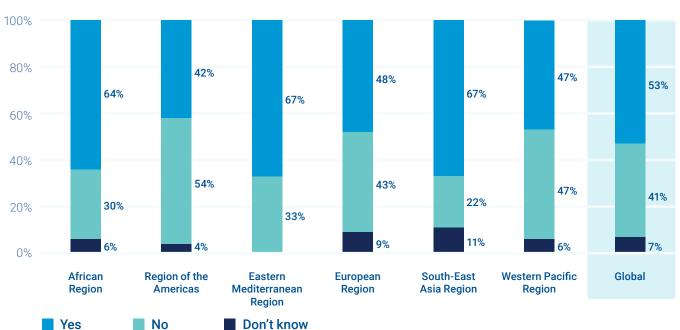


Fig. 11. Proportion of countries with a government-designated focal point for drowning prevention, globally and by WHO region

National drowning prevention strategies

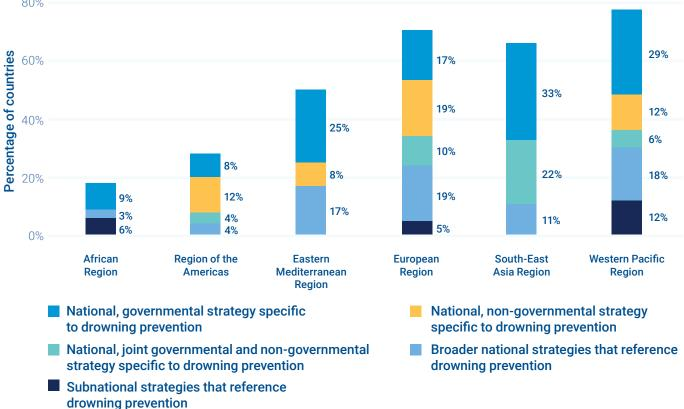
Countries were asked about their drowning prevention strategies – whether national or subnational, governmental, nongovernmental, or whole-of-society; and whether **specific** to drowning prevention or addressing drowning prevention **only as a component** of a broader, crosscutting agenda.

Less than half of countries have strategies

In total, 35% of countries (48 countries) submitted 66 strategies (many countries had more than one strategy) relevant to drowning prevention. Overall, 36 countries (26%) report at least one national strategy specific to drowning prevention. Analysis of these drowning-specific national strategies reveals that 51% are government-led, 29% are non-government led, and 20% are jointly led by government and nongovernmental organizations. Globally, 14 countries (10%) have broader national government strategies that refer to drowning prevention and three countries (2%) have broader national nongovernment strategies that refer to drowning prevention. Further, five countries (4%) have subnational strategies (governmental or non-governmental) that specify drowning.

Across regions, the existence of any type of national strategy addressing drowning prevention varies significantly – from a low of 15% of countries in the African Region to a high of 67% in the South East Asia Region (Fig. 12.). The South East Asia Region has the highest percentage of countries with dedicated governmental national strategies (33%), followed by the Western Pacific Region (29%); the Eastern Mediterranean Region (25%); the European Region (17%); the African Region (9%); and the Region of the Americas (8%).

Fig. 12. Proportion of countries* with drowning prevention strategies of various types, globally and by WHO region^a



^{*} Some countries submitted more than one strategy.

Content analysis of these submitted strategies identifies seven key attributes, and the percentage of strategies in which these attributes appear:

- 1. 98% of strategies state specific drowning prevention interventions for implementation;
- 2. 88% of strategies demonstrate commitment from multiple sectors for the strategies' implementation;
- 3. 85% of strategies identify a lead agency to oversee strategy implementation;
- 77% of strategies identify target priority groups who would most benefit from drowning prevention interventions;
- 5. 52% of strategies include time-bound goals relevant to drowning prevention;
- 6. 42% of strategies include plans for monitoring and evaluation of strategy implementation; and
- 7. 29% set a quantifiable target for either reducing drowning deaths or improving safety around water (see examples in Fig. 13).

A minority of national strategies included plans for monitoring and evaluation and only 29% set quantifiable targets for drowning prevention.

In total, **nine countries** submitted drowning prevention strategies that included all key attributes (19% of all countries who submitted strategies).

Fig. 13. Samples of quantifiable targets for drowning prevention identified from submitted national drowning prevention strategies

| Australia | Reduce drowning by 50% by 2030. |
|-------------------|---|
| Canada | By 2027, reduce drownings among children 1 to 4 years by 95% in five years. |
| Estonia | Reduce water-related accidents from 56 in 2013 to less than 20 in 2025. |
| The Netherlands | Half of 9-year-old children meet the National Swimming Safety Standard by 2024. |
| Norway | No deaths or serious injuries sustained by people in the water transport sector. |
| New Zealand | Reduce per capita preventable drowning deaths using a 5-year rolling average, of 25% by 2025. Target the per capita fatalities moving from 1.59 to 1.19 by 2025. Reduce per capita preventable drowning related hospitalizations using a 5-year rolling average, of 12% by 2025. Target the per capita hospitalizations moving from 3.7 to 3.25 by 2025. |
| Philippines | Reduce drowning mortality by 50% by 2030. |
| Republic of Korea | Coastal drowning incident reduction of more than 10% (607 cases in 2023). Number of deaths reduced by more than 10% (101 people in 2023). |
| Sweden | Reduce the number of people injured or killed in drowning by at least 25% by the year 2033. |
| Switzerland | By 2027, reduce the drowning rate in Switzerland by an average five-year period from 0.6 (currently) to 0.5 victims for 100 000 inhabitants. |
| Sri Lanka | 7.5% relative reduction of deaths due to unintentional drowning. |
| Thailand | Mortality rate from drowning among children aged <15 years is <2.5%. Mortality rate from drowning in all age groups decreases by at least 50 percent from 2017. |
| United Kingdom | Reduce drowning fatalities in the UK by 50% by 2026 and reduce risk amongst the highest risk populations, groups and communities. |
| Viet Nam | Reduce the number of children dying from drowning by 10% by 2025 and 20% by 2030. |

Countries report two key challenges in operationalizing national strategies for drowning prevention: securing strategy endorsement and coordinating strategy implementation. Endorsement challenges include lengthy review and approval procedures by authorities and other stakeholders; lack of recognition of the burden of drowning; and lack of funding; while the key implementation challenge is fulfilling the multisectoral demands of drowning prevention.

Case study: Renewing a successful water safety strategy to make it even stronger, Australia

From rivers to swimming pools, harbours and beaches, a love of the water is at the heart of Australian culture. But in the late 1990s, high rates of child drowning drove the creation of the Australian Water Safety Council (AWSC) and its first national plan in 1998. Fast forward to 2021, and Australia has made huge strides to turn the situation around.

"There's so much to celebrate," says Stacey Pidgeon, Research and Policy Manager at the Royal Life Saving Society – Australia (RLSS-A). "Since 2002, for example, we've seen significant decreases in drowning rates among young children. The Keep Watch supervision campaign and strengthened swimming pool regulations have no doubt played a role in this."

To maintain this trend, AWSC members decided to update the plan, reflecting on what had worked so far and drawing on recently published drowning prevention research. The resulting new plan, the Australian Water Strategy 2030, targets five priority areas (people, places, activities, populations and risk factors), each divided into three focus areas. This creates 15 priorities, each with activities designed to halve drowning by 2030.

"We did get some pushback on those choices, because every stakeholder is understandably passionate about their own areas," says Stacey. "But Australia now holds a drowning dataset going back more than 20 years. It gives robust evidence to prioritize populations that haven't seen as much progress, or areas where new trends are emerging.

"For example, children aged 5–14 aren't a 'priority' in the new plan because data shows this age group has the lowest drowning rate. While the plan renews our commitment to the activities keeping them safe (like learning swim skills), we're bringing focus to other areas that have been overlooked. When you follow the evidence, it also gives you a much better case for attracting government funding and wider support."

Groups and communities that are now a greater focus include Aboriginal and Torres Strait Islander peoples and remote communities. Another change for the new strategy is it takes a longer, 10-year view, giving more time to evaluate activities and work towards its ambitious target. A mid-term review in 2024 is using data and insights gathered so far to measure progress and spot trends that need attention.

"Going into the strategy design, we used findings from our annual National Drowning Reports as well as external data on other influential factors, such as the changing and ageing population, the disruption of COVID-19 and climate change. So it makes sense that we monitor all these contributing factors, and course-correct as needed," says Stacey.

"At the halfway point, we're feeling hopeful. On new projects like local water safety plans, we've got groups working together who may never have interacted before, or seen drowning prevention as being in their power. That's what we're all about: finding the challenges and getting the right people together to make a difference."

"Australia has some of the lowest drowning rates in the world, but still every drowning is tragic and preventable," says Justin Scarr, the council's convenor and RLSSA CEO. "The 2030 strategy marks both a new and renewed approach. We're aiming to reduce drowning in key areas, while ensuring Australians continue to love the water and enjoy it safely."

National coordination mechanisms

Most countries have no coordination mechanism for drowning prevention

Globally, only 56 countries (40%) have an operational coordination mechanism to reduce drowning (Fig. 14).

Of these mechanisms, most are more likely to bring together a mix of governmental and nongovernmental stakeholders (80%) than involve government or nongovernment stakeholders only (18% and 2%, respectively).

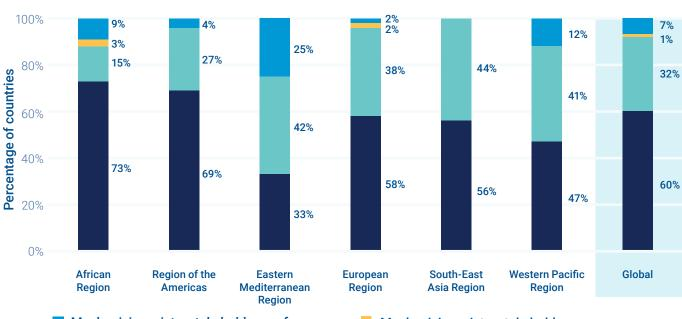


Fig. 14. Proportion of countries with a coordination mechanism to reduce drowning, by type of participant, globally and by WHO region

- Mechanisim exists, stakeholder are from government only
- Mechanisim exists, stakeholders include governmental and non-government actors

Content analysis of submitted documents outlining the mandate, operation and outputs of existing coordination mechanisms identify six key, frequently cited attributes, and the percentage of mechanisms to which these attributes apply:

- 1. 78% of mechanisms demonstrated membership from multiple sectors;
- 2. 69% of mechanisms clearly specified the member organizations involved;
- 67% of mechanisms stated a clear purpose of reducing drowning deaths;

- Mechanisim exists, stakeholder are non-governmental actors only
- No mechanisim/Don't know
- 4. 65% of mechanisms were either led or supported by government;
- 5. 62% of mechanisms had a document outlining its mode of operation; and
- 6. 60% of mechanisms were able to provide evidence of the mechanism delivering or supporting specific initiatives relevant to drowning prevention.

In total, **16 countries** – together accounting for 29% of all mechanisms submitted – had a coordination mechanism that included all key attributes.

Worryingly, but perhaps unsurprisingly, the presence of drowning prevention strategies and focal points – and indeed the multisectoral collaboration that underpin

them – are less evident in countries and regions with a high drowning burden than in those with a lower burden.

Coordination mechanisms are vital for a multisectoral challenge like drowning. While fewer than half of countries had mechanisms, approximately a third of these were exemplary.

Sectoral engagement in drowning prevention

To gauge the breadth and depth of governmental and nongovernmental engagement in drowning prevention across all WHO regions, countries were asked which sectors had specific programmes, initiatives or responsibilities directly contributing to drowning prevention.

Governmental engagement is broad, especially in low-income countries

Overall, countries in all regions report an encouragingly broad range of government sectors involved in drowning prevention, from health, police, transport and the maritime sector, to disaster risk reduction, environment, sport, education and tourism, and the military/coastguard and fisheries. Globally, those most likely to be engaged are the police (77%), health (74%), disaster risk reduction (66%) and maritime safety sectors (66%).

In the Eastern Mediterranean Region, all countries report health sector involvement, and in the South-East

Despite a lack of coordination mechanisms, sectoral engagement around drowning is broad, and includes governmental and nongovernmental stakeholders.

Asia Region, all countries report involvement by their disaster risk reduction and education sectors.

Also of note, when disaggregated by country-income level, low- and middle-income countries generally are even more likely to report the involvement of their governmental health, police, environment, military/ coastguard, fisheries and disaster risk reduction sectors in drowning prevention than high-income countries (Fig. 15).

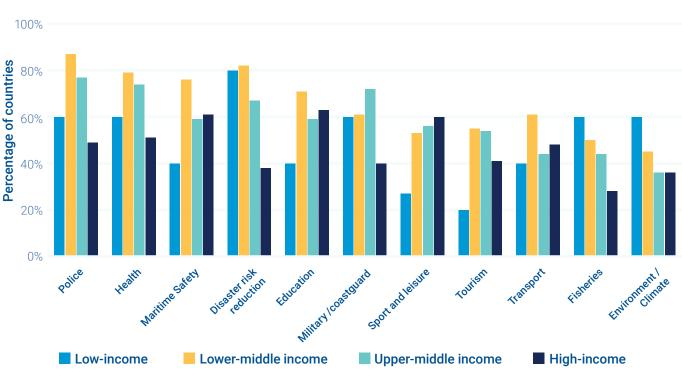
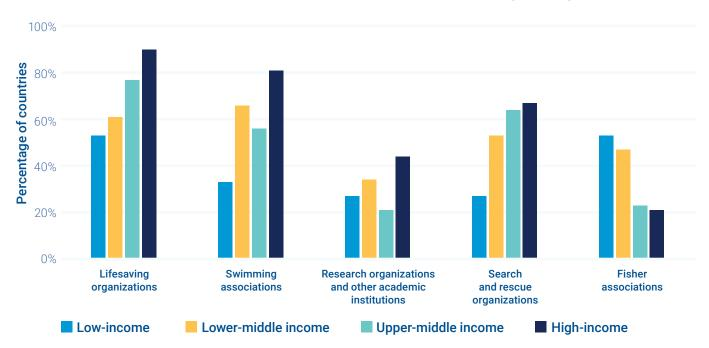


Fig. 15. Government sectors involved in drowning prevention, by country-income level

Nongovernmental engagement is broad

Nongovernmental engagement with drowning prevention also shows an encouraging breadth of stakeholders. Likely stakeholders to be involved in drowning prevention are lifesaving organizations (73%), followed by swimming associations (64%) and search and rescue organizations (58%). When disaggregated by country-income level, highincome countries report greater levels of engagement by nongovernmental stakeholders in drowning prevention across sectors (particularly on the part of lifesaving organizations and swimming associations). The exception was fisher associations, for which low-income countries reported the highest level of engagement (Fig. 16).

Fig. 16. Nongovernmental stakeholders involved in drowning prevention, by country-income level





SECTION 3: Policy and legislation

National policies and legislation provide powerful tools to build and strengthen system level resilience to drowning.

This section provides an overview of the status of selected policies and legislation that improve safety around water, namely: disaster risk management policies that address drowning risk at time of natural disaster,⁷ legislation for safety of water transport vessels to protect passengers while travelling over rivers, lakes and sea; swimming pool fencing legislation to prevent unsupervised access of children to public and/ or private swimming pools; and legislation regulating the consumption and sale of alcohol in close proximity to public waterbodies to prevent intoxication during recreational water-based activities.

These policies and laws demonstrate the intersections of drowning prevention with the broader agendas of disaster risk reduction, maritime safety, urban development, and commercial regulations.

National disaster risk management policies

Countries were asked if their existing national or subnational strategy, policy or plan for disaster risk management referenced drowning prevention, tailored to their context. In total, 31% of countries (43 countries) submitted 47 policies (some countries had more than one policy). Overall, only 24% of participating countries, covering 2.9 billion people, report that drowning prevention is addressed through their national disaster risk management policy. A further 4% report subnational disaster risk management policies that address drowning prevention, and another 3% report references to drowning prevention in both national and subnational disaster risk management polices (Fig. 17). Globally, almost three quarters of countries (73%) do not address drowning prevention in their national disaster risk reduction policy.

When disaggregated by region, the Eastern Mediterranean Region and Western Pacific Region (report the greatest number of countries with national disaster risk management policies that addresses drowning prevention (42% and 35% of countries, respectively).

> Despite drowning accounting for three quarters of deaths in flood disasters, only a quarter of countries address drowning risk in national disaster risk management strategies.

⁷ Integrating drowning prevention into disaster risk management is a key strategic priority in the UN and WHA drowning-prevention resolutions.

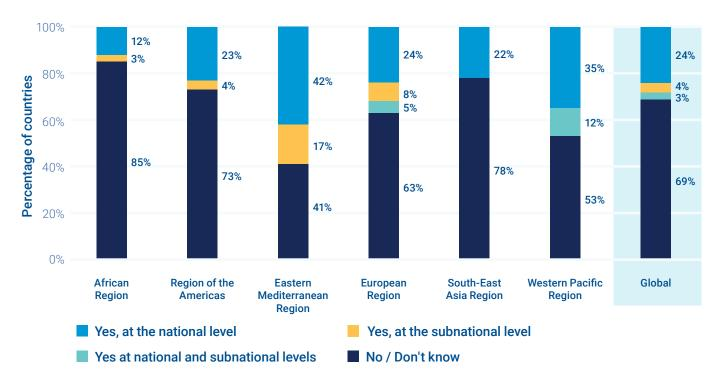


Fig. 17. Proportion of countries with a national disaster risk management policy that addresses drowning risk, globally and by WHO region

There is greater scope for disaster risk management policies to address drowning

Content analysis of submitted national disaster risk management policies reveals varying degrees of reference to risk of drowning at time of disaster. It also identifies five key attributes linking disaster risk reduction with drowning prevention, and the percentage of policies that include these attributes:

- 1. 5% of policies include specific acknowledgement that drowning risk increases at time of natural disaster;
- 2. 9% of policies include interventions for rescue of people who are drowning at time of natural disaster;
- 12% of policies include interventions to reduce the likelihood of drowning deaths at the time of disaster;
- 4. 35% of policies address human safety more broadly during floods; and
- 5. 47% of policies address human safety more broadly at the time of disaster.

Legislation for safety of passenger water-transport vessels

Countries were asked about their laws governing watertransport vessel seaworthiness, safety equipment on board vessels, and other operational considerations. On a positive note, 79% of participating countries, covering 6 billion people, report at least one national law setting minimum safety requirements for the seaworthiness and operation of their domestic passenger vessels (Fig. 18).

The Region of the Americas, the Eastern Mediterranean Region, the European Region and the Western Pacific Region report high percentages of countries with national safety regulations governing seaworthiness and operation (76%–92%) compared to a smaller proportion of countries in the African Region and the South-East Asian Region (70% and 56% respectively). A handful of countries report subnational laws for seaworthiness and operation, and a further 24 countries (19%) report no such laws or being unaware of laws.

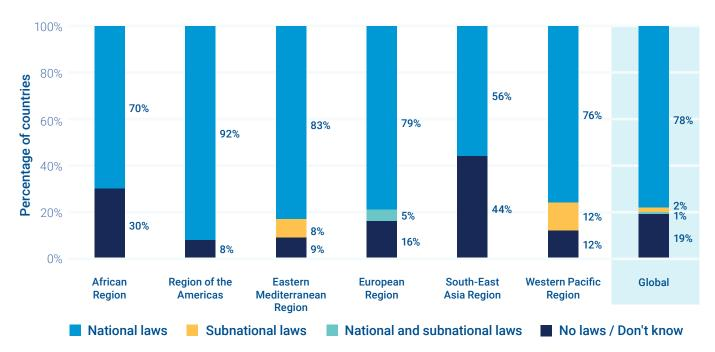


Fig. 18. Proportion of countries with laws setting minimum safety requirements for domestic passenger vessels, globally and by WHO region

Content analysis of submitted legislation reveals that legislation varies greatly in both content and comprehensiveness. It also identifies 11 key, frequently cited attributes and the percentage of laws that include these attributes:

- 56% of laws of laws required a specific certification for passenger vessels;
- 52% of laws included a requirement to respect maximum passenger carrying capacity;
- 44% of laws required periodic safety inspections;
- 38% of laws required vessels to have specific lifesaving equipment on board such as lifejackets and buoys;
- 30% of laws required training, certification and/or watchkeeping for seafarers working on passenger vessels;
- 23% of laws stated structural requirements to vessels to ensure passenger safety;
- 21% of laws required a registration list or counting of passengers boarding the vessel;
- 17% of laws stated a ban on the boarding of crew or passengers in a state of intoxication;
- 14% of laws required vessels to have non-specified lifesaving equipment on board;
- 12% of laws required emergency plans on passenger vessels; and

81% of countries have some type of law (national/ subnational or both) regulating seaworthiness of domestic passenger vessels, but of these:

- only 44% require periodic safety inspections of passenger vessels;
- only 38% list specific lifesaving equipment required on board;
- only 12% require emergency plans on the vessel.
- 9% of laws required passengers to wear and fasten a lifejacket during the entire journey.

No countries have a law that includes all key attributes.



Legislation mandating lifejacket use

Approximately two thirds of participating countries (65%), covering 5.6 billion people, report having national legislation mandating lifejacket use during recreational boating and/or on passenger transport vessels, with a further 17% reporting subnational legislation.

Low- and middle-income regions lead on lifejacket laws

Encouragingly, the Eastern Mediterranean Region and the South-East Asian Region – both low- and middleincome regions – report high percentages of countries with such laws (83% and 78% respectively), with all other regions reporting between 58% and 65% of countries (Fig. 19). Two thirds of countries report national legislation mandating lifejacket use during recreational boating and/or on passenger transport vessels.

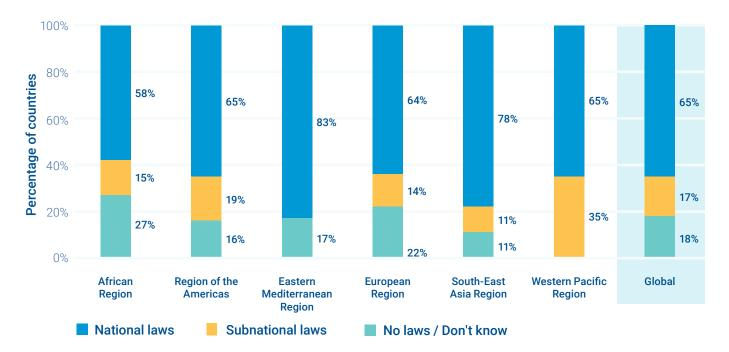


Fig. 19. Proportion of countries with laws mandating lifejacket use, globally and by WHO region

Legislation for swimming pool fencing

Countries were asked about the presence of laws requiring the use of fencing to exclude unsupervised child access to **public** and **private** swimming pools. In total, 32 pieces of legislation were submitted from 24 countries (some countries had more than one law), comprising 26 national laws and six subnational laws.

Laws on swimming pool fencing are worryingly scarce

Despite almost a third of all countries reporting swimming pools as one of the most common locations for drowning deaths, swimming pool barrier legislation is worryingly scarce, with just 9% of countries reporting national laws for **public** swimming pools; 1% reporting national laws for **private** swimming pools; and 4% reporting national laws for both **public** and **private** swimming pools. Existing national swimming pool fencing laws, whether for public and/or private pools, cover 630 million people worldwide. Overall, 86% of 86% of countries report having no laws for fencing around either pubic or private swimming pools.

countries have no national swimming pool fencing laws at all, or none that was known of (Fig. 20). A small proportion of countries report subnational laws for fencing around public and/or private pools.

The Eastern Mediterranean Region has the highest percentage of countries with national swimming pool fencing laws across both public and private swimming pools (24%), followed by the South-East Asia Region reporting 22% of countries.

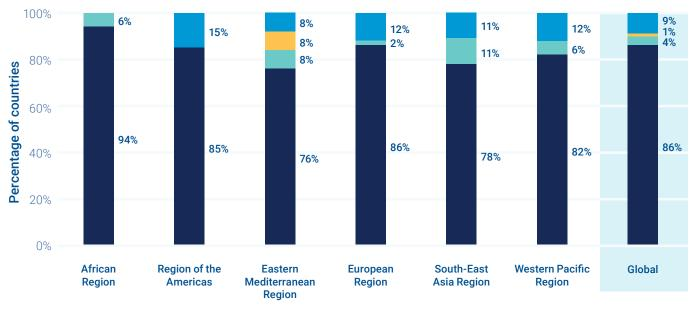


Fig. 20. Proportion of countries with national laws on swimming pool fencing to prevent unsupervised child access, globally

- Countries with national laws for fencing around public swimming pools
- Countries with national laws for fencing around private swimming pools
- Countries with national laws for fencing around public and private swimming pools
- Countries with no national laws for fencing around swimming pools/don't know if laws exist

Content analysis of all submitted legislation reveals that the legislation varies greatly in both content and comprehensiveness, and identifies three key, frequently cited attributes and the percentage of laws that include these attributes:

- 1. 43% of laws included specific a height requirement for swimming pool fencing;
- 2. 30% of laws required four-sided fencing around the perimeter of the entire pool;
- 3. 26% of laws required a self-closing and/or selflatching gate to control access to the pool.

Just **four countries** – together accounting for 17% of all legislation submitted – have national and/or subnational laws that addressed all key attributes identified.

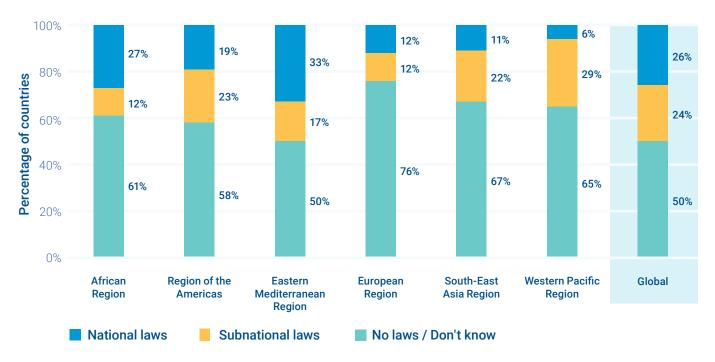


Alcohol regulations

Countries were asked about legislation to regulate alcohol consumption and/or sales near public waterbodies such as beaches and public swimming pools. While 29% of all countries rank alcohol consumption as a major contributor to drowning mortality, only 26% report national regulations restricting alcohol consumption and/or sales near public waterbodies, with this percentage highest for countries in the Eastern Mediterranean Region (33%), followed by the African Region (27%) and the Region of the Americas (19%) (Fig. 21). Half of all countries (50%) had no such legislation at all or were not aware of legislation.

Only 26% of countries have national legislation to regulate alcohol use/sale around public water bodies.

Fig. 21. Proportion of countries with laws to regulate alcohol sale/use around public waterbodies, globally and by WHO region



A small girl crouches near a pond in Bangladesh . © RNLI / Nihab Rahman

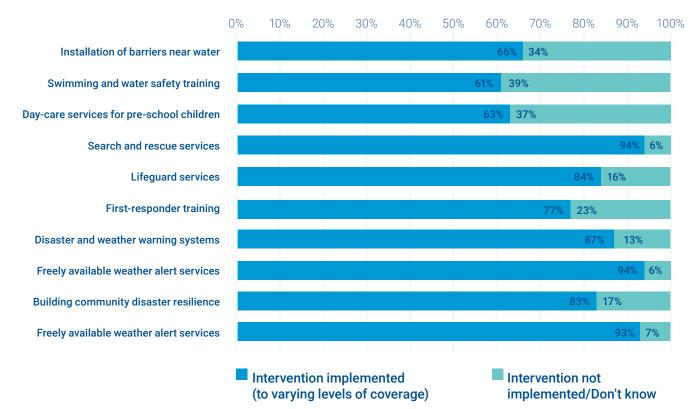
SECTION 4: Community level interventions

The recommended interventions for drowning prevention as set out in the 2014 WHO *Global report on drowning (3)* are evidence-based, cost-effective, scalable, and adaptable to community-level contexts and resources.⁸ For this report, countries were surveyed on their efforts to implement key aspects of these interventions, namely: installation of barriers near water; swimming and water safety training; day-care services for pre-school children; search and rescue services; lifeguard services; first responder training; disaster and weather warning systems; freely available weather alerts;

community-based disaster resilience programmes; and community-based flood mitigation programmes.

Countries were asked to self-categorize the coverage of intervention implementation, indicating whether each intervention was delivered nationally, subnationally with extensive reach, or subnationally with limited reach.⁹ Globally, the picture is encouraging, with more than 60% of countries reporting implementing all activities nationally or subnationally to varying levels of coverage (Fig. 22).

Fig. 22. Proportion of countries implementing key drowning prevention interventions to varying levels of coverage, globally



⁸ The 10 actions to prevent drowning as outlined in WHO's Global report on drowning are: install barriers controlling access to water; provide safe places away from water for pre-school children, with capable child care; teach school-age children basic swimming, water safety and safe rescue skills; train by standers in safe rescue and resuscitation; strengthen public awareness and highlight the vulnerability of children; set and enforce safe boating, shipping and ferry regulations; build resilience and manage flood risks and other hazards locally and nationally; coordinate drowning prevention efforts with those of other sectors and agencies; develop a national water safety plan' address priority research questions with well-designed studies.

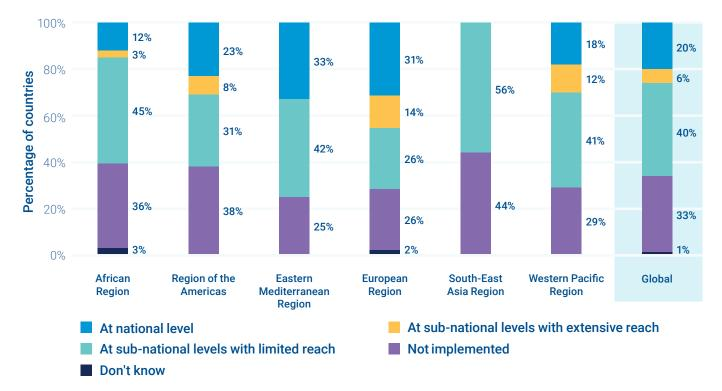
² Countries were asked about the level at which interventions were implemented: **National level** meant the intervention was implemented evenly across the entire country and all people able to benefit from the intervention have access to it, nationally. **Subnational levels with extensive reach** meant the intervention was only implemented in certain states/provinces/districts in the country. In these areas, the intervention has extensive coverage and all people able to benefit from the intervention have access to it. **Subnational levels with limited reach** meant the intervention is only implemented in certain states/provinces/districts in the country. In these areas, intervention implementation in patchy and not all people have access to it.

Installation of barriers near water

Globally, 20% of participating countries report national programmes promoting the installation of physical barriers to control children's access to waterbodies such as pools, wells, ponds and rivers (Fig. 23). Nearly half (46%) of countries report having such programmes at subnational level – though the vast majority of these (40%) have only limited reach. Notably, a third of all countries either have no such interventions or do not know if they exist.

Regionally, the picture is also mixed. The Eastern Mediterranean Region has the greatest share of countries with national programmes (33%), followed by the European Region (31%). Elsewhere, most countries have mainly subnational programmes with limited reach, or no programmes at all (or do not know of any). Only 20% of countries have national programmes promoting barriers to control child access to water bodies.

Fig. 23. Proportion of countries with programmes promoting use of barriers to control child access to water, globally and by WHO region^a



Where a country has reported multiple levels of coverage for an intervention, the highest-ranking coverage is reported in the summary tables (i.e. if a country has reported both "national coverage" and "sub-national coverage" for an intervention, only "national coverage" has been counted.

Swimming and water safety training

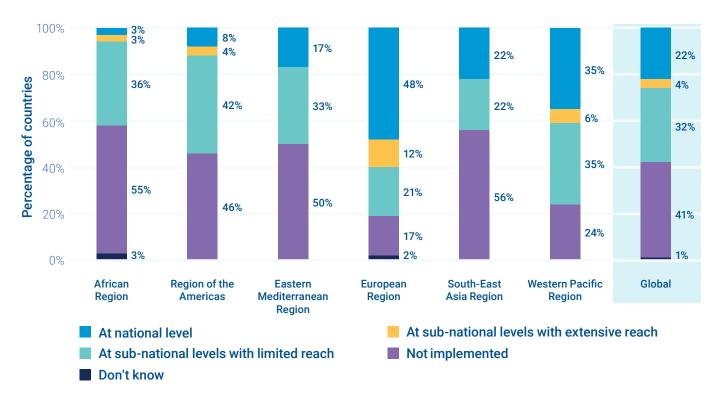
Despite children aged 5–14 years accounting for 19% of the global drowning burden, less than a quarter of participating countries (22%) incorporate swimming and water safety training into national school curricula (Fig. 24). Around a third of countries (36%) report such programmes at subnational level – a third of which (32%) have only limited reach. Well over a third of all countries report no such interventions.

Over half of African Region countries provide no school-based water safety training

At the regional level, the European Region has the greatest share of countries (48%) with national programmes. Of concern, the majority of countries in all other regions mainly have only subnational programmes with limited reach, or no programmes at all. In both the Incorporating swimming and water safety training in educational curricula is a clear path to future progress.

South-East Asian and Eastern Mediterranean Regions, 50% of countries provide no swimming and water safety training through schools – a figure that rises to 55% in the African Region.

Fig. 24. Proportion of countries providing swimming and water safety training in school curricula, globally and by WHO region^a



Where a country has reported multiple levels of coverage for an intervention, the highest-ranking coverage is reported in the summary tables.

Case study: Innovative water safety training centres, South Africa

Only 15% of South Africans can swim, and children make up a high proportion of the country's drowning deaths. To address this, in 2020 South Africa's National Sea Rescue Institute (NSRI) began a Survival Swimming programme. In 2022 deployed an innovative strategy to boost participation in the programme by children who lacked a safe space to learn to swim: a converted red 12-metre shipping container.

The container provides a "survival swimming centre", complete with a 6-metre pool, office space for instructors, and a changing room. Cameras linked up to NSRI provide an extra layer of water safety, and sensors monitor air and water quality. Much of the kit has been donated by swimming pool businesses.

The pool is staffed by local teachers with swimming experience, trained by NSRI in practical swimming evaluation, water safety education, first aid, and data collection. This ensures new skills stay in the community. The instructors teach children swim and self-rescue skills through 13 structured lessons, ending with an assessment.

NSRI's first pilot of the centre was at a primary school on the Western Cape, in a town without municipal pools, where locals turned to dams and rivers to cool down on warm days. Tragically a young boy had drowned in a dam there, giving everyone a poignant motivation to make the pilot a success.

"It took a lot of support from our stakeholders: the school and governors, community leaders, project sponsors, strategic partners and provincial government," says Andrew Ingram, NSRI Drowning Prevention Manager. "We found that media engagement really helped bring in support from external sponsors to get a 'proof of concept' underway."

In its first 6 months, with 1,575 people have been taught at the centre. "We hope to create a swimming culture among the children and teachers we've taught," says Andrew. "The skills the teachers gain will allow them to teach upcoming students how to survive in water."

NSRI are already working on next steps. Four more centres have opened and, with a few modifications like solar panels, the next pools could be installed anywhere in the country.

"I love this programme. I'm learning skills, I'm understanding and I'm healing," says Sanelisiwe Madukwana, a teacher who is bravely learning to swim after her son drowned while playing in a river. "How I wish Khwezi was here so he could have learned too. I know he would have wanted to. It's too late for him, but for my other boys, it's never too late."

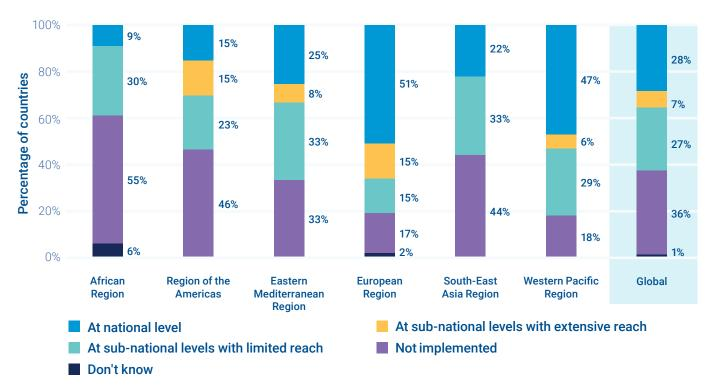


Day care services for pre-school children

Only 28% of countries have national programmes providing safe places for preschool children with trained carers. Despite it being a WHO-recommended strategy for reducing child drowning, less than a third of countries (28%) have a national programme to provide safe places for pre-school children with structured arrangements for childcare provided by trained adults, such as day care (Fig. 25). While 34% of countries report these programmes at subnational level, most of these (27%) have only limited reach. Over a third of all countries either have no such interventions or are unaware of them.

The European Region has the greatest share of countries delivering national-level services (51%), closely followed by the Western Pacific Region at 47%. The greatest share of countries in all other regions have primarily subnational programmes with limited reach or no programmes at all. This is particularly pronounced in the African Region, where almost two thirds of countries (61%) implement no such programmes or are unaware of them.





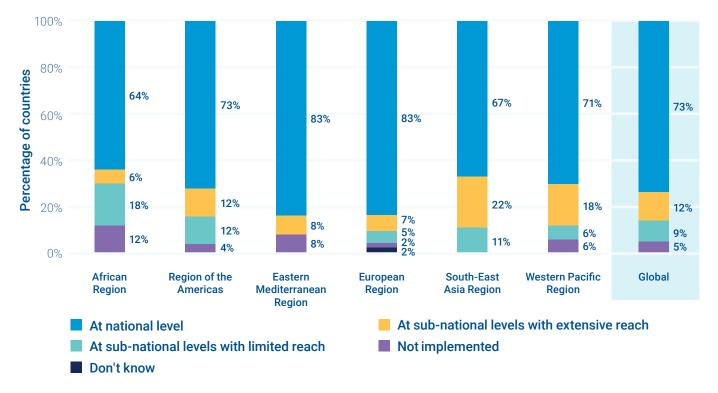
Where a country has reported multiple levels of coverage for an intervention, the highest-ranking coverage is reported in the summary tables.

Search and rescue services

Globally, 73% of countries report having fully operational, national, dedicated search and rescue services. A further 21% report subnational services, over half of which have extensive reach (Fig. 26). Encouragingly, the majority of countries across all WHO regions have national search and rescue services.

Encouragingly, three quarters of countries have dedicated national search and rescue services.





^a Where a country has reported multiple levels of coverage for an intervention, the highest-ranking coverage is reported in the summary tables.

Lifeguard services

Increased coverage of lifeguarding services at public swimming venues is clearly needed. Globally, national provision of lifeguard services at designated public swimming venues is reported by 38% of countries (Fig. 27). A further 45% report these services sub nationally, but only 15% have extensive reach. Overall, 16% of countries have no such services. The Eastern Mediterranean Region reports the highest percentage of countries with nationallevel lifeguard services (58%) while the African Region has the largest share of countries with no such provision (27%), followed by countries in the Western Pacific Region (24%).

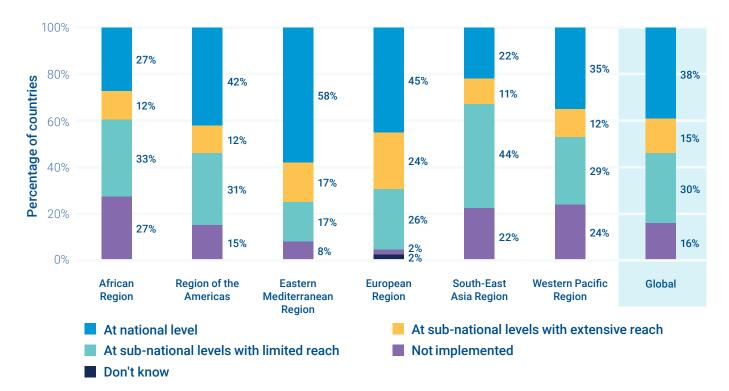


Fig. 27. Proportion of countries providing lifeguard services, globally and by WHO region^a

^a Where a country has reported multiple levels of coverage for an intervention, the highest-ranking coverage is reported in the summary tables.

First-responder training

Despite a third of countries reporting ponds and ditches near homes as common drowning locations, only 33% of countries reported national regular, financially accessible programmes with accredited trainers to train bystanders in safe rescue and resuscitation (Fig. 28). A further 45% of countries have subnational programmes, but only 11% of these have extensive reach, and one fifth of countries have no provision. The Eastern Mediterranean Region has a noticeably higher level of national provision than other regions at 67%, followed by the European Region with 43%. All other regions reported that the majority of such programmes were subnational rather than national, and that the vast majority of those had only limited reach. Safe rescue and resuscitation by trained bystanders is a drowning victim's best chance for survival. Only a third of countries offer nationally accredited programmes.

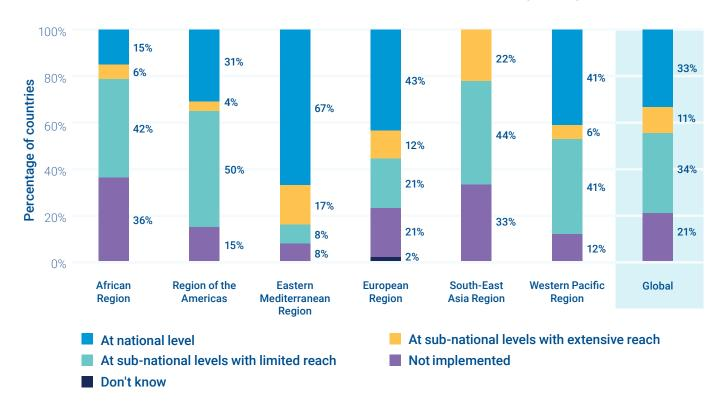


Fig. 28. Proportion of countries providing first-responder training, globally and by WHO region^a

^a Where a country has reported multiple levels of coverage for an intervention, the highest-ranking coverage is reported in the summary tables.

Disaster warning systems

The presence of disaster warning systems globally was relatively strong, with 71% of countries reporting national advanced cyclone, flood, and tsunami warning systems and a further 17% reporting subnational systems (Fig. 29). Only 10% of countries reported having no such system. Regionally, 75% or more of countries in the Region of the Americas, the Eastern Mediterranean Region, the South-East Asia Region, and the Western Pacific Region reported having national disaster warning systems. By contrast, the Eastern Mediterranean Region reported the highest percentage of countries (25%) not implementing a warning system. Almost three quarters of countries have systems providing advance warnings of cyclones, floods and tsunamis.

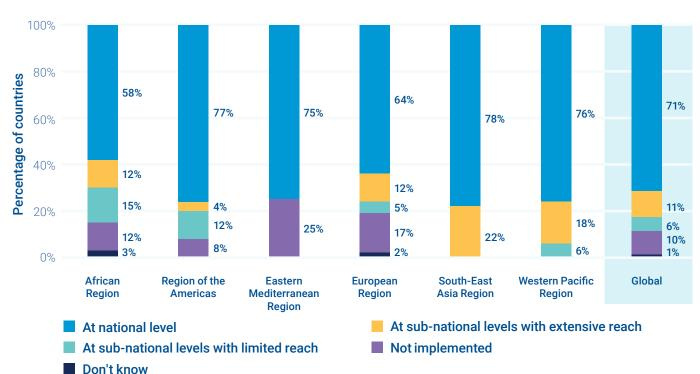


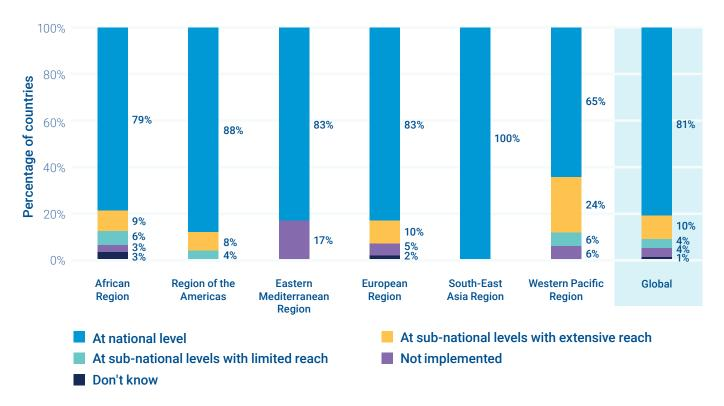
Fig. 29. Proportion of countries providing disaster warning systems, globally and by WHO region^a

^a Where a country has reported multiple levels of coverage for an intervention, the highest-ranking coverage is reported in the summary tables.

Freely available weather alerts

The existence of free weather alert services providing safety information about waterbodies, or specifically about flooding risks, offers a hopeful picture of progress, with 81% of countries reporting these services (Fig. 30). Of note, the South-East Asia Region reported 100% of countries having such a service. This was followed by the Region of the Americas (88%); the Eastern Mediterranean Region and the European Region (83% each); the African Region (79%); and the Western Pacific Region (65%). Encouragingly, five regions reported very few countries lacking such alert systems. Freely available weather alert systems are widely implemented.





^a Where a country has reported multiple levels of coverage for an intervention, the highest-ranking coverage is reported in the summary tables.

Building community disaster resilience

Globally, 42% of countries report national communitybased programmes to build resilience to natural disasters – such as reducing community exposure to environmental hazards, lessening vulnerability of people and property, implementing wise management of land and the environment, and improving preparedness for adverse events. A further 42% of countries report such programmes at subnational level (although 29% of these have only limited reach) and 16% provide no such programmes or are not aware of any (Fig. 31).

The Eastern Mediterranean Region has the highest percentage of countries with national-level programmes (67%), followed by the South-East Asian Region with 56%. In the Western Pacific Region, national and subnational-level programmes are equally 42% of countries report national-level community-based disaster resilience programmes.

common (41% and 42% of countries, respectively), but in all other regions, subnational-level programmes account for the bulk of provision, most of which is of limited reach.

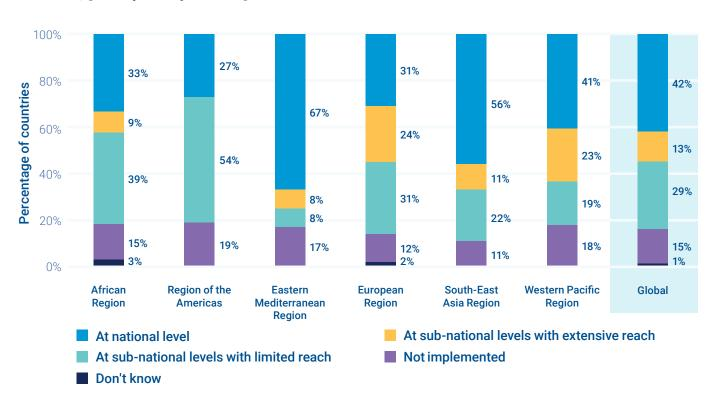


Fig. 31. Proportion of countries providing community-based programmes to build resilience to natural disasters, globally and by WHO region^a

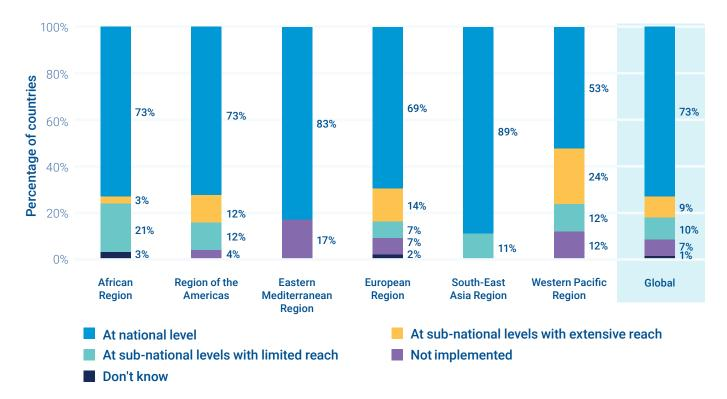
^a Where a country has reported multiple levels of coverage for an intervention, the highest-ranking coverage is reported in the summary tables.

Community flood risk mitigation

Countries were also asked about the presence of community-based programmes specifically mitigating flood risks. On a positive note, globally, 73% of countries report community-based floodmanagement efforts underway at the national level (Fig. 32).

73% of countries report national-level communitybased programmes for flood risk mitigation.

Fig. 32. Proportion of countries providing community-based flood-risk management programmes, globally and by WHO region^a



^a Where a country has reported multiple levels of coverage for an intervention, the highest-ranking coverage is reported in the summary tables.

Case study: Strengthening community flood preparedness, Germany

In July 2021, extreme rainfall in Germany's Ahr Valley meant water levels rose at terrifying rates, giving communities just minutes to evacuate. Homes collapsed and roads, bridges and railways were damaged, preventing rescuers from reaching stranded people.

For the volunteers of Germany's leading water rescue association DLRG, it was a challenge on an unprecedented scale. Thousands responded from rescue teams across the country. In the years since, it has been the task of Vice President Dr Dirk Bissinger and his fellow volunteers to learn from the response and intensify their disaster prevention work.

"Our main aim has been to increase safety for affected communities and our own volunteers," Dirk explains. "We were used to gradual, slower-flowing floods from snowmelt or accumulated rainfall. It gives more notice. With climate change driving more extreme rainfall, these intense flash floods will only happen more often."

DLRG gathered lessons from rescue teams and coordinators, and based on this learning they divided water rescue teams into smaller, more agile units that are quicker to respond. New training focuses on safely navigating hazards like deep, swift-flowing water and floating cars. And volunteers are now routinely vaccinated against waterborne diseases to protect them when working in standing water. New tech has been trialled, including drones to assess the scene and locate casualties, and communications cars to set up networks when lines are down.

DLRG works closely with other organizations like the fire service to share expertise and support each other. While they focus on rescue, others can cover logistics like water pumps, electricity and medical care.

"DLRG has created shareable flood-readiness resources and short explainer videos for social media, all with the key message: if the water's rising, go up," he says. DLRG uses its platforms to alert followers to anticipated floods while their talks at more than 2000 local clubs ensure safety messages reach offline.

Thanks to the links they've forged, DLRG is now working with local government on flood preparedness and evacuation training. The national government has a new alert system that can send an emergency message to every phone in Germany. Dirk and the DLRG team are spurred on to hear their messages are getting through. "A mum emailed us to say 'my kids had seen the video and said we should go to the top floor of the house. We needed to... the next day your team arrived by boat to take the kids to school!' Reading that was the best thing ever."

A woman teaches a child swimming and water safety skills in a community pond in Bangladesh. © RNLI / Nihab Rahman

SECTION 5: Awareness raising

Raising awareness about drowning is critical for generating action: from increasing policy-makers' awareness of the burden and impacts of drowning, through to informing community action by sharing practical, life-saving preventative solutions. Awareness raising can be used to communicate the devastating impacts of drowning on families and communities, while simultaneously offering

hope through promoting actions that can be taken to improve safety around water.

Countries were asked about three key aspects of their public awareness programmes: mass media communication campaigns focused on drowning prevention more broadly, the dangers of consuming alcohol around water, and the importance of child supervision around water.

Drowning prevention mass media campaigns

Mass media communication campaigns can help drowning-prevention efforts engage a wide range of stakeholders and achieve their goals, by promoting new policies, enforcing regulations, implementing

Almost a quarter of countries have not run a mass media campaign on drowning prevention

Despite these benefits, only 46% of countries report running national mass media campaigns of any kind on drowning prevention, with a further 33% reporting running subnational campaigns, though only 9% of these have extensive reach (Fig. 33). Overall, almost a quarter of countries (20%) have not run a mass communication campaign on drowning prevention, or do not know if one has been run.

The Eastern Mediterranean Region reports the highest percentage of countries running both national and subnational campaigns. concrete physical measures, and ensuring communities' acceptance and use of new drowning prevention resources (particularly those that protect children).

Fewer than half of countries run national media campaigns to sensitize people to drowning risks and how drowning can be prevented.

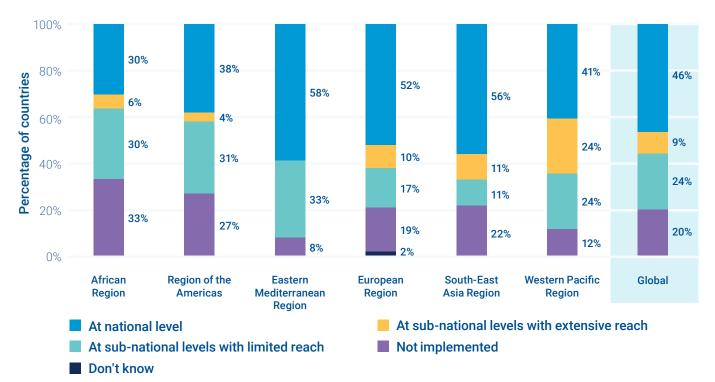


Fig. 33. Proportion of countries running mass media campaigns on drowning prevention, globally and by WHO region^a

^a Where a country has reported multiple levels of coverage for an intervention, the highest-ranking coverage is reported in the summary tables.



Case study: Raising awareness of water safety, Morocco

Morocco's decades-long programme of dam construction has been central to the country's water security. But, as the temperature rises in summer, there's also an increase in drowning deaths as people swim in reservoirs to escape the heat. With more than 100 dams across the country and more under construction, the risk is building too.

A creative new campaign using the concept of a "desert caravan" has been helping communities to understand these risks and what to do in an emergency. The River Basin Agency of Bouregreg and Chaouia (ABHBC) – responsible for dams in a densely populated region of western Morocco – has created a travelling roadshow that's raising awareness and saving lives, in partnership with civic, education, police, water, and energy partners.

In spring 2017, the first caravan was on the move. Under the slogan "Vacations are for relaxation, not for tragedy", the convoy toured villages and central souks neighbouring the El Malleh and Sidi Mohammed Ben Abdellah dams. At each stop, the team broadcast safety messages from a loudspeaker, highlighting the risk of drowning and reminding listeners of the reservoir swimming ban. They demonstrated safe rescue and resuscitation techniques with the support of civil protection services, handed out information leaflets and put up posters mapping the convoy's route.

That summer, no-one drowned in the two dams.

The following year, the caravan set out again. Based on feedback from 2017 they focused on schools, carefully choosing the most impactful timing without affecting important exam periods. Their messages reached more than 15 000 students and – with encouragement to share the advice with their families – an estimated 75 000 young people were reached overall. The initiative has also partnered with national radio and television to spread the message further, and developed cartoons to communicate drowning risks to young people in an engaging way.

"The people we surveyed told us they appreciated the awareness campaign," says Colonel Boutaina. "They learned about the dangers of swimming in the dams' deep waters, which may seem calm and clear, but pose a great risk. Everyone from students and teachers to admin staff and parents valued the resuscitation and rescue demonstrations. As a result of their feedback, we're looking at how the awareness campaigns could run year-round and at more locations. They've also suggested wider improvements to solve the root cause. Building more public swimming pools, for example, would ensure everyone can enjoy the relaxation of swimming in safety."

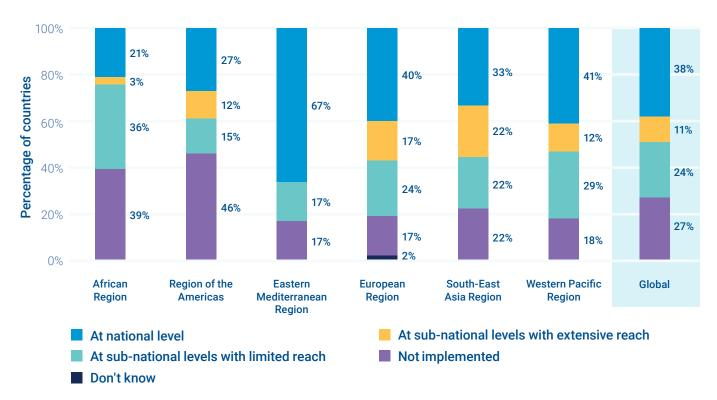


Almost a third of countries have not run campaigns to promote child safety around water

Globally, 38% of countries report running national mass media communication campaigns with a specific focus on child drowning prevention, including the importance of child supervision around water (Fig. 34). A further 35% of countries report subnational campaigns only, but the majority of these (24%) are of limited reach. Close to a third of countries (27%) have not run campaigns to promote child safety around water.

The Eastern Mediterranean Region reports the highest percentage of countries implementing campaigns of this nature nationally (67%), followed by the Western Pacific Region (41%). Notably, in the African Region and the Region of the Americas, a sizeable percentage of countries (39% and 46% respectively) have implemented no such campaigns. Despite drowning being a leading killer of children, only 38% of countries run communication campaigns specifically focusing on prevention of drowning among children.

Fig. 34. Proportion of countries running public awareness campaigns on child drowning prevention, globally and by WHO region^a



^a Where a country has reported multiple levels of coverage for an intervention, the highest-ranking coverage is reported in the summary tables.

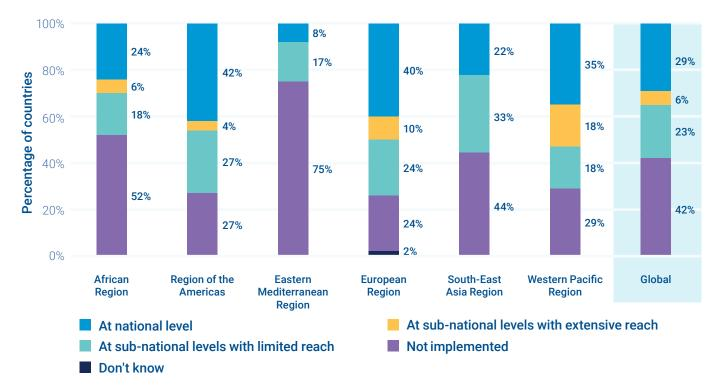
Less than a third of countries have run campaigns on alcohol use near water

Globally, 29% of countries report running national public awareness campaigns highlighting the risks associated with alcohol use around water (Fig. 35). A further 29% report subnational campaigns, but only 6% of these had extensive reach. Overall, 42% of countries had not run public awareness campaigns to reduce alcohol use near water or were unsure whether campaigns had been run.

Three regions have the greatest shares of countries reporting awareness campaigns on alcohol – the Region of the Americas (42%); the European Region (40%); and the Western Pacific Region (35%). Of note, the African Region and the South-East Asia Region report 52% and 44% of countries respectively not running campaigns of this nature, while in the Eastern Mediterranean Region, this 29% of countries run national awareness campaigns on the dangers of consuming alcohol before or during aquatic activities.

figure rises to 75% (though it is important to note that 75% of participating countries from the Eastern Mediterranean Region implement prohibitions regarding the sale and consumption of alcohol, particularly in public areas).





Where a country has reported multiple levels of coverage for an intervention, the highest-ranking coverage is reported in the summary tables.



SECTION 6: Data and research

Accurate and detailed understanding of the "who, where, when and why" of drowning helps develop effective drowning prevention interventions that address priorities in local contexts. Analysing available data helps decide which populations to target and what type of intervention is likely to have the greatest impact, at local, regional or national level. This section presents findings on two fundamental sources for drowning prevention data collection – civil registration and vital statistics (CRVS) systems and cross-sectoral data collection mechanisms. A full understanding of **nonfatal** drowning events (not covered in this report because of the lack of standardized, routinely collected data on these events) is essential to understand the full context of drowning and develop appropriate preventative interventions (see Box 4 on the challenges of collecting drowning data).

Capture of drowning deaths through civil registration systems

Countries were asked if they collected drowning data through their CRVS registers, and, if so, whether that data collection was ongoing; compiled and reported nationally; and what level of detail was recorded in the data.

Location and activity at time of drowning are often not captured in data

Overall, 65% of countries covering 3.5 billion people report collecting drowning data through their CRVS registers, with the highest rates in the European Region (81%), and the lowest in the African Region (48%). Age and sex of the drowning victim are the most-collected variables (59% of countries). Details on the activity at the time of drowning and type of waterbody in which the drowning event took place are much less likely to be captured, with only 27% and 31% of countries respectively recording this data – an important gap to close, as this information is critical for informing the design of effective drowning-prevention interventions.

High-income countries are more than twice as likely as low-income countries to collect drowning data through CRVS, and to do it in an ongoing manner and compile and report the data at the national level. Further, when Information critical to designing prevention programmes, such as activity at time of drowning, or type of waterbody, is frequently missing from data collection systems.

compared to low-income countries, high-income countries are many more times likely to collect data on the age and sex of a drowning victim, the activity at time of drowning, and on the waterbody in which the drowning occurred (Fig. 36).

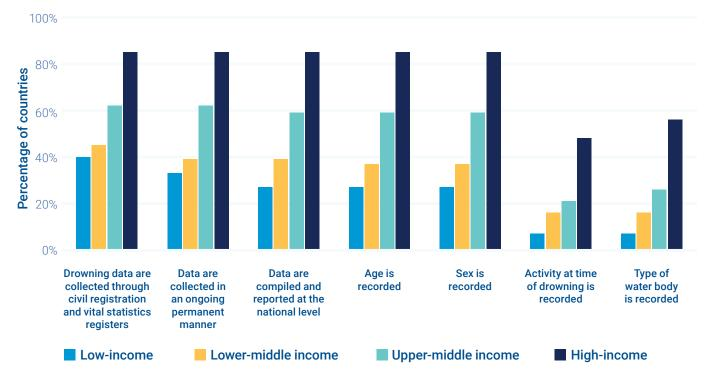


Fig. 36. Proportion of countries capturing drowning data through CRVS by country-income level

Box 4. Challenges to collecting data on drowning

Collecting high-quality data on drowning can be challenging – particularly in low-resource settings and countries with populations spread across large areas.

- As most high-risk drowning events result in death at the drowning location, only a small proportion of drowning cases present at medical facilities (22).
- Hospital-based injury surveillance systems are rare in low-resource hospital facilities and these facilities often do not collect detailed patient data.
- Deaths in community settings are often not registered, particularly in low-income countries or in countries with large geographic spread, resulting in no medical or coronary inquest.
- Self-treatment for injuries and challenges in accessing health services may result in no medical consultation sought.
- Drowning deaths may not always be investigated by the police, resulting in underreporting. This may particularly be the case for child drownings, where deaths have fewer ramifications for property and socioeconomic rights.
- Drownings resulting from natural disasters are likely to be unreported due to population displacement.
- There is a gap in universally agreed upon and consistently applied categories and definitions to allow for global comparisons on drowning burden (23).
- A lack of adequate resourcing and capacity exists to identify sources of drowning data and compile relevant information.

Case study: Collaborating to improve drowning data, Saudi Arabia

A lack of baseline data was the greatest challenge when Saudia Arabia introduced its first national drowning prevention policy in 2021, as there was no central reporting system.

"We had mortality data, but we needed to know more," explains Dr Yasir AlMuzaini, Head of Injury Prevention at the Saudi Public Health Authority (PHA). "To design effective interventions, you need to understand your country's unique risk factors. Data is so powerful, because it tells the story. Who's getting into danger? Who isn't? And why?"

To this end, the Ministry of Health created the Drowning Incident Notification System (DINS) in partnership with the Saudi Red Crescent, Civil Defence and Border Guards. Using a paper questionnaire first, and then a digital app-based form, first responders were asked to capture data at the scene of drowning, which was fed back to the PHA for analysis. Using a phone, tablet or computer, demographics, time of day, location, water body type, signage, rescue equipment and other risk factors were recorded.

"One of the system's strengths is that each organization can access their own data," says Dr Yasir. "We also use their feedback from quarterly meetings to make improvements, like adding dropdown options for new risk factors that they're reporting. Anything we can do to simplify and speed up the process will increase uptake of the system."

A significant improvement has been the new dashboard, which pulls all the data into graphics and charts. At a glance, users can see the trends, seasons, demographics and locations that raise drowning risks.

"We have a much better picture of risk factors, and the evidence to convince decision-makers of the changes needed," says Dr Yasir. 'We noticed that many people who drowned lacked swimming skills. So now we're working with the Ministry of Education to teach this in schools. There are so many decisions like this that we've influenced, because we have a better view of the problem."

The DINS is a temporary step, while a fully-fledged injury surveillance system is developed for Saudi Arabia. But despite this, the partners believe it's a persuasive test case for digital innovation to address other public health challenges.

"When agencies collaborate on a public health initiative, it reflects the seriousness of the issue – and the need for a unified response," Dr Yasir adds. "This collaboration shows the importance of patience, time and concerted effort. It represents a significant leap forward in the country's approach to public health surveillance and drowning prevention."

"I would encourage anyone to make a start, even with a simple paper form. We started from zero two years ago, and already we have a great focus," he concludes. 'If you want to create effective, rapid interventions, you have to have good data."



Capture of drowning deaths through cross-sectoral data collection

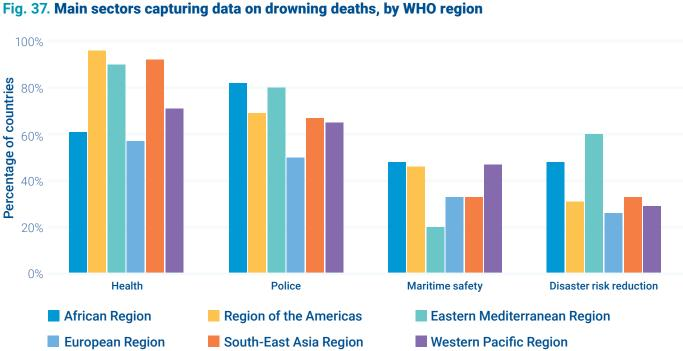
Countries were asked if drowning data were gathered during routine data collection by the health, police, transport, maritime, disaster risk management, sport and leisure, occupational safety and tourism sectors. Globally, 50% of countries report collecting drowning data through three or more separate government sectors. Promisingly, 72% of countries report at least one sector routinely collecting drowning data that are sufficiently detailed, including age and sex of the victim, activity at time of drowning, and type of waterbody.

Health and police sectors are the most likely to collect drowning data

When disaggregated by region, health and police sectors are those most likely to collect drowning death data in all regions (Fig. 37). The next most likely sectors to collect drowning death data across all regions are maritime

Data tends to be collected across a range of sectors, suggesting opportunities for a clearer picture of drowning priorities through coordination and sharing of data.

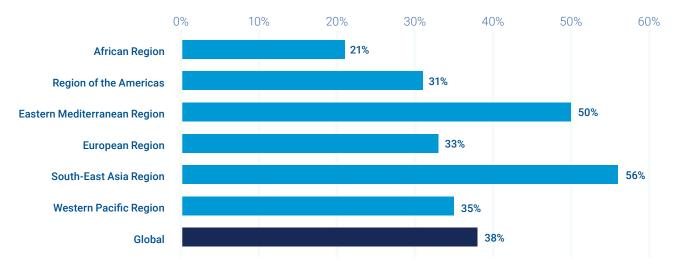
safety and disaster risk reduction. Other sectors notably tourism, transport and occupational safety are absent from data collection efforts in some regions.



Research on drowning prevention

Globally, 38% of countries report that research organizations and other academic institutes contribute to national drowning prevention efforts (Fig. 38). The greatest proportion of countries reporting academic engagement in drowning prevention are in the South-East Asia Region and Eastern Mediterranean Region (56% and 50% of countries, respectively). The lowest proportion are in the African Region (21% of countries).

Fig. 38. Proportion of countries reporting research organizations and other academic institutes contributing to drowning prevention efforts



Women harvest seaweed from plantations in Thailand. © RNLI / Poulomi Basu

SECTION 7: Discussion and key findings

This benchmark-setting Global status report on drowning prevention highlights pressing priorities that are yet to be effectively addressed globally, but also identifies areas of progress. While overall numbers and rates of drowning deaths are gradually declining, and selected WHO-recommended interventions for drowning prevention are being delivered with good coverage in many countries, drowning deaths remain a tragic and preventable public health crisis.

Drowning remains a major killer of children and young people and disproportionately affects low-income countries

Globally, more than 300 000 people died from drowning in 2021, with one in 10 of these deaths occurring in low- and middle-income countries. Indeed, the rate of drowning is more than three times higher in low-income countries than high-income countries. Alarmingly, almost a quarter of these victims are children aged under 5 years, and almost half are under 14 years. This creates a substantial barrier towards achieving SDG target 3.2, to end preventable deaths among children under 5 years of age. Further, the premature death of young people has significant implications on population productivity and sustained economic growth.

Drowning death numbers and rates have declined since 2000, but the pace is too slow

The overall number of deaths fell from 375 000 in 2000 to 300 000 in 2021 – an average decline of 1% per year. Drowning death rates have also fallen, from 6.1 per 100 000 population in 2000 to 3.8 per 100 000 in 2021 – a 38% decrease. While this decline is seen in all WHO regions it varies widely, with the decrease more pronounced in predominantly high-income regions (e.g. a 68% decrease in the European Region) and significantly lower in predominantly low-income regions (e.g. a 3% decrease in the African Region, which has the highest rates of drowning).

Males are more likely to drown than females

Globally, the drowning death rate for males is more than twice as high as that for females (and is around four times higher in some regions). This may be connected to risk taking and alcohol consumption, as well as male occupational exposure to water in dangerous conditions with limited access to safety equipment – for example, as small-scale fishers or water transport operators in low- and middle-income countries. Despite this, drowning prevention engagement globally by the occupational safety sector is low.

Disconnects exist between drowning evidence and country perceptions of drowning risks

There are gaps in knowledge and action around those groups most at risk. For example, in terms of drowning rates, those worst-affected are children under 5 years, followed by people aged 70 years and above. Despite this, stakeholders in low- and middle-income countries perceive this age group to be at the lowest risk of drowning. And although 16% of countries report occupational activities to be a key risk factor for drowning and 26% specifying fishing as a hazardous activity, there is a notable lack of available data to better understand and address drowning as a component of occupational safety.

Authority and strategies for drowning prevention are often absent

Globally, just over half of countries participating in this report have a government-appointed focal point for drowning prevention that takes responsibility for drowning prevention at the national level, and even fewer countries have any kind of drowning prevention strategy. Worryingly, but perhaps unsurprisingly, the presence of drowning prevention strategies and focal points – and indeed the multisectoral collaboration that underpin them – are less evident in countries and regions with a high drowning burden than in those with a lower burden.

Countries face common challenges in adopting and implementing national strategies for drowning prevention

Challenges to adopting national strategies commonly include lengthy review and approval procedures by authorities and other stakeholders; an insufficient understanding of the true burden and impact of drowning; and a lack of resources. When implementing national strategies, common challenges include meeting the multisectoral demands of drowning prevention, including difficulties with establishing effective and sustainable mechanisms for coordination that draw together various sectors and organizations.



Low- and middle-income countries demonstrate successes

More positively, low- and middle-income countries are more likely to report a broader range of government sectors involved in drowning-prevention efforts than high-income countries. Moreover, some predominantly low- and middle-income regions are leading the way on selected indicators (for example, the Eastern Mediterranean Region has the highest percentage of countries with national-level resilience-building programmes, and providing first responder training), and a number of low- and middle-income countries have made rapid progress in addressing drowning prevention over the past decade.

Legislation is not keeping pace with the scale of the challenge

Despite the potential for legislation to reduce drowning risk, only a minority of governments adopt this strategy. Analysis of the presence or absence of laws on aspects such as domestic passenger boat safety, swimming pool fencing, and sale and use of alcohol around public waterbodies reveals that legislation is out of step with the scale of the challenge.

For example, while over three quarters of participating countries report at least one national piece of legislation regulating the seaworthiness of domestic passenger vessels, only 23% of this legislation states structural requirements to ensure vessel safety; only 17% prohibits the boarding of passengers or crew in a state on intoxication; and just 12% of legislation requires emergency plans on vessels.

Similarly, while almost a third of all participating countries report swimming pools as one of the most common locations for drowning deaths, overall only 14% of countries report a national law on fencing to exclude unsupervised child access to public and/or private swimming pools. And while 29% of all countries rank alcohol consumption as a major contributor to drowning mortality, only 26% report national regulations restricting alcohol consumption and/or sales near public waterbodies. Clearly, there is great potential for progress, and those countries in which legislation has been developed can serve as a model for others interested in improving their legislation.

Progress is mixed for drowning prevention interventions

Progress on actions for drowning prevention recommended in the UN resolution presents a mixed picture (Fig. 39). On a positive note, a large majority of countries report at least one national law to set out minimum safety requirements for domestic passenger vessels. With 28% of countries reporting flooding as a major contributor to drowning deaths, an encouraging 73% of countries undertake community-based efforts to manage flood risks at the national level. To further mitigate drowning risks associated with adverse weather events, 81% of countries report providing freely available weather alerts and 71% of countries have advanced, national cyclone/flood/tsunami warning systems.

Less positively, with children aged 14 years or under accounting for 43% of the global drowning burden, less than a quarter of countries incorporate swimming and water safety training into national school curricula, and less than a third have national programmes providing safe places for pre-school children with trained carers (both of which are WHO-recommended drowning prevention interventions).

Furthermore, despite a third of countries reporting ponds and ditches near homes as common drowning locations, only 33% of countries run accessible national programmes to train bystanders in safe rescue and resuscitation or report national-level community resilience programmes such as reducing community exposure to environmental hazards, lessening vulnerability of people and property, implementing wise management of land and the environment, and improving preparedness for adverse events. Notwithstanding their many benefits, only 46% of countries report running national mass media awareness campaigns on drowning risks of any kind.

Drowning data are lacking

Just under two-thirds of countries routinely collect data on drowning deaths through CRVS systems. While a variety of different sectors report collecting drowning data across countries, their level of involvement is highly variable.

Current status of global drowning prevention against actions listed in the UNGA resolution

Across the five key domains around which this report is structured, and which align with the UN resolution on drowning prevention, the greatest areas of activity are within the data and research domain (56%) followed by the community level interventions domain (48%), the policy and legislation domain (42%), the governance and coordination domain (40%) and finally, the awareness raising domain (38%) Fig. 39).

Fig. 39. Current status of global drowning prevention against actions listed in the UNGA resolution

| Domain and value | | Sub-domains and indicator value | | | |
|------------------|--|---|---|---|--|
| | Governance and coordination 40% | National focal point 53% National drowning prevention strategy 26% | National coordination mechanism 40% | | |
| | Policy and legislation 42% | Disaster risk management policy 27% Legislation for swimming pool fencing 14% | Legislation for safety of passenger vessels 78% Alcohol regulations 26% | Legislation manda lifejacket use 65 % | ting |
| | Community level interventions 48 % | Daycare services for pre-school children 28% Swimming and water safety training 22% | Installation of barriers near water 20% First responder training 33% Lifeguard services 38% Search and rescue services 37% | Disaster warning systems 71% Building community disaster resilience 42% | Community flood risk management 73% Weather alerts 81% |
| | Awareness raising 38% | Drowning prevention mass media campaign 46% Awareness campaigns of child drowning prevention 38% | 29% on | | |
| | Data and research 56% | Capture of drowning deaths through civil registration systems 65% Availability of sufficient detailed drowning data 72% | Research on drowning prevention 38% Capture of drowning death through cross-sectoral data collection 50% | S | |

A team of health workers travel by boat to provide outreach service to remote villages in Fiji. © WHO / Yoshi Shimizu

大いかった

NOP

12

÷.

SECTION 8: Potential for progress

Progress is possible and – albeit gradually – it is happening. Reductions in drowning deaths in some highburden countries are visible, and successful experiences can be emulated by countries with similar risk profiles.

The commitments in the UN resolution on drowning prevention offer a way forward for all stakeholders working to prevent drowning. Governments must develop strategies that are rooted in evidence and supported by high-quality data, underpinned by strong laws and resources, and that involve all relevant sectors. Academia and civil society must continue to help generate evidence and hold policy makers to account.

Priority areas for future progress


This first ever Global status report on drowning prevention indicates key priority areas for future progress, accelerating country uptake of the recommendations in the UN and WHA resolutions on drowning, including through the following six priority action areas:

- 1. Strengthening multisectoral action to address the broad range of drowning risks: Many organizations, initiatives and partnerships exist across areas of drowning prevention, including advocacy, data collection, evidence-building and research, and design/implementation at all levels. Within the UN, many agencies have the capability to integrate drowning prevention into their strategies and plans and thereby forge links with multiple health and sustainable development agendas. In 2023, WHO launched the first Global Alliance for Drowning Prevention, uniting UN partners and NGOs working to address drowning at the global level. The Alliance aims to support global collaboration and enhance multisectoral coordination for effective, sustainable and cross-cutting drowning prevention efforts to accelerate of country-level action towards a world free from the burden of drowning.
- 2. Increasing understanding of scale of problem as a public health, development, and equity issue: Drowning exacerbates health and socioeconomic inequities (24). Poorer communities in all countries

generally bear the greatest burden in terms of lives lost and economic pressures and have the least resources to implement recommended drowning prevention interventions, denying those most at risk the resources needed to ensure their safety. Drowning is also a development issue, with some countries losing the equivalent of about 3% of their annual Gross Domestic Product (GDP) to fatal and nonfatal drownings.

 Increasing funds for proven strategies: The return on investment in drowning prevention is known to be high – for example, increasing coverage (globally) to 50% of children aged 1–9 years with two proven strategies alone (swim skills and day care) could save 774 000 lives by 2050, and save US\$ 400bn in lost productivity and the medical and rehabilitation costs associated with drowning victims who survive (24) (see Fig. 40).

Fig. 40. Costs and benefits of investing in drowning prevention



- 4. Expanding the focus to include more at-risk population groups: To date, WHO drowning prevention guidance has largely focused on preventing drowning among the population with highest burden - children aged 1-14 years. Data collection for this report highlights other populations who are at heightened risk, many for whom prevention is not substantially addressed through existing WHO technical resources. This includes older people (particularly those aged 70 years and above); individuals working in fishing, construction, transport and maritime sectors; populations increasingly exposed to the effects of climate change; and individuals who do not have access to safe transport options over water. Further, concerns regarding life-threatening migration over water and rates of suicide and self-harm in many countries have identified adjacent agendas which ultimately contribute to the global drowning burden. The evidence base for developing effective, scalable interventions to address these complex emerging priorities is lean, meaning additional collaboration with partners involved in healthy ageing, occupational safety, migration and mental health is required to drive forward cross-cutting and mutually beneficial solutions.
- 5. Matching research more closely to gaps in **knowledge:** The research community is a critical partner in helping understand the true magnitude and context of drowning and enabling the development of targeted drowning-prevention initiatives. However, only 38% of countries report research organizations and academic institutions as contributing to drowning prevention efforts. Stronger data on lesser understood risk factors for drowning could help strengthen knowledge and action to prevent deaths linked to these factors. Further evidence is needed on the effectiveness of drowning prevention interventions across a variety of settings, ensuring that efforts are reducing drowning deaths and guidance exists to ensure their effective replicability. Further evidence is needed to inform the design and adaptation of drowning-prevention interventions to target vulnerabilities and exposures in a changing climate.
- Increasing public awareness of the problem and solutions: Governments and communities in many high-income countries and some low- and middle-

income countries have made progress on drowning prevention, often by creating public awareness campaigns that are:

- directed at specific risk factors, such as ensuring adult supervision of young children or reducing exposure to water hazards;
- coordinated with practical interventions such as community child care, basic swimming lessons, and low-cost protective items such as well covers and playpens;
- linked to strengthened enforcement of regulations.

World Drowning Prevention Day, held annually on 25 July, is a global advocacy event that serves as an opportunity to highlight the tragic and profound impact of drowning on families and communities, and offer life-saving solutions to prevent it. This is a key annual opportunity for increased focus, performing stocktakes, and setting new commitments or accountability for progress against existing commitments and actions. The day provides an ideal platform to increase awareness of drowning at all levels – from decision-makers to communities – and is supported each year by campaign resources developed and made publicly available by WHO.

Costs of inaction are intolerable

The drowning crisis requires political will commensurate with its scale and urgency. If we do not invest more in drowning prevention, by 2050, over 7.2 million people, mainly children, could die, and almost 19.1 million people could sustain injuries so severe in nonfatal drowning incidents that around 3.4 million will be left with long-term disabilities. And in terms of the economic burden, by 2050 fatal and nonfatal drowning incidents could generate total economic losses of about US\$ 4 trillion.

Increasing global investment in just two measures to prevent drowning among children – day-care for preschool children, and teaching school-age children basic swim skills – could help protect millions of lives in countries with high rates of drowning.

Conclusion

This report confirms that drowning prevention is multidisciplinary, multisectoral, and bigger than any single sector or organization can handle alone. As such, it encourages everyone concerned to collaborate, create new knowledge, reach further into the communities most vulnerable to drowning, form new partnerships, especially with those not yet engaged in drowning prevention, and capitalize on the exciting momentum being generated.

Drowning prevention is an issue of equity, so we must prioritize those most affected, historically marginalized, and excluded; seek out different perspectives and work to create opportunities for new and inclusive forms of leadership.

Everyone should have safe access to water and be able to enjoy water safely. This report, alongside the UN and WHA resolutions, can help lead the way.







SECTION 9: Country and territory profiles

ALBANIA

REPORTED FATALITIES (YEAR)^a:

WHO ESTIMATED DROWNING FATALITIES (YEAR)^b: 26 (2021)

WHO ESTIMATED DEATH RATE PER 100 000 POPULATION (YEAR)^b:

- . .
- Data from Lifesaving Organization lifeguards on the coast
 Data from WHO Global Health Estimates. Numbers of deaths have been rounded according to the following scheme: < 100 rounded to nearest 1; 100–999 rounded to nearest 10; 1000–9999 rounded to nearest 100; and > 10 000 rounded to nearest 1000.

GOVERNANCE AND COORDINATION

| NATIONAL FOCAL POINT FOR DROWNING PREVENTION | X |
|--|---|
| NATIONAL DROWNING PREVENTION STRATEGY | × |
| NATIONAL COORDINATION MECHANISM FOR DROWNING PREVENTION | × |

GOVERNMENT SECTORS CONTRIBUTING TO DROWNING PREVENTION: Health | Police | Military

NON-GOVERNMENT SECTORS CONTRIBUTING TO DROWNING PREVENTION:

Lifesaving organizations | Swimming associations | Blue Flag Albania

| POPULATION ^c | INCOME GROUP |
|--------------------------------|------------------------|
| 2 811 655 | Upper middle income |

GROSS NATIONAL INCOME PER CAPITA 7 570

UN World Population Prospects (2023)

^d World Bank Income Groups

DATA

15 (2023)

0.9 (2021)

DROWNING DEATHS CAPTURED IN VITAL REGISTRY SYSTEM MOST DETAILED NATIONAL DATA SOURCE CAPTURES:

| Age of victim | \checkmark | Sex of victim | \checkmark |
|--------------------|--------------|------------------------------|--------------|
| Type of water body | ✓ | Activity at time of drowning | \checkmark |

INTERVENTIONS

| Daycare services provided for pre-school children | | | | |
|---|--|--|--|--|
| Swimming and water safety included in school curriculum | | | | |
| Barriers installed to limit access to water | | | | |
| Lifeguards present at public swimming venues | | | | |
| Rescue and resuscitation training programmes available | | | | |
| Operational search and rescue service present | | | | |
| Free weather alerts available | | | | |
| Operational disaster warning systems | | | | |
| Community resilience for managing flood risk exists | | | | |
| Community disaster resilience programs exist which specify drowning | | | | |

POLICY AND LEGISLATION Policy for disaster risk management which specifies NATIONAL drowning Legislation for fencing around **private** swimming pools NO NO Legislation for fencing around **public** swimming pools Legislation to ensure safety of domestic passenger NATIONAL water transport Legislation mandating lifejacket use when boating SUB-NATIONAL Regulations preventing alcohol consumption and/or sales NO near public waterbodies

RATE OF DROWNING DEATHS OVER TIME



* Rate = age standardized death rate

Source: Global Health Estimates Data, 2000-2021

AWARENESS RAISING

Drowning prevention mass media campaigns

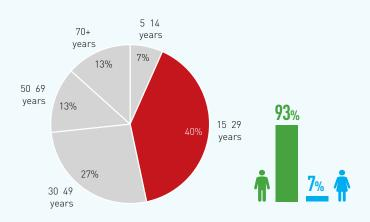
Campaigns on child safety

Campaigns highlighting the dangers of consuming alcohol before or during aquatic activities

National coverage Sub-national with extensive coverage Sub-national levels with limited coverage Not implemented

Don't know / did not provide

SHARE OF DROWNING DEATHS BY AGE GROUP AND SEX



ARGENTINA

REPORTED FATALITIES (YEAR)^a:

458 (2021)

0.7 (2021)

WHO ESTIMATED DROWNING FATALITIES (YEAR)^b: 320 (2021)

WHO ESTIMATED DEATH RATE PER 100 000 POPULATION (YEAR)^b:

- ^a Data from Ministry of Health
- Data from WHO Global Health Estimates. Numbers of deaths have been rounded according to the following scheme: < 100 rounded to nearest 1; 100–999 rounded to nearest 10; 1000–9999 rounded to nearest 100; and > 10 000 rounded to nearest 1000.

GOVERNANCE AND COORDINATION

| NATIONAL FOCAL POINT FOR DROWNING PREVENTION | X |
|--|---|
| NATIONAL DROWNING PREVENTION STRATEGY | X |
| NATIONAL COORDINATION MECHANISM FOR DROWNING PREVENTION | X |

GOVERNMENT SECTORS CONTRIBUTING TO DROWNING PREVENTION: Health | Maritime Safety | Sport and Leisure | Military / Coastguard

NON-GOVERNMENT SECTORS CONTRIBUTING TO DROWNING **PREVENTION:**

Lifesaving organizations | Research organizations

POLICY AND LEGISLATION

| Policy for disaster risk management which specifies drowning | NO |
|---|--------------|
| Legislation for fencing around private swimming pools | NO |
| Legislation for fencing around public swimming pools | SUB-NATIONAL |
| Legislation to ensure safety of domestic passenger water transport | NATIONAL |
| Legislation mandating lifejacket use when boating | NATIONAL |
| Regulations preventing alcohol consumption and/or sales near public waterbodies | SUB-NATIONAL |

POPULATION^c **INCOME GROUP^d** 45 538 401 Upper middle income

GROSS NATIONAL INCOME PER CAPITA 12 520

UN World Population Prospects (2023)

^d World Bank Income Groups

DATA

DROWNING DEATHS CAPTURED IN VITAL REGISTRY SYSTEM MOST DETAILED NATIONAL DATA SOURCE CAPTURES:

| Age of victim | \checkmark | Sex of victim | \checkmark |
|--------------------|--------------|------------------------------|--------------|
| Type of water body | × | Activity at time of drowning | X |

INTERVENTIONS

| Daycare services provided for pre-school children |
|---|
| Swimming and water safety included in school curriculum |
| Barriers installed to limit access to water |
| Lifeguards present at public swimming venues |
| Rescue and resuscitation training programmes available |
| Operational search and rescue service present |
| Free weather alerts available |
| Operational disaster warning systems |
| Community resilience for managing flood risk exists |
| |

Community disaster resilience programs exist which specify drowning

AWARENESS RAISING

Drowning prevention mass media campaigns

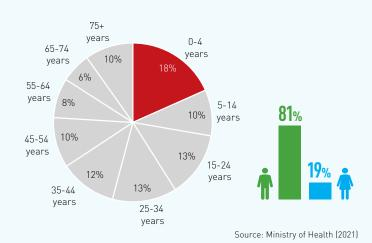
Campaigns on child safety

Campaigns highlighting the dangers of consuming alcohol before or during aquatic activities

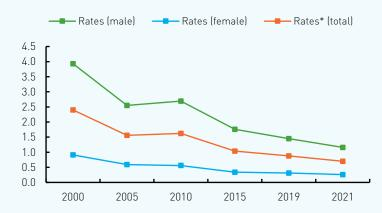
National coverage Sub-national with extensive coverage

- Sub-national levels with limited coverage
- Not implemented
- Don't know / did not provide

SHARE OF DROWNING DEATHS BY AGE GROUP AND SEX



RATE OF DROWNING DEATHS OVER TIME



* Rate = age standardized death rate

Source: Global Health Estimates Data, 2000-2021

ARMENIA

27 (2022) **REPORTED FATALITIES (YEAR)^a:**

WHO ESTIMATED DROWNING FATALITIES (YEAR)*: 31 (2021)

WHO ESTIMATED DEATH RATE PER 100 000 POPULATION (YEAR)^b:

- ^a Data from Statistical Committee of the Republic of Armenia
- Data from WHO Global Health Estimates. Numbers of deaths have been rounded according to the following scheme: < 100 rounded to nearest 1; 100–999 rounded to nearest 10; 1000–9999 rounded to nearest 100; and > 10 000 rounded to nearest 1000.

GOVERNANCE AND COORDINATION

NATIONAL FOCAL POINT FOR DROWNING PREVENTION

NATIONAL DROWNING PREVENTION STRATEGY

NATIONAL COORDINATION MECHANISM FOR **DROWNING PREVENTION**

GOVERNMENT SECTORS CONTRIBUTING TO DROWNING PREVENTION: Police | Fisheries

NON-GOVERNMENT SECTORS CONTRIBUTING TO DROWNING **PREVENTION:**

| POLICY AND LEGISLATION | |
|---|------------|
| Policy for disaster risk management which specifies drowning | DON'T KNOW |
| Legislation for fencing around private swimming pools | DON'T KNOW |
| Legislation for fencing around public swimming pools | DON'T KNOW |
| Legislation to ensure safety of domestic passenger water transport | DON'T KNOW |
| Legislation mandating lifejacket use when boating | NO |
| Regulations preventing alcohol consumption and/or sales near public waterbodies | NO |

POPULATION^c **INCOME GROUP**^d 2 943 393

Upper middle income

GROSS NATIONAL INCOME PER CAPITA 7 3 3 0

UN World Population Prospects (2023)

^d World Bank Income Groups

DATA

1.1 (2021)

DROWNING DEATHS CAPTURED IN VITAL REGISTRY SYSTEM MOST DETAILED NATIONAL DATA SOURCE CAPTURES:

| Age of victim | \checkmark | Sex of victim | \checkmark |
|--------------------|--------------|------------------------------|--------------|
| Type of water body | X | Activity at time of drowning | \checkmark |

INTERVENTIONS

| Daycare services provided for pre-school children |
|---|
| Swimming and water safety included in school curriculum |
| Barriers installed to limit access to water |
| Lifeguards present at public swimming venues |
| Rescue and resuscitation training programmes available |
| Operational search and rescue service present |
| Free weather alerts available |
| Operational disaster warning systems |
| Community resilience for managing flood risk exists |
| |

Community disaster resilience programs exist which specify drowning

AWARENESS RAISING

Drowning prevention mass media campaigns

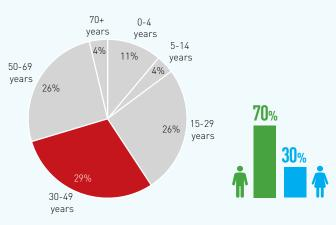
Campaigns on child safety

Campaigns highlighting the dangers of consuming alcohol before or during aquatic activities

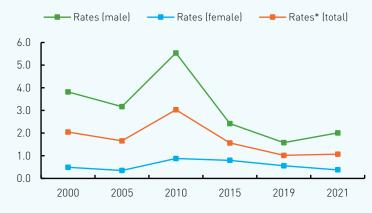
National coverage Sub-national with extensive coverage Sub-national levels with limited coverage Not implemented

Don't know / did not provide

SHARE OF DROWNING DEATHS BY AGE GROUP AND SEX



RATE OF DROWNING DEATHS OVER TIME



* Rate = age standardized death rate

Source: Global Health Estimates Data, 2000-2021

98

AUSTRALIA

REPORTED FATALITIES (YEAR)^a:

WHO ESTIMATED DROWNING FATALITIES (YEAR)^b: 200 (2021)

WHO ESTIMATED DEATH RATE PER 100 000 POPULATION (YEAR)^b:

- ^a Data from Royal Life Saving Society Australia
- ^b Data from WHO Global Health Estimates. Numbers of deaths have been rounded according to the following scheme: < 100 rounded to nearest 1; 100–999 rounded to nearest 10; 1000–9999 rounded to nearest 100; and > 10 000 rounded to nearest 1000.

GOVERNANCE AND COORDINATION

| NATIONAL FOCAL POINT FOR DROWNING PREVENTION | |
|--|--|
| NATIONAL DROWNING PREVENTION STRATEGY | |
| NATIONAL COORDINATION MECHANISM FOR DROWNING PREVENTION | |

GOVERNMENT SECTORS CONTRIBUTING TO DROWNING PREVENTION:

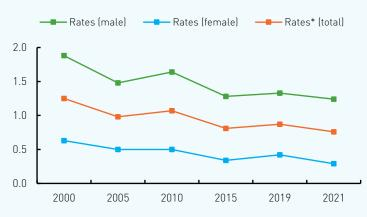
Health | Police | Transport | Maritime Safety | Disaster Risk Reduction | Sport and Leisure | Education | Tourism | Military / Coastguard | Fisheries | Emergency Management

NON-GOVERNMENT SECTORS CONTRIBUTING TO DROWNING PREVENTION:

Lifesaving organizations | Swimming associations | Research organizations | Search and rescue organizations | Fisher associations | KidSafe | FarmSafe | Emergency service providers | Indigenous land and sea managers

POLICY AND LEGISLATION Policy for disaster risk management which specifies NATIONAL drowning SUB-NATIONAL Legislation for fencing around private swimming pools Legislation for fencing around **public** swimming pools NATIONAL Legislation to ensure safety of domestic passenger NATIONAL water transport Legislation mandating lifejacket use when boating SUB-NATIONAL Regulations preventing alcohol consumption and/or sales SUB-NATIONAL near public waterbodies

RATE OF DROWNING DEATHS OVER TIME



* Rate = age standardized death rate

Source: Global Health Estimates Data, 2000-2021

| POPULATION ^c | 1 | INCOME GROUP |
|--------------------------------|---|--------------|
| 26 451 124 | | High income |

GROSS NATIONAL INCOME PER CAPITA 63 140

UN World Population Prospects (2023)

^d World Bank Income Groups

DATA

351 (2023)

0.8 (2021)

DROWNING DEATHS CAPTURED IN VITAL REGISTRY SYSTEM MOST DETAILED NATIONAL DATA SOURCE CAPTURES:

| Age of victim | Sex of victim | \checkmark |
|--------------------|------------------------------|--------------|
| Type of water body | Activity at time of drowning | \checkmark |

INTERVENTIONS

| Daycare services provided for pre-school children | |
|---|--|
| Swimming and water safety included in school curriculum | |
| Barriers installed to limit access to water | |
| Lifeguards present at public swimming venues | |
| Rescue and resuscitation training programmes available | |
| Operational search and rescue service present | |
| Free weather alerts available | |
| Operational disaster warning systems | |
| Community resilience for managing flood risk exists | |
| | |

Community disaster resilience programs exist which specify drowning

AWARENESS RAISING

Drowning prevention mass media campaigns

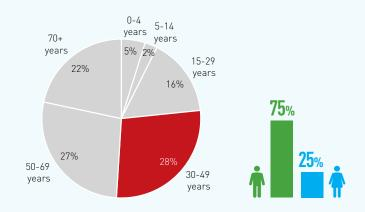
Campaigns on child safety

Campaigns highlighting the dangers of consuming alcohol before or during aquatic activities

National coverage Sub-national with extensive coverage Sub-national levels with limited coverage Not implemented

Not impternented

Don't know / did not provide



AUSTRIA

REPORTED FATALITIES (YEAR)^a:

WHO ESTIMATED DROWNING FATALITIES (YEAR)^b: 39 (2021)

WHO ESTIMATED DEATH RATE PER 100 000 POPULATION (YEAR)^b:

^a Data from Statistics Austria

^b Data from WHO Global Health Estimates. Numbers of deaths have been rounded according to the following scheme: < 100 rounded to nearest 1; 100–999 rounded to nearest 10; 1000–9999 rounded to nearest 100; and > 10 000 rounded to nearest 1000.

GOVERNANCE AND COORDINATION

| NATIONAL FOCAL POINT FOR DROWNING PREVENTION | X |
|--|---|
| NATIONAL DROWNING PREVENTION STRATEGY | × |
| NATIONAL COORDINATION MECHANISM FOR DROWNING PREVENTION | × |

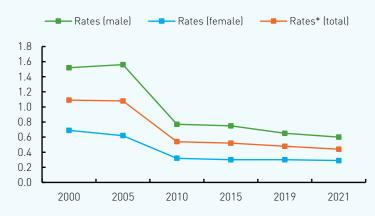
GOVERNMENT SECTORS CONTRIBUTING TO DROWNING PREVENTION: Health | Police | Sport and Leisure | Education

NON-GOVERNMENT SECTORS CONTRIBUTING TO DROWNING PREVENTION:

Lifesaving organizations | Swimming associations | Research organizations | Search and rescue organizations | Fisher associations | Austrian Road Safety Board

| POLICY AND LEGISLATION | |
|---|--------------|
| Policy for disaster risk management which specifies drowning | NO |
| Legislation for fencing around private swimming pools | NO |
| Legislation for fencing around public swimming pools | NO |
| Legislation to ensure safety of domestic passenger water transport | NATIONAL |
| Legislation mandating lifejacket use when boating | SUB-NATIONAL |
| Regulations preventing alcohol consumption and/or sales near public waterbodies | NO |

RATE OF DROWNING DEATHS OVER TIME



* Rate = age standardized death rate

Source: Global Health Estimates Data, 2000-2021

| POPULATION ^c | 1 | INCOME GROUP |
|--------------------------------|---|--------------|
| 9 130 429 | | High income |

GROSS NATIONAL INCOME PER CAPITA 55 070

UN World Population Prospects (2023)

^d World Bank Income Groups

DATA

40 (2022)

0.4 (2021)

DROWNING DEATHS CAPTURED IN VITAL REGISTRY SYSTEM MOST DETAILED NATIONAL DATA SOURCE CAPTURES:

| Age of victim | \checkmark | Sex of victim | \checkmark |
|--------------------|--------------|------------------------------|--------------|
| Type of water body | \checkmark | Activity at time of drowning | \checkmark |

INTERVENTIONS

| Daycare services provided for pre-school children | |
|---|--|
| Swimming and water safety included in school curriculum | |
| Barriers installed to limit access to water | |
| Lifeguards present at public swimming venues | |
| Rescue and resuscitation training programmes available | |
| Operational search and rescue service present | |
| Free weather alerts available | |
| Operational disaster warning systems | |
| Community resilience for managing flood risk exists | |
| Community disaster resilience programs exist which specify drowning | |

AWARENESS RAISING

Drowning prevention mass media campaigns

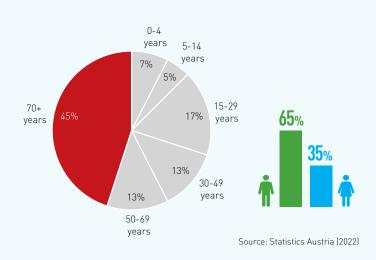
Campaigns on child safety

Campaigns highlighting the dangers of consuming alcohol before or during aquatic activities

National coverage Sub-national with extensive coverage Sub-national levels with limited coverage

Not implemented

Don't know / did not provide



BAHAMAS

REPORTED FATALITIES (YEAR)^a: 9 (2022)

WHO ESTIMATED DROWNING FATALITIES (YEAR)^b: 25 (2021)

WHO ESTIMATED DEATH RATE PER 100 000 POPULATION (YEAR)^b:

^a Data from Royal Bahamas Police Force

^b Data from WHO Global Health Estimates. Numbers of deaths have been rounded according to the following scheme: < 100 rounded to nearest 1; 100–999 rounded to nearest 10; 1000–9999 rounded to nearest 100; and > 10 000 rounded to nearest 1000.

GOVERNANCE AND COORDINATION

| NATIONAL FOCAL POINT FOR DROWNING PREVENTION | X |
|--|---|
| NATIONAL DROWNING PREVENTION STRATEGY | × |
| NATIONAL COORDINATION MECHANISM FOR DROWNING PREVENTION | |

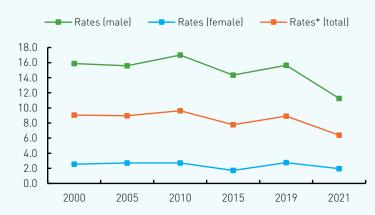
GOVERNMENT SECTORS CONTRIBUTING TO DROWNING PREVENTION: Maritime Safety | Sport and Leisure | Education

NON-GOVERNMENT SECTORS CONTRIBUTING TO DROWNING PREVENTION:

Lifesaving organizations | Swimming associations | Search and rescue organizations | Let's Swim Bahamas Foundation | Ocean Guardians International | Atlantis Paradise Island

| POLICY AND LEGISLATION | |
|---|------------|
| Policy for disaster risk management which specifies drowning | DON'T KNOW |
| Legislation for fencing around private swimming pools | NO |
| Legislation for fencing around public swimming pools | NO |
| Legislation to ensure safety of domestic passenger water transport | NATIONAL |
| Legislation mandating lifejacket use when boating | NO |
| Regulations preventing alcohol consumption and/or sales near public waterbodies | NO |

RATE OF DROWNING DEATHS OVER TIME



* Rate = age standardized death rate

Source: Global Health Estimates Data, 2000-2021

| POPULATION ^c | INCOME GROUP ^d | 1 |
|--------------------------------|---------------------------|---|
| 399 440 | High income | |
| | | |

GROSS NATIONAL INCOME PER CAPITA 31 990

UN World Population Prospects (2023)

^d World Bank Income Groups

DATA

6.4 (2021)

DROWNING DEATHS CAPTURED IN VITAL REGISTRY SYSTEM MOST DETAILED NATIONAL DATA SOURCE CAPTURES:

| Age of victim | \checkmark | Sex of victim | \checkmark |
|--------------------|--------------|------------------------------|--------------|
| Type of water body | ✓ | Activity at time of drowning | \checkmark |

INTERVENTIONS

| Daycare services provided for pre-school children | |
|---|--|
| Swimming and water safety included in school curriculum | |
| Barriers installed to limit access to water | |
| Lifeguards present at public swimming venues | |
| Rescue and resuscitation training programmes available | |
| Operational search and rescue service present | |
| Free weather alerts available | |
| Operational disaster warning systems | |
| Community resilience for managing flood risk exists | |
| Community disaster resilience programs exist which specify drowning | |

AWARENESS RAISING

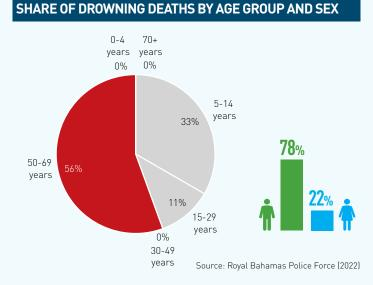
Drowning prevention mass media campaigns

Campaigns on child safety

Campaigns highlighting the dangers of consuming alcohol before or during aquatic activities

National coverage Sub-national with extensive coverage Sub-national levels with limited coverage Not implemented

Don't know / did not provide



BAHRAIN

REPORTED FATALITIES (YEAR)^a: 19 (2020)

WHO ESTIMATED DROWNING FATALITIES (YEAR)^b: 16 (2021)

WHO ESTIMATED DEATH RATE PER 100 000 POPULATION (YEAR)^b:

^a Data from Ministry of Health

^b Data from WHO Global Health Estimates. Numbers of deaths have been rounded according to the following scheme: < 100 rounded to nearest 1; 100–999 rounded to nearest 10; 1000–9999 rounded to nearest 100; and > 10 000 rounded to nearest 1000.

GOVERNANCE AND COORDINATION

| NATIONAL FOCAL POINT FOR DROWNING PREVENTION | |
|--|--|
| NATIONAL DROWNING PREVENTION STRATEGY | |
| NATIONAL COORDINATION MECHANISM FOR DROWNING PREVENTION | |

GOVERNMENT SECTORS CONTRIBUTING TO DROWNING PREVENTION:

Health | Police | Maritime Safety | Tourism | Military/Coastguard | Protection and Safety Department | Ministry of Commerce and Industry | Governorates through committees

NON-GOVERNMENT SECTORS CONTRIBUTING TO DROWNING PREVENTION:

Lifesaving organizations | Swimming associations | Fisher organizations

POPULATION^cINCOME GROUP^d1 569 666High income

GROSS NATIONAL INCOME PER CAPITA 28 280

^c UN World Population Prospects (2023)

^d World Bank Income Groups

DATA

1.0 (2021)

✓ ✓

DROWNING DEATHS CAPTURED IN VITAL REGISTRY SYSTEM MOST DETAILED NATIONAL DATA SOURCE CAPTURES:

| Age of victim | \checkmark | Sex of victim | \checkmark |
|--------------------|--------------|------------------------------|--------------|
| Type of water body | ✓ | Activity at time of drowning | \checkmark |

INTERVENTIONS

| Daycare services provided for pre-school children | |
|---|--|
| Swimming and water safety included in school curriculum | |
| Barriers installed to limit access to water | |
| Lifeguards present at public swimming venues | |
| Rescue and resuscitation training programmes available | |
| Operational search and rescue service present | |
| Free weather alerts available | |
| Operational disaster warning systems | |
| Community resilience for managing flood risk exists | |
| Community disaster resilience programs exist which specify drowning | |

POLICY AND LEGISLATION

| Policy for disaster risk management which specifies drowning | SUB-NATIONAL |
|---|--------------|
| Legislation for fencing around private swimming pools | NO |
| Legislation for fencing around public swimming pools | NO |
| Legislation to ensure safety of domestic passenger water transport | NATIONAL |
| Legislation mandating lifejacket use when boating | NATIONAL |
| Regulations preventing alcohol consumption and/or sales near public waterbodies | SUB-NATIONAL |

RATE OF DROWNING DEATHS OVER TIME



* Rate = age standardized death rate

Source: Global Health Estimates Data, 2000–2021

AWARENESS RAISING

Drowning prevention mass media campaigns

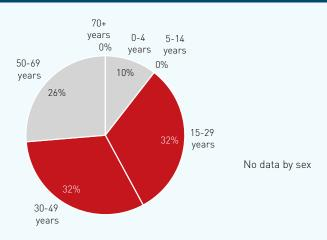
Campaigns on child safety

Campaigns highlighting the dangers of consuming alcohol before or during aquatic activities

National coverage Sub-national with extensive coverage Sub-national levels with limited coverage Not implemented

Not implemented

Don't know / did not provide



BANGLADESH

REPORTED FATALITIES (YEAR)^a:

21 112 (2018)

5.7 (2021)

WHO ESTIMATED DROWNING FATALITIES (YEAR)^b: 9 600 (2021)

WHO ESTIMATED DEATH RATE PER 100 000 POPULATION (YEAR)^b:

- ^a Data from Bangladesh Integrated Household Survey
- ^b Data from WHO Global Health Estimates. Numbers of deaths have been rounded according to the following scheme: < 100 rounded to nearest 1; 100–999 rounded to nearest 10; 1000–9999 rounded to nearest 100; and > 10 000 rounded to nearest 1000.

GOVERNANCE AND COORDINATION

| NATIONAL FOCAL POINT FOR DROWNING PREVENTION | \checkmark |
|--|--------------|
| NATIONAL DROWNING PREVENTION STRATEGY | X |
| NATIONAL COORDINATION MECHANISM FOR DROWNING PREVENTION | X |

GOVERNMENT SECTORS CONTRIBUTING TO DROWNING PREVENTION:

Health | Disaster Risk Reduction | Sport and Leisure | Education | Tourism | Military / Coastguard | Fisheries | Ministry of Women and Child Affairs | Bangladesh Inland Water Transport Authority

NON-GOVERNMENT SECTORS CONTRIBUTING TO DROWNING PREVENTION:

Lifesaving organizations | Swimming associations | Research organizations | Bangladesh Red Crescent Society | BRAC | National Alliance for Drowning Prevention

| POLICY AND LEGISLATION | |
|---|------------|
| Policy for disaster risk management which specifies drowning | DON'T KNOW |
| Legislation for fencing around private swimming pools | NO |
| Legislation for fencing around public swimming pools | NO |
| Legislation to ensure safety of domestic passenger water transport | DON'T KNOW |
| Legislation mandating lifejacket use when boating | NATIONAL |
| Regulations preventing alcohol consumption and/or sales near public waterbodies | NO |

RATE OF DROWNING DEATHS OVER TIME



* Rate = age standardized death rate

Source: Global Health Estimates Data, 2000-2021

 POPULATION^c
 INCOME GROUP^d

 171 466 990
 Lower middle income

 OUPd
 GROSS NATIONAL INCOME PER CAPITA

 dle
 2 860

UN World Population Prospects (2023)

^d World Bank Income Groups

DATA

DROWNING DEATHS CAPTURED IN VITAL REGISTRY SYSTEM MOST DETAILED NATIONAL DATA SOURCE CAPTURES:

| Age of victim | Sex of victim | \checkmark |
|--------------------|------------------------------|--------------|
| Type of water body | Activity at time of drowning | \checkmark |

INTERVENTIONS

| Daycare services provided for pre-school children | |
|---|--|
| Swimming and water safety included in school curriculum | |
| Barriers installed to limit access to water | |
| Lifeguards present at public swimming venues | |
| Rescue and resuscitation training programmes available | |
| Operational search and rescue service present | |
| Free weather alerts available | |
| Operational disaster warning systems | |
| Community resilience for managing flood risk exists | |
| Community disaster resilience programs exist which specify drowning | |

AWARENESS RAISING

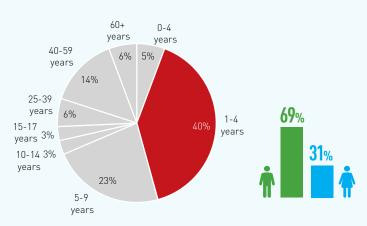
Drowning prevention mass media campaigns

Campaigns on child safety

Campaigns highlighting the dangers of consuming alcohol before or during aquatic activities

National coverage Sub-national with extensive coverage Sub-national levels with limited coverage Not implemented

Don't know / did not provide



BELARUS

REPORTED FATALITIES (YEAR)^a:

395 (2022)

3.8 (2021)

WHO ESTIMATED DROWNING FATALITIES (YEAR)^b: 350 (2021)

WHO ESTIMATED DEATH RATE PER 100 000 POPULATION (YEAR)^b:

- ^a Data from Ministry of Emergency Situations
- ^b Data from WHO Global Health Estimates. Numbers of deaths have been rounded according to the following scheme: < 100 rounded to nearest 1; 100–999 rounded to nearest 10; 1000–9999 rounded to nearest 100; and > 10 000 rounded to nearest 1000.

GOVERNANCE AND COORDINATION

POLICY AND LEGISLATION

| NATIONAL FOCAL POINT FOR DROWNING PREVENTION | \checkmark |
|--|--------------|
| NATIONAL DROWNING PREVENTION STRATEGY | × |
| NATIONAL COORDINATION MECHANISM FOR DROWNING PREVENTION | \checkmark |

GOVERNMENT SECTORS CONTRIBUTING TO DROWNING PREVENTION: Health | Police | Education | Belarusian Republican Water Rescue Society (OSVOD) | Ministry of Emergency Situations

NON-GOVERNMENT SECTORS CONTRIBUTING TO DROWNING PREVENTION:

| POPULATION ^c | INCOME GROUP |
|--------------------------------|------------------------|
| 9 115 680 | Upper middle income |

GROSS NATIONAL INCOME PER CAPITA 7 780

- ^c UN World Population Prospects (2023)
- ^d World Bank Income Groups

DATA

DROWNING DEATHS CAPTURED IN VITAL REGISTRY SYSTEM MOST DETAILED NATIONAL DATA SOURCE CAPTURES:

| Age of victim | \checkmark | Sex of victim | \checkmark |
|--------------------|--------------|------------------------------|--------------|
| Type of water body | ✓ | Activity at time of drowning | \checkmark |

INTERVENTIONS Daycare services provided for pre-school children

| Swimming and water safety included in school curriculum |
|---|
| Barriers installed to limit access to water |
| Lifeguards present at public swimming venues |
| Rescue and resuscitation training programmes available |
| Operational search and rescue service present |
| Free weather alerts available |
| Operational disaster warning systems |
| Community resilience for managing flood risk exists |
| |

Community disaster resilience programs exist which specify drowning

| Policy for disaster risk management which specifies drowning | NATIONAL |
|---|--------------|
| Legislation for fencing around private swimming pools | NO |
| Legislation for fencing around public swimming pools | NO |
| Legislation to ensure safety of domestic passenger water transport | NATIONAL |
| Legislation mandating lifejacket use when boating | NATIONAL |
| Regulations preventing alcohol consumption and/or sales near public waterbodies | SUB-NATIONAL |

AWARENESS RAISING

Drowning prevention mass media campaigns

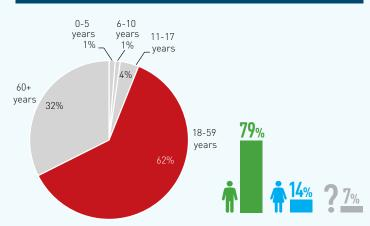
Campaigns on child safety

Campaigns highlighting the dangers of consuming alcohol before or during aquatic activities

National coverage Sub-national with extensive coverage Sub-national levels with limited coverage Not implemented

Don't know / did not provide

SHARE OF DROWNING DEATHS BY AGE GROUP AND SEX



RATE OF DROWNING DEATHS OVER TIME



* Rate = age standardized death rate

Source: Global Health Estimates Data, 2000-2021

BELGIUM

REPORTED FATALITIES (YEAR)^a: 58 (2020)

WHO ESTIMATED DROWNING FATALITIES (YEAR)^b: 70 (2021)

WHO ESTIMATED DEATH RATE PER 100 000 POPULATION (YEAR)^b:

^a Data from Statbel - Statistical Office

^b Data from WHO Global Health Estimates. Numbers of deaths have been rounded according to the following scheme: < 100 rounded to nearest 1; 100–999 rounded to nearest 10; 1000–9999 rounded to nearest 100; and > 10 000 rounded to nearest 1000.

GOVERNANCE AND COORDINATION

| NATIONAL FOCAL POINT FOR DROWNING PREVENTION | × |
|--|---|
| NATIONAL DROWNING PREVENTION STRATEGY | × |
| NATIONAL COORDINATION MECHANISM FOR DROWNING PREVENTION | × |

GOVERNMENT SECTORS CONTRIBUTING TO DROWNING PREVENTION: Environment / Climate | Sport and Leisure | Education | Military / Coastguard

NON-GOVERNMENT SECTORS CONTRIBUTING TO DROWNING PREVENTION:

Lifesaving organizations | Federation Belge Royale de Natation | Federation Francophone Belge de Natation

| POLICY AND LEGISLATION | |
|---|------------|
| Policy for disaster risk management which specifies drowning | DON'T KNOW |
| Legislation for fencing around private swimming pools | NO |
| Legislation for fencing around public swimming pools | NO |
| Legislation to ensure safety of domestic passenger water transport | NATIONAL |
| Legislation mandating lifejacket use when boating | NATIONAL |
| Regulations preventing alcohol consumption and/or sales near public waterbodies | NO |

RATE OF DROWNING DEATHS OVER TIME



POPULATION^cINCOME GROUP^d11 712 893High income

GROSS NATIONAL INCOME PER CAPITA 54 530

UN World Population Prospects (2023)

^d World Bank Income Groups

DATA

0.6 (2021)

DROWNING DEATHS CAPTURED IN VITAL REGISTRY SYSTEM MOST DETAILED NATIONAL DATA SOURCE CAPTURES:

| Age of victim | \checkmark | Sex of victim | \checkmark |
|--------------------|--------------|------------------------------|--------------|
| Type of water body | X | Activity at time of drowning | \checkmark |

INTERVENTIONS Daycare services provided for pre-school children

| Daycare services provided for pre-school children |
|---|
| Swimming and water safety included in school curriculum |
| Barriers installed to limit access to water |
| Lifeguards present at public swimming venues |
| Rescue and resuscitation training programmes available |
| Operational search and rescue service present |
| Free weather alerts available |
| Operational disaster warning systems |
| Community resilience for managing flood risk exists |
| |

Community disaster resilience programs exist which specify drowning

AWARENESS RAISING

Drowning prevention mass media campaigns

Campaigns on child safety

Campaigns highlighting the dangers of consuming alcohol before or during aquatic activities

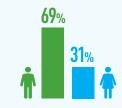
National coverage Sub-national with extensive coverage Sub-national levels with limited coverage

Not implemented

Don't know / did not provide

SHARE OF DROWNING DEATHS BY AGE GROUP AND SEX

No data by age



* Rate = age standardized death rate Source: Global Health Estimates Data, 2000–2021

BELIZE

REPORTED FATALITIES (YEAR)^a:

WHO ESTIMATED DROWNING FATALITIES (YEAR)^b: 16 (2021)

WHO ESTIMATED DEATH RATE PER 100 000 POPULATION (YEAR)^b:

- ^a Data from Ministry of Health and Wellness
- ^b Data from WHO Global Health Estimates. Numbers of deaths have been rounded according to the following scheme: < 100 rounded to nearest 1; 100–999 rounded to nearest 10; 1000–9999 rounded to nearest 100; and > 10 000 rounded to nearest 1000.

GOVERNANCE AND COORDINATION

NATIONAL FOCAL POINT FOR DROWNING PREVENTION

NATIONAL DROWNING PREVENTION STRATEGY

NATIONAL COORDINATION MECHANISM FOR DROWNING PREVENTION

GOVERNMENT SECTORS CONTRIBUTING TO DROWNING PREVENTION:

NON-GOVERNMENT SECTORS CONTRIBUTING TO DROWNING PREVENTION:

Search and rescue organizations | Young Men's / Women's Christian Association | Scout Association of Belize

| POLICY AND LEGISLATION | |
|---|--------------|
| Policy for disaster risk management which specifies drowning | DON'T KNOW |
| Legislation for fencing around private swimming pools | NO |
| Legislation for fencing around public swimming pools | NO |
| Legislation to ensure safety of domestic passenger water transport | NATIONAL |
| Legislation mandating lifejacket use when boating | SUB-NATIONAL |
| Regulations preventing alcohol consumption and/or sales near public waterbodies | NO |

RATE OF DROWNING DEATHS OVER TIME



* Rate = age standardized death rate

Source: Global Health Estimates Data, 2000-2021

POPULATIONINCOME GROUPd411 106Upper middle
income

GROSS NATIONAL INCOME PER CAPITA 7 190

- UN World Population Prospects (2023)
- ^d World Bank Income Groups

DATA

25 (2022)

4.0 (2021)

 \mathbf{N}

DROWNING DEATHS CAPTURED IN VITAL REGISTRY SYSTEM XOST DETAILED NATIONAL DATA SOURCE CAPTURES:

| Age of victim | \checkmark | Sex of victim | \checkmark |
|--------------------|--------------|------------------------------|--------------|
| Type of water body | \checkmark | Activity at time of drowning | \checkmark |

INTERVENTIONS

| Daycare services provided for pre-school children |
|---|
| Swimming and water safety included in school curriculum |
| Barriers installed to limit access to water |
| Lifeguards present at public swimming venues |
| Rescue and resuscitation training programmes available |
| Operational search and rescue service present |
| Free weather alerts available |
| Operational disaster warning systems |
| Community resilience for managing flood risk exists |
| |

Community disaster resilience programs exist which specify drowning

AWARENESS RAISING

Drowning prevention mass media campaigns

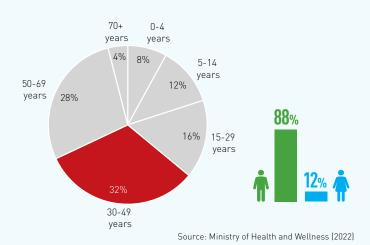
Campaigns on child safety

Campaigns highlighting the dangers of consuming alcohol before or during aquatic activities

National coverage Sub-national with extensive coverage Sub-national levels with limited coverage

Not implemented

Don't know / did not provide



BENIN

REPORTED FATALITIES (YEAR)^a:

79 (2022)

7.7 (2021)

< <

NO

NO

NO

NATIONAL

WHO ESTIMATED DROWNING FATALITIES (YEAR)^b: 1 000 (2021)

WHO ESTIMATED DEATH RATE PER 100 000 POPULATION (YEAR)^b:

- Data from National Group of Firefighters (GNSP)
- Data from WHO Global Health Estimates. Numbers of deaths have been rounded according to the following scheme: < 100 rounded to nearest 1; 100–999 rounded to nearest 10; 1000–9999 rounded to nearest 100; and \geq 10 000 rounded to nearest 1000.

GOVERNANCE AND COORDINATION

| NATIONAL FOCAL POINT FOR DROWNING PREVENTION | Ð |
|--|---|
| NATIONAL DROWNING PREVENTION STRATEGY | Ε |
| NATIONAL COORDINATION MECHANISM FOR DROWNING PREVENTION | |

GOVERNMENT SECTORS CONTRIBUTING TO DROWNING PREVENTION:

Health | Police | Transport | Maritime Safety | Disaster Risk Reduction | Sport and Leisure | Education | Tourism | Fisheries | Groupement National de Sapeurs | Marine Nationale

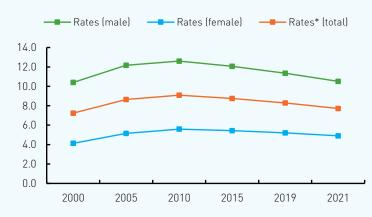
NON-GOVERNMENT SECTORS CONTRIBUTING TO DROWNING **PREVENTION:**

Swimming associations | Fisher associations | ONG Direct Aid

POLICY AND LEGISLATION Policy for disaster risk management which specifies drowning Legislation for fencing around private swimming pools Legislation for fencing around **public** swimming pools Legislation to ensure safety of domestic passenger water transport

NATIONAL Legislation mandating lifejacket use when boating Regulations preventing alcohol consumption and/or sales NO near public waterbodies

RATE OF DROWNING DEATHS OVER TIME



Source: Global Health Estimates Data, 2000-2021

POPULATION^c 14 111 034

INCOME GROUP^d Lower middle income

GROSS NATIONAL INCOME PER CAPITA 1 4 4 0

UN World Population Prospects (2023)

^d World Bank Income Groups

DATA

DROWNING DEATHS CAPTURED IN VITAL REGISTRY SYSTEM MOST DETAILED NATIONAL DATA SOURCE CAPTURES:

| Age of victim | \checkmark | Sex of victim | \checkmark |
|--------------------|--------------|------------------------------|--------------|
| Type of water body | \checkmark | Activity at time of drowning | \checkmark |

INTERVENTIONS

| Daycare services provided for pre-school children | |
|---|--|
| Swimming and water safety included in school curriculum | |
| Barriers installed to limit access to water | |
| Lifeguards present at public swimming venues | |
| Rescue and resuscitation training programmes available | |
| Operational search and rescue service present | |
| Free weather alerts available | |
| Operational disaster warning systems | |
| Community resilience for managing flood risk exists | |
| Community disaster resilience programs exist which specify drowning | |

AWARENESS RAISING

Drowning prevention mass media campaigns

Campaigns on child safety

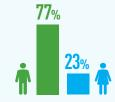
Campaigns highlighting the dangers of consuming alcohol before or during aquatic activities

National coverage Sub-national with extensive coverage Sub-national levels with limited coverage Not implemented

Don't know / did not provide

SHARE OF DROWNING DEATHS BY AGE GROUP AND SEX

No data by age



BERMUDA

REPORTED FATALITIES (YEAR)^a:

4 (2018)

NO GHE (2021)

WHO ESTIMATED DROWNING FATALITIES (YEAR)^b: NO GHE (2021)

WHO ESTIMATED DEATH RATE PER 100 000 POPULATION (YEAR)^b:

^a Data from Ministry of Health

^b Data from WHO Global Health Estimates. Numbers of deaths have been rounded according to the following scheme: < 100 rounded to nearest 1; 100–999 rounded to nearest 10; 1000–9999 rounded to nearest 100; and > 10 000 rounded to nearest 1000.

GOVERNANCE AND COORDINATION

| NATIONAL FOCAL POINT FOR DROWNING PREVENTION | \checkmark |
|--|--------------|
| NATIONAL DROWNING PREVENTION STRATEGY | × |
| NATIONAL COORDINATION MECHANISM FOR DROWNING PREVENTION | × |

GOVERNMENT SECTORS CONTRIBUTING TO DROWNING PREVENTION:

Health | Police | Transport | Maritime Safety | Disaster Risk Reduction | Sport and Leisure | Education | Tourism | Military / Coastguard | Lifeguard Service | Department of Parks

NON-GOVERNMENT SECTORS CONTRIBUTING TO DROWNING PREVENTION:

Lifesaving organizations | Swimming associations

POLICY AND LEGISLATION

| Policy for disaster risk management which specifies drowning | NO |
|---|----------|
| Legislation for fencing around private swimming pools | NO |
| Legislation for fencing around public swimming pools | NO |
| Legislation to ensure safety of domestic passenger water transport | NATIONAL |
| Legislation mandating lifejacket use when boating | NATIONAL |
| Regulations preventing alcohol consumption and/or sales near public waterbodies | NATIONAL |

RATE OF DROWNING DEATHS OVER TIME

Global Health Estimate data not available

| POPULATION ^c | INCOME GROUP |
|--------------------------------|--------------|
| 64 698 | High income |

GROSS NATIONAL INCOME PER CAPITA 13 4640

^c UN World Population Prospects (2023)

^d World Bank Income Groups

DATA

DROWNING DEATHS CAPTURED IN VITAL REGISTRY SYSTEM MOST DETAILED NATIONAL DATA SOURCE CAPTURES:

| Age of victim | \checkmark | Sex of victim | \checkmark |
|--------------------|--------------|------------------------------|--------------|
| Type of water body | \checkmark | Activity at time of drowning | \checkmark |

INTERVENTIONS

| Daycare services provided for pre-school children |
|---|
| Swimming and water safety included in school curriculum |
| Barriers installed to limit access to water |
| Lifeguards present at public swimming venues |
| Rescue and resuscitation training programmes available |
| Operational search and rescue service present |
| Free weather alerts available |
| Operational disaster warning systems |
| Community resilience for managing flood risk exists |
| |

Community disaster resilience programs exist which specify drowning

AWARENESS RAISING

Drowning prevention mass media campaigns

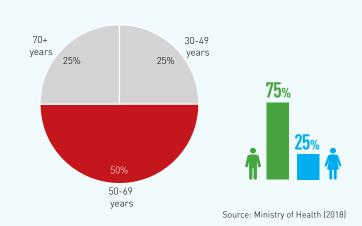
Campaigns on child safety

Campaigns highlighting the dangers of consuming alcohol before or during aquatic activities

National coverage Sub-national with extensive coverage Sub-national levels with limited coverage

Not implemented

Don't know / did not provide



BHUTAN

REPORTED FATALITIES (YEAR)^a:

WHO ESTIMATED DROWNING FATALITIES (YEAR)^b: 23 (2021)

WHO ESTIMATED DEATH RATE PER 100 000 POPULATION (YEAR)^b:

- ^a Data from Ministry of Health
- ^b Data from WHO Global Health Estimates. Numbers of deaths have been rounded according to the following scheme: < 100 rounded to nearest 1; 100–999 rounded to nearest 10; 1000–9999 rounded to nearest 100; and > 10 000 rounded to nearest 1000.

GOVERNANCE AND COORDINATION

POLICY AND LEGISLATION

drowning

water transport

near public waterbodies

Policy for disaster risk management which specifies

Legislation for fencing around private swimming pools

Legislation for fencing around **public** swimming pools

Legislation to ensure safety of domestic passenger

Legislation mandating lifejacket use when boating

Regulations preventing alcohol consumption and/or sales

| NATIONAL FOCAL POINT FOR DROWNING PREVENTION | X |
|--|---|
| NATIONAL DROWNING PREVENTION STRATEGY | × |
| NATIONAL COORDINATION MECHANISM FOR DROWNING PREVENTION | × |

GOVERNMENT SECTORS CONTRIBUTING TO DROWNING PREVENTION: Health | Police | Disaster Risk Reduction | Education

NON-GOVERNMENT SECTORS CONTRIBUTING TO DROWNING PREVENTION:

POPULATIONINC786 385Lowinc

N^c INCOME GROUP^d Lower middle income **GROSS NATIONAL INCOME PER CAPITA** 3 590

UN World Population Prospects (2023)

^d World Bank Income Groups

DATA

68 (2021)

3.0 (2021)

NO

DON'T KNOW

DON'T KNOW

DON'T KNOW

NO

NO

DROWNING DEATHS CAPTURED IN VITAL REGISTRY SYSTEM MOST DETAILED NATIONAL DATA SOURCE CAPTURES:

| Age of victim | \checkmark | Sex of victim | \checkmark |
|--------------------|--------------|------------------------------|--------------|
| Type of water body | X | Activity at time of drowning | X |

INTERVENTIONS

| Daycare services provided for pre-school children |
|---|
| Swimming and water safety included in school curriculum |
| Barriers installed to limit access to water |
| Lifeguards present at public swimming venues |
| Rescue and resuscitation training programmes available |
| Operational search and rescue service present |
| Free weather alerts available |
| Operational disaster warning systems |
| Community resilience for managing flood risk exists |
| |

Community disaster resilience programs exist which specify drowning

AWARENESS RAISING

Drowning prevention mass media campaigns

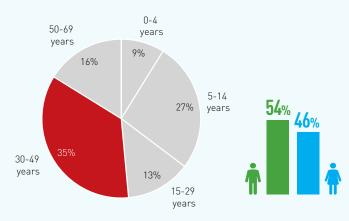
Campaigns on child safety

Campaigns highlighting the dangers of consuming alcohol before or during aquatic activities

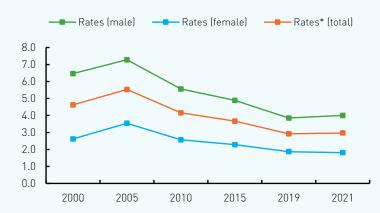
National coverage Sub-national with extensive coverage Sub-national levels with limited coverage Not implemented

Don't know / did not provide

SHARE OF DROWNING DEATHS BY AGE GROUP AND SEX



RATE OF DROWNING DEATHS OVER TIME



* Rate = age standardized death rate

Source: Global Health Estimates Data, 2000-2021

BOLIVIA (PLURINATIONAL STATE OF)

REPORTED FATALITIES (YEAR)^a:

149 (2023)

2.4 (2021)

WHO ESTIMATED DROWNING FATALITIES (YEAR)^b: 290 (2021)

WHO ESTIMATED DEATH RATE PER 100 000 POPULATION (YEAR)^b:

^a Data from Ministry of Health and Sports

^b Data from WHO Global Health Estimates. Numbers of deaths have been rounded according to the following scheme: < 100 rounded to nearest 1; 100–999 rounded to nearest 10; 1000–9999 rounded to nearest 100; and > 10 000 rounded to nearest 1000.

GOVERNANCE AND COORDINATION

| NATIONAL FOCAL POINT FOR DROWNING PREVENTION | X |
|--|---|
| NATIONAL DROWNING PREVENTION STRATEGY | × |
| NATIONAL COORDINATION MECHANISM FOR DROWNING PREVENTION | × |

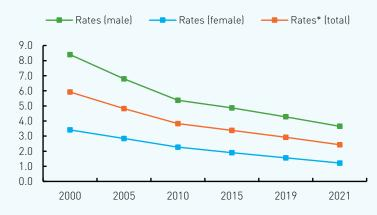
GOVERNMENT SECTORS CONTRIBUTING TO DROWNING PREVENTION: Health | Police | Maritime Safety | Disaster Risk Reduction | Military / Coastguard

NON-GOVERNMENT SECTORS CONTRIBUTING TO DROWNING PREVENTION:

Swimming associations \mid Research organizations \mid Search and rescue organizations

| POLICY AND LEGISLATION | |
|---|----------|
| Policy for disaster risk management which specifies drowning | NATIONAL |
| Legislation for fencing around private swimming pools | NO |
| Legislation for fencing around public swimming pools | NO |
| Legislation to ensure safety of domestic passenger water transport | NATIONAL |
| Legislation mandating lifejacket use when boating | NATIONAL |
| Regulations preventing alcohol consumption and/or sales near public waterbodies | NO |

RATE OF DROWNING DEATHS OVER TIME



* Rate = age standardized death rate

Source: Global Health Estimates Data, 2000-2021

| POPULATION ^c | 1 | INCO |
|--------------------------------|---|------|
| 12 244 159 | | Low |

INCOME GROUP^d GROSS N Lower middle 3 600 income

GROSS NATIONAL INCOME PER CAPITA 3 600

^c UN World Population Prospects (2023)

^d World Bank Income Groups

DATA

DROWNING DEATHS CAPTURED IN VITAL REGISTRY SYSTEM XOST DETAILED NATIONAL DATA SOURCE CAPTURES:

| Age of victim | \checkmark | Sex of victim | \checkmark |
|--------------------|--------------|------------------------------|--------------|
| Type of water body | X | Activity at time of drowning | X |

INTERVENTIONS

| Daycare services provided for pre-school children | |
|---|--|
| Swimming and water safety included in school curriculum | |
| Barriers installed to limit access to water | |
| Lifeguards present at public swimming venues | |
| Rescue and resuscitation training programmes available | |
| Operational search and rescue service present | |
| Free weather alerts available | |
| Operational disaster warning systems | |
| Community resilience for managing flood risk exists | |
| Community disaster resilience programs exist which specify drowning | |

AWARENESS RAISING

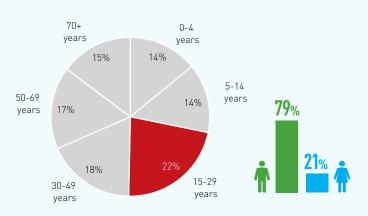
Drowning prevention mass media campaigns

Campaigns on child safety

Campaigns highlighting the dangers of consuming alcohol before or during aquatic activities

National coverage Sub-national with extensive coverage Sub-national levels with limited coverage Not implemented

Don't know / did not provide



BRAZIL

REPORTED FATALITIES (YEAR)^a:

4836 (2021)

2.1 (2021)

WHO ESTIMATED DROWNING FATALITIES (YEAR)^b: 4 300 (2021)

WHO ESTIMATED DEATH RATE PER 100 000 POPULATION (YEAR)^b:

- Data from SIM Mortality Information System
- Data from WHO Global Health Estimates. Numbers of deaths have been rounded according to the following scheme: < 100 rounded to nearest 1; 100–999 rounded to nearest 10; 1000–9999 rounded to nearest 100; and \geq 10 000 rounded to nearest 1000.

GOVERNANCE AND COORDINATION

| NATIONAL FOCAL POINT FOR DROWNING PREVENTION | \checkmark |
|--|--------------|
| NATIONAL DROWNING PREVENTION STRATEGY | \checkmark |
| NATIONAL COORDINATION MECHANISM FOR DROWNING PREVENTION | \checkmark |

GOVERNMENT SECTORS CONTRIBUTING TO DROWNING PREVENTION:

Health | Police | Transport | Maritime Safety | Disaster Risk Reduction | Environment / Climate | Sport and Leisure | Education | Tourism | Military / Coastguard | State District and Municipal Firefighters | Civil Defence | Public Prosecutor | Public Ministry of Labor | State District and Municipal legislative power

NON-GOVERNMENT SECTORS CONTRIBUTING TO DROWNING **PREVENTION:**

Lifesaving organizations | Swimming associations | Research organizations | Search and rescue organizations | Fisher associations | Ligas acadêmicas de emergência e de medicina de áreas remotas | Sociedades médicas como | ABRAMEDE e ABMAR | ONG de Cuidado Infantil | Cruz Vermelha | Associação Nacional das Empresas e Profissionais | Associação da Sociedade Civil

POLICY AND LEGISLATION

| Policy for disaster risk management which specifies drowning | SUB-NATIONAL |
|---|--------------|
| Legislation for fencing around private swimming pools | NO |
| Legislation for fencing around public swimming pools | SUB-NATIONAL |
| Legislation to ensure safety of domestic passenger water transport | NATIONAL |
| Legislation mandating lifejacket use when boating | NATIONAL |
| Regulations preventing alcohol consumption and/or sales near public waterbodies | NO |

RATE OF DROWNING DEATHS OVER TIME



* Rate = age standardized death rate

Source: Global Health Estimates Data, 2000-2021

POPULATION^c **INCOME GROUP**^d 211 140 729

Upper middle income

GROSS NATIONAL INCOME PER CAPITA 9 070

UN World Population Prospects (2023)

^d World Bank Income Groups

DATA

DROWNING DEATHS CAPTURED IN VITAL REGISTRY SYSTEM MOST DETAILED NATIONAL DATA SOURCE CAPTURES:

| Age of victim | | Sex of victim | \checkmark |
|--------------------|---|------------------------------|--------------|
| Type of water body | × | Activity at time of drowning | \checkmark |

INTERVENTIONS

| Daycare services provided for pre-school children | |
|---|--|
| Swimming and water safety included in school curriculum | |
| Barriers installed to limit access to water | |
| Lifeguards present at public swimming venues | |
| Rescue and resuscitation training programmes available | |
| Operational search and rescue service present | |
| Free weather alerts available | |
| Operational disaster warning systems | |
| Community resilience for managing flood risk exists | |
| | |

Community disaster resilience programs exist which specify drowning

AWARENESS RAISING

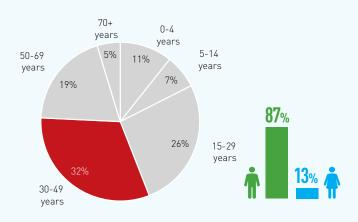
Drowning prevention mass media campaigns

Campaigns on child safety

Campaigns highlighting the dangers of consuming alcohol before or during aquatic activities

National coverage Sub-national with extensive coverage Sub-national levels with limited coverage Not implemented

Don't know / did not provide



BULGARIA

REPORTED FATALITIES (YEAR)^a:

WHO ESTIMATED DROWNING FATALITIES (YEAR)^b: 110 (2021)

WHO ESTIMATED DEATH RATE PER 100 000 POPULATION (YEAR)^b:

^a Data from Ministry of Interior

^b Data from WHO Global Health Estimates. Numbers of deaths have been rounded according to the following scheme: < 100 rounded to nearest 1; 100–999 rounded to nearest 10; 1000–9999 rounded to nearest 100; and > 10 000 rounded to nearest 1000.

GOVERNANCE AND COORDINATION

| NATIONAL FOCAL POINT FOR DROWNING PREVENTION | X |
|--|--------------|
| NATIONAL DROWNING PREVENTION STRATEGY | X |
| NATIONAL COORDINATION MECHANISM FOR DROWNING PREVENTION | \checkmark |

GOVERNMENT SECTORS CONTRIBUTING TO DROWNING PREVENTION: Health | Police | Disaster Risk Reduction | Sport and Leisure | Education

NON-GOVERNMENT SECTORS CONTRIBUTING TO DROWNING PREVENTION:

Lifesaving organizations | Bulgarian Red Cross

| POLICY AND LEGISLATION | |
|---|----------|
| Policy for disaster risk management which specifies drowning | NATIONAL |
| Legislation for fencing around private swimming pools | NO |
| Legislation for fencing around public swimming pools | NATIONAL |
| Legislation to ensure safety of domestic passenger water transport | NATIONAL |
| Legislation mandating lifejacket use when boating | NATIONAL |
| Regulations preventing alcohol consumption and/or sales near public waterbodies | NO |

RATE OF DROWNING DEATHS OVER TIME



* Rate = age standardized death rate

Source: Global Health Estimates Data, 2000–2021

POPULATION^c INCOM 6 795 803 Upper incom

 INCOME GROUP^d
 Upper middle income

GROSS NATIONAL INCOME PER CAPITA 14 460

UN World Population Prospects (2023)

^d World Bank Income Groups

DATA

78 (2022)

1.7 (2021)

DROWNING DEATHS CAPTURED IN VITAL REGISTRY SYSTEM MOST DETAILED NATIONAL DATA SOURCE CAPTURES:

| Age of victim | \checkmark | Sex of victim | \checkmark |
|--------------------|--------------|------------------------------|--------------|
| Type of water body | \checkmark | Activity at time of drowning | \checkmark |

INTERVENTIONS

| Daycare services provided for pre-school children |
|---|
| Swimming and water safety included in school curriculum |
| Barriers installed to limit access to water |
| Lifeguards present at public swimming venues |
| Rescue and resuscitation training programmes available |
| Operational search and rescue service present |
| Free weather alerts available |
| Operational disaster warning systems |
| Community resilience for managing flood risk exists |
| |

Community disaster resilience programs exist which specify drowning

AWARENESS RAISING

Drowning prevention mass media campaigns

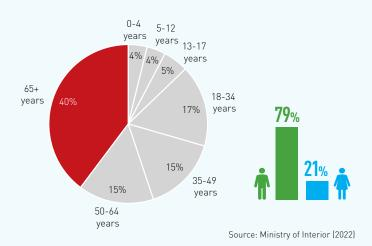
Campaigns on child safety

Campaigns highlighting the dangers of consuming alcohol before or during aquatic activities

National coverage Sub-national with extensive coverage Sub-national levels with limited coverage

Not implemented

Don't know / did not provide



BURKINA FASO

REPORTED FATALITIES (YEAR)^a:

WHO ESTIMATED DROWNING FATALITIES (YEAR)^b: 1 600 (2021)

WHO ESTIMATED DEATH RATE PER 100 000 POPULATION (YEAR)^b:

a No data

^b Data from WHO Global Health Estimates. Numbers of deaths have been rounded according to the following scheme: < 100 rounded to nearest 1; 100–999 rounded to nearest 10; 1000–9999 rounded to nearest 100; and > 10 000 rounded to nearest 1000.

GOVERNANCE AND COORDINATION

| NATIONAL FOCAL POINT FOR DROWNING PREVENTION | \checkmark |
|--|--------------|
| NATIONAL DROWNING PREVENTION STRATEGY | X |
| NATIONAL COORDINATION MECHANISM FOR DROWNING PREVENTION | × |

GOVERNMENT SECTORS CONTRIBUTING TO DROWNING PREVENTION: Transport | Disaster Risk Reduction | Tourism

NON-GOVERNMENT SECTORS CONTRIBUTING TO DROWNING PREVENTION:

Search and rescue organizations | Red Cross Burkina Faso

| POLICY AND LEGISLATION | |
|---|----|
| Policy for disaster risk management which specifies drowning | NO |
| Legislation for fencing around private swimming pools | NO |
| Legislation for fencing around public swimming pools | NO |
| Legislation to ensure safety of domestic passenger water transport | NO |
| Legislation mandating lifejacket use when boating | NO |
| Regulations preventing alcohol consumption and/or sales near public waterbodies | NO |

POPULATIONINCOME GROUP*23 025 776Low income

GROSS NATIONAL INCOME PER CAPITA 850

^c UN World Population Prospects (2023)

^d World Bank Income Groups

DATA

No data

7.4 (2021)

DROWNING DEATHS CAPTURED IN VITAL REGISTRY SYSTEM MOST DETAILED NATIONAL DATA SOURCE CAPTURES:

| Age of victim | \checkmark | Sex of victim | \checkmark |
|--------------------|--------------|------------------------------|--------------|
| Type of water body | ✓ | Activity at time of drowning | \checkmark |

INTERVENTIONS

| Daycare services provided for pre-school children | |
|---|--|
| Swimming and water safety included in school curriculum | |
| Barriers installed to limit access to water | |
| Lifeguards present at public swimming venues | |
| Rescue and resuscitation training programmes available | |
| Operational search and rescue service present | |
| Free weather alerts available | |
| Operational disaster warning systems | |
| Community resilience for managing flood risk exists | |
| Community disaster resilience programs exist which specify drowning | |

AWARENESS RAISING

Drowning prevention mass media campaigns

Campaigns on child safety

Campaigns highlighting the dangers of consuming alcohol before or during aquatic activities

National coverage Sub-national with extensive coverage Sub-national levels with limited coverage Not implemented

Don't know / did not provide

SHARE OF DROWNING DEATHS BY AGE GROUP AND SEX

No data

RATE OF DROWNING DEATHS OVER TIME



* Rate = age standardized death rate

Source: Global Health Estimates Data, 2000–2021

BURUNDI

REPORTED FATALITIES (YEAR)^a:

52 (2022)

7.7 (2021)

X

WHO ESTIMATED DROWNING FATALITIES (YEAR)^b: 1 000 (2021)

WHO ESTIMATED DEATH RATE PER 100 000 POPULATION (YEAR)^b:

- ^a Data from Ministry of Defense / Lake Fleet Unit
- ^b Data from WHO Global Health Estimates. Numbers of deaths have been rounded according to the following scheme: < 100 rounded to nearest 1; 100–999 rounded to nearest 10; 1000–9999 rounded to nearest 100; and > 10 000 rounded to nearest 1000.

GOVERNANCE AND COORDINATION

| NATIONAL FOCAL POINT FOR DROWNING PREVENTION | |
|--|--|
| NATIONAL DROWNING PREVENTION STRATEGY | |
| NATIONAL COORDINATION MECHANISM FOR DROWNING PREVENTION | |

GOVERNMENT SECTORS CONTRIBUTING TO DROWNING PREVENTION:

Health | Police | Transport | Maritime Safety | Disaster Risk Reduction | Environment / Climate | Sport and Leisure | Education | Military / Coastguard | Fisheries

NON-GOVERNMENT SECTORS CONTRIBUTING TO DROWNING PREVENTION:

Lifesaving organizations | Swimming associations | Fisher associations

POLICY AND LEGISLATION Policy for disaster risk management which specifies NO drowning Legislation for fencing around private swimming pools NO Legislation for fencing around **public** swimming pools NO Legislation to ensure safety of domestic passenger NATIONAL water transport NATIONAL Legislation mandating lifejacket use when boating Regulations preventing alcohol consumption and/or sales NO near public waterbodies

RATE OF DROWNING DEATHS OVER TIME



* Rate = age standardized death rate

Source: Global Health Estimates Data, 2000-2021

| POPULATION ^c | 1 | INCOME GROUP |
|--------------------------------|---|--------------|
| 13 689 450 | | Low income |

GROSS NATIONAL INCOME PER CAPITA 230

UN World Population Prospects (2023)

^d World Bank Income Groups

DATA

DROWNING DEATHS CAPTURED IN VITAL REGISTRY SYSTEM MOST DETAILED NATIONAL DATA SOURCE CAPTURES:

| Age of victim | \checkmark | Sex of victim | \checkmark |
|--------------------|--------------|------------------------------|--------------|
| Type of water body | \checkmark | Activity at time of drowning | \checkmark |

INTERVENTIONS

| Daycare services provided for pre-school children |
|---|
| Swimming and water safety included in school curriculum |
| Barriers installed to limit access to water |
| Lifeguards present at public swimming venues |
| Rescue and resuscitation training programmes available |
| Operational search and rescue service present |
| Free weather alerts available |
| Operational disaster warning systems |
| Community resilience for managing flood risk exists |
| |

Community disaster resilience programs exist which specify drowning

AWARENESS RAISING

Drowning prevention mass media campaigns

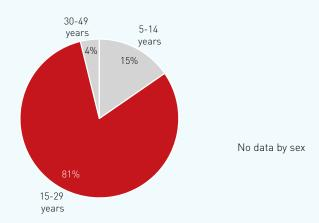
Campaigns on child safety

Campaigns highlighting the dangers of consuming alcohol before or during aquatic activities

National coverage Sub-national with extensive coverage Sub-national levels with limited coverage Not implemented

Don't know / did not provide

SHARE OF DROWNING DEATHS BY AGE GROUP AND SEX



Source: Ministry of Defense / Lake Fleet Unit (2022)

CABO VERDE

28 (2020) **REPORTED FATALITIES (YEAR)^a:**

WHO ESTIMATED DROWNING FATALITIES (YEAR)*: 38 (2021)

WHO ESTIMATED DEATH RATE PER 100 000 POPULATION (YEAR)^b:

^a Data from Ministry of Health

Data from WHO Global Health Estimates. Numbers of deaths have been rounded according to the following scheme: < 100 rounded to nearest 1; 100–999 rounded to nearest 10; 1000–9999 rounded to nearest 100; and > 10 000 rounded to nearest 1000.

GOVERNANCE AND COORDINATION

| NATIONAL FOCAL POINT FOR DROWNING PREVENTION | \checkmark |
|--|--------------|
| NATIONAL DROWNING PREVENTION STRATEGY | \checkmark |
| NATIONAL COORDINATION MECHANISM FOR DROWNING PREVENTION | × |

GOVERNMENT SECTORS CONTRIBUTING TO DROWNING PREVENTION:

Health | Police | Transport | Maritime Safety | Disaster Risk Reduction | Environment / Climate | Sport and Leisure | Education | Tourism | Military / Coastguard | Fisheries | Camara Municipal and Bombeiiros Municipal

NON-GOVERNMENT SECTORS CONTRIBUTING TO DROWNING **PREVENTION:**

Lifesaving organizations | Swimming associations | Search and rescue organizations | Fisher associations

522 331 Lower middle income UN World Population Prospects (2023)

POPULATION^c

^d World Bank Income Groups

INCOME GROUP^d

DATA

7.3 (2021)

DROWNING DEATHS CAPTURED IN VITAL REGISTRY SYSTEM X MOST DETAILED NATIONAL DATA SOURCE CAPTURES:

4 280

| Age of victim | \checkmark | Sex of victim | \checkmark |
|--------------------|--------------|------------------------------|--------------|
| Type of water body | X | Activity at time of drowning | X |

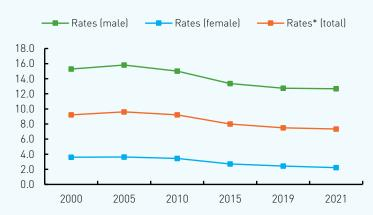
INTERVENTIONS

| Daycare services provided for pre-school children | |
|---|--|
| Swimming and water safety included in school curriculum | |
| Barriers installed to limit access to water | |
| Lifeguards present at public swimming venues | |
| Rescue and resuscitation training programmes available | |
| Operational search and rescue service present | |
| Free weather alerts available | |
| Operational disaster warning systems | |
| Community resilience for managing flood risk exists | |
| Community disaster resilience programs exist which specify drowning | |

POLICY AND LEGISLATION

| Policy for disaster risk management which specifies drowning | DON'T KNOW |
|---|------------|
| Legislation for fencing around private swimming pools | DON'T KNOW |
| Legislation for fencing around public swimming pools | DON'T KNOW |
| Legislation to ensure safety of domestic passenger water transport | NATIONAL |
| Legislation mandating lifejacket use when boating | NATIONAL |
| Regulations preventing alcohol consumption and/or sales near public waterbodies | NATIONAL |

RATE OF DROWNING DEATHS OVER TIME



* Rate = age standardized death rate

Source: Global Health Estimates Data, 2000-2021

AWARENESS RAISING

Drowning prevention mass media campaigns

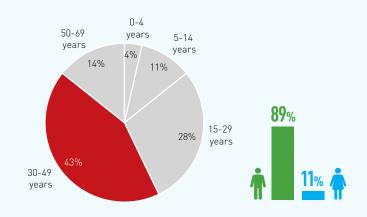
Campaigns on child safety

Campaigns highlighting the dangers of consuming alcohol before or during aquatic activities

National coverage Sub-national with extensive coverage Sub-national levels with limited coverage Not implemented

Don't know / did not provide

SHARE OF DROWNING DEATHS BY AGE GROUP AND SEX



GROSS NATIONAL INCOME PER CAPITA

CAMBODIA

REPORTED FATALITIES (YEAR)^a:

27 (2022)

7.6 (2021)

WHO ESTIMATED DROWNING FATALITIES (YEAR)^b: 1 300 (2021)

WHO ESTIMATED DEATH RATE PER 100 000 POPULATION (YEAR)^b:

- ^a Data from National Committee for Disaster Management
- Data from WHO Global Health Estimates. Numbers of deaths have been rounded according to the following scheme: < 100 rounded to nearest 1; 100–999 rounded to nearest 10; 1000–9999 rounded to nearest 100; and > 10 000 rounded to nearest 1000.

GOVERNANCE AND COORDINATION

| NATIONAL FOCAL POINT FOR DROWNING PREVENTION | X |
|--|---|
| NATIONAL DROWNING PREVENTION STRATEGY | X |
| NATIONAL COORDINATION MECHANISM FOR DROWNING PREVENTION | X |

GOVERNMENT SECTORS CONTRIBUTING TO DROWNING PREVENTION:

Health | Police | Transport | Maritime Safety | Disaster Risk Reduction | Sport and Leisure | Education | Ministry of Water Resources and Meteorology | Sub-National Administration

NON-GOVERNMENT SECTORS CONTRIBUTING TO DROWNING **PREVENTION:**

Cambodia Red Cross | Save Children | Caritas | People in Need | Plan International Cambodia

income ^c UN World Population Prospects (2023)

^d World Bank Income Groups

INCOME GROUP^d

Lower middle

DATA

POPULATION^c

17 423 880

DROWNING DEATHS CAPTURED IN VITAL REGISTRY SYSTEM X MOST DETAILED NATIONAL DATA SOURCE CAPTURES:

1 810

| Age of victim | × | Sex of victim | X |
|--------------------|---|------------------------------|---|
| Type of water body | X | Activity at time of drowning | X |

INTERVENTIONS

| Daycare services provided for pre-school children | |
|---|--|
| Swimming and water safety included in school curriculum | |
| Barriers installed to limit access to water | |
| Lifeguards present at public swimming venues | |
| Rescue and resuscitation training programmes available | |
| Operational search and rescue service present | |
| Free weather alerts available | |
| Operational disaster warning systems | |
| Community resilience for managing flood risk exists | |
| Community disaster resilience programs exist which specify drowning | |

POLICY AND LEGISLATION

| Policy for disaster risk management which specifies drowning | NATIONAL |
|---|--------------|
| Legislation for fencing around private swimming pools | NO |
| Legislation for fencing around public swimming pools | NO |
| Legislation to ensure safety of domestic passenger water transport | NO |
| Legislation mandating lifejacket use when boating | SUB-NATIONAL |
| Regulations preventing alcohol consumption and/or sales near public waterbodies | NO |

RATE OF DROWNING DEATHS OVER TIME



* Rate = age standardized death rate

Source: Global Health Estimates Data, 2000-2021

AWARENESS RAISING

Drowning prevention mass media campaigns

Campaigns on child safety

Campaigns highlighting the dangers of consuming alcohol before or during aquatic activities

National coverage Sub-national with extensive coverage Sub-national levels with limited coverage Not implemented

Don't know / did not provide

SHARE OF DROWNING DEATHS BY AGE GROUP AND SEX

No data

GROSS NATIONAL INCOME PER CAPITA

CANADA

REPORTED FATALITIES (YEAR)^a:

323 (2020)

0.8 (2021)

X

 \checkmark

WHO ESTIMATED DROWNING FATALITIES (YEAR)^b: 300 (2021)

WHO ESTIMATED DEATH RATE PER 100 000 POPULATION (YEAR)^b:

^a Data from Canada Vital Statistics

^b Data from WHO Global Health Estimates. Numbers of deaths have been rounded according to the following scheme: < 100 rounded to nearest 1; 100–999 rounded to nearest 10; 1000–9999 rounded to nearest 100; and > 10 000 rounded to nearest 1000.

GOVERNANCE AND COORDINATION

NATIONAL FOCAL POINT FOR DROWNING PREVENTION NATIONAL DROWNING PREVENTION STRATEGY NATIONAL COORDINATION MECHANISM FOR DROWNING PREVENTION

GOVERNMENT SECTORS CONTRIBUTING TO DROWNING PREVENTION:

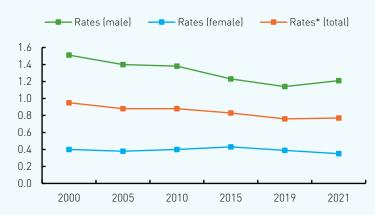
Health | Police | Transport | Maritime Safety | Disaster Risk Reduction | Environment / Climate | Sport and Leisure | Education | Military / Coastguard | Fisheries | National government research systems | Provincial housing | Provincial workplace safety | Public safety

NON-GOVERNMENT SECTORS CONTRIBUTING TO DROWNING PREVENTION:

Lifesaving organizations | Swimming associations | Research organizations | Search and rescue organizations | Fisher associations | Drowning prevention foundations/spokespersons | Private industry

| POLICY AND LEGISLATION | |
|---|--------------|
| Policy for disaster risk management which specifies drowning | NO |
| Legislation for fencing around private swimming pools | NO |
| Legislation for fencing around public swimming pools | NO |
| Legislation to ensure safety of domestic passenger water transport | NATIONAL |
| Legislation mandating lifejacket use when boating | SUB-NATIONAL |
| Regulations preventing alcohol consumption and/or sales near public waterbodies | NO |

RATE OF DROWNING DEATHS OVER TIME



* Rate = age standardized death rate

Source: Global Health Estimates Data, 2000-2021

| POPULATION ^c | 1 | INCOME GROUP |
|--------------------------------|---|--------------|
| 39 299 105 | | High income |

GROSS NATIONAL INCOME PER CAPITA 53 930

UN World Population Prospects (2023)

^d World Bank Income Groups

DATA

DROWNING DEATHS CAPTURED IN VITAL REGISTRY SYSTEM MOST DETAILED NATIONAL DATA SOURCE CAPTURES:

| Age of victim | Sex of victim | \checkmark |
|--------------------|------------------------------|--------------|
| Type of water body | Activity at time of drowning | \checkmark |

INTERVENTIONS

| Daycare services provided for pre-school children | |
|---|--|
| Swimming and water safety included in school curriculum | |
| Barriers installed to limit access to water | |
| Lifeguards present at public swimming venues | |
| Rescue and resuscitation training programmes available | |
| Operational search and rescue service present | |
| Free weather alerts available | |
| Operational disaster warning systems | |
| Community resilience for managing flood risk exists | |
| Community disaster resilience programs exist which specify drowning | |

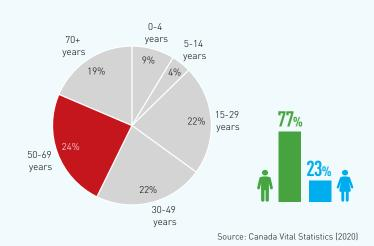
AWARENESS RAISING

Drowning prevention mass media campaigns

Campaigns on child safety

Campaigns highlighting the dangers of consuming alcohol before or during aquatic activities

National coverage
Sub-national with extensive coverage
Sub-national levels with limited coverage
Not implemented
Don't know / did not provide



REPORTED FATALITIES (YEAR)^a:

119 (2022)

7.8 (2021)

X

WHO ESTIMATED DROWNING FATALITIES (YEAR)^b: 1 400 (2021)

WHO ESTIMATED DEATH RATE PER 100 000 POPULATION (YEAR)^b:

^a Data from National Police

^b Data from WHO Global Health Estimates. Numbers of deaths have been rounded according to the following scheme: < 100 rounded to nearest 1; 100–999 rounded to nearest 10; 1000–9999 rounded to nearest 100; and > 10 000 rounded to nearest 1000.

GOVERNANCE AND COORDINATION

NATIONAL FOCAL POINT FOR DROWNING PREVENTION NATIONAL DROWNING PREVENTION STRATEGY NATIONAL COORDINATION MECHANISM FOR DROWNING PREVENTION

GOVERNMENT SECTORS CONTRIBUTING TO DROWNING PREVENTION: Police | Transport | Fisheries | Fire Department

NON-GOVERNMENT SECTORS CONTRIBUTING TO DROWNING PREVENTION:

| POPULATION ^c | INCOME GROUP |
|--------------------------------|--------------|
| 19 319 064 | Low income |

GROSS NATIONAL INCOME PER CAPITA 710

UN World Population Prospects (2023)

^d World Bank Income Groups

DATA

DROWNING DEATHS CAPTURED IN VITAL REGISTRY SYSTEM XOST DETAILED NATIONAL DATA SOURCE CAPTURES:

| Age of victim | \checkmark | Sex of victim | \checkmark |
|--------------------|--------------|------------------------------|--------------|
| Type of water body | × | Activity at time of drowning | X |

INTERVENTIONS

| Daycare services provided for pre-school children |
|---|
| Swimming and water safety included in school curriculum |
| Barriers installed to limit access to water |
| Lifeguards present at public swimming venues |
| Rescue and resuscitation training programmes available |
| Operational search and rescue service present |
| Free weather alerts available |
| Operational disaster warning systems |
| Community resilience for managing flood risk exists |
| |

Community disaster resilience programs exist which specify drowning

POLICY AND LEGISLATION Policy for disaster risk management which specifies NO drowning Legislation for fencing around **private** swimming pools NO NO Legislation for fencing around **public** swimming pools Legislation to ensure safety of domestic passenger NO water transport Legislation mandating lifejacket use when boating NO Regulations preventing alcohol consumption and/or sales NO near public waterbodies

AWARENESS RAISING

Drowning prevention mass media campaigns

Campaigns on child safety

Campaigns highlighting the dangers of consuming alcohol before or during aquatic activities

National coverage
Sub-national with extensive coverage
Sub-national levels with limited coverage
Not implemented

Don't know / did not provide

SHARE OF DROWNING DEATHS BY AGE GROUP AND SEX

No data

RATE OF DROWNING DEATHS OVER TIME



* Rate = age standardized death rate

Source: Global Health Estimates Data, 2000–2021

CHILE

REPORTED FATALITIES (YEAR)^a:

335 (2020)

1.3 (2021)

WHO ESTIMATED DROWNING FATALITIES (YEAR)*: 260 (2021)

WHO ESTIMATED DEATH RATE PER 100 000 POPULATION (YEAR)^b:

^a Data from Ministry of Health

Data from WHO Global Health Estimates. Numbers of deaths have been rounded according to the following scheme: < 100 rounded to nearest 1; 100–999 rounded to nearest 10; 1000–9999 rounded to nearest 100; and > 10 000 rounded to nearest 1000.

GOVERNANCE AND COORDINATION

| NATIONAL FOCAL POINT FOR DROWNING PREVENTION | \checkmark |
|--|--------------|
| NATIONAL DROWNING PREVENTION STRATEGY | X |
| NATIONAL COORDINATION MECHANISM FOR DROWNING PREVENTION | × |

GOVERNMENT SECTORS CONTRIBUTING TO DROWNING PREVENTION:

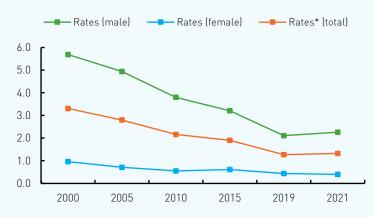
Health | Police | Transport | Maritime Safety | Disaster Risk Reduction | Environment / Climate | Sport and Leisure | Education | Tourism | Military / Coastguard | Fisheries | Association of Municipalities | Ministry of Social Development and Family | Ministry of Public Works | Ministry of Agriculture

NON-GOVERNMENT SECTORS CONTRIBUTING TO DROWNING **PREVENTION:**

Swimming associations | Research organizations | Search and rescue organizations | Fisher associations | Workers' mutual societies | Scientific societies | Aquatic Sports Federation | Chilean firefighters

| POLICY AND LEGISLATION | |
|---|--------------|
| Policy for disaster risk management which specifies drowning | NATIONAL |
| Legislation for fencing around private swimming pools | NO |
| Legislation for fencing around public swimming pools | NATIONAL |
| Legislation to ensure safety of domestic passenger water transport | NATIONAL |
| Legislation mandating lifejacket use when boating | SUB-NATIONAL |
| Regulations preventing alcohol consumption and/or sales near public waterbodies | NATIONAL |

RATE OF DROWNING DEATHS OVER TIME



* Rate = age standardized death rate

Source: Global Health Estimates Data, 2000-2021

| POPULATION ^c | INCOME GROUP |
|--------------------------------|--------------|
| 19 658 835 | High income |

GROSS NATIONAL INCOME PER CAPITA 15 820

UN World Population Prospects (2023)

^d World Bank Income Groups

DATA

DROWNING DEATHS CAPTURED IN VITAL REGISTRY SYSTEM MOST DETAILED NATIONAL DATA SOURCE CAPTURES:

| Age of victim | Sex of victim | \checkmark |
|--------------------|------------------------------|--------------|
| Type of water body | Activity at time of drowning | \checkmark |

INTERVENTIONS

| Daycare services provided for pre-school children | |
|---|--|
| Swimming and water safety included in school curriculum | |
| Barriers installed to limit access to water | |
| Lifeguards present at public swimming venues | |
| Rescue and resuscitation training programmes available | |
| Operational search and rescue service present | |
| Free weather alerts available | |
| Operational disaster warning systems | |
| Community resilience for managing flood risk exists | |
| Community disaster resilience programs exist which specify drowning | |

AWARENESS RAISING

Drowning prevention mass media campaigns

Campaigns on child safety

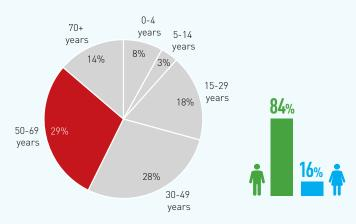
Campaigns highlighting the dangers of consuming alcohol before or during aquatic activities

National coverage Sub-national with extensive coverage Sub-national levels with limited coverage

Not implemented

Don't know / did not provide

SHARE OF DROWNING DEATHS BY AGE GROUP AND SEX



Source: Ministry of Health (2020)

CHINA

REPORTED FATALITIES (YEAR)^a:

45 480 (2021)

WHO ESTIMATED DROWNING FATALITIES (YEAR)*: 57 000 (2021)

WHO ESTIMATED DEATH RATE PER 100 000 POPULATION (YEAR)^b:

- ^a Data from National death registration system
- Data from WHO Global Health Estimates. Numbers of deaths have been rounded according to the following scheme: < 100 rounded to nearest 1; 100–999 rounded to nearest 10; 1000–9999 rounded to nearest 100; and \geq 10 000 rounded to nearest 1000.

GOVERNANCE AND COORDINATION

| NATIONAL FOCAL POINT FOR DROWNING PREVENTION | |
|--|--|
| NATIONAL DROWNING PREVENTION STRATEGY | |
| NATIONAL COORDINATION MECHANISM FOR DROWNING PREVENTION | |

GOVERNMENT SECTORS CONTRIBUTING TO DROWNING PREVENTION:

Health | Police | Transport | Maritime Safety | Disaster Risk Reduction | Environment / Climate | Sport and Leisure | Education | Tourism | Military / Coastguard | Fisheries | Fire and rescue

NON-GOVERNMENT SECTORS CONTRIBUTING TO DROWNING **PREVENTION:**

Lifesaving organizations | Swimming associations | Search and rescue organizations

DROWNING DEATHS CAPTURED IN VITAL REGISTRY SYSTEM 4.0 (2021)

| Age of victim | \checkmark | Sex of victim | \checkmark |
|--------------------|--------------|------------------------------|--------------|
| Type of water body | × | Activity at time of drowning | X |

MOST DETAILED NATIONAL DATA SOURCE CAPTURES:

13 400

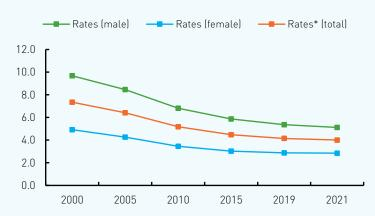
INTERVENTIONS

| Daycare services provided for pre-school children | |
|---|--|
| Swimming and water safety included in school curriculum | |
| Barriers installed to limit access to water | |
| Lifeguards present at public swimming venues | |
| Rescue and resuscitation training programmes available | |
| Operational search and rescue service present | |
| Free weather alerts available | |
| Operational disaster warning systems | |
| Community resilience for managing flood risk exists | |
| Community disaster resilience programs exist which specify drowning | |

POLICY AND LEGISLATION

| Policy for disaster risk management which specifies drowning | NATIONAL |
|---|--------------|
| Legislation for fencing around private swimming pools | NO |
| Legislation for fencing around public swimming pools | NO |
| Legislation to ensure safety of domestic passenger water transport | NATIONAL |
| Legislation mandating lifejacket use when boating | NATIONAL |
| Regulations preventing alcohol consumption and/or sales near public waterbodies | SUB-NATIONAL |

RATE OF DROWNING DEATHS OVER TIME



* Rate = age standardized death rate

Source: Global Health Estimates Data, 2000-2021

AWARENESS RAISING

Drowning prevention mass media campaigns

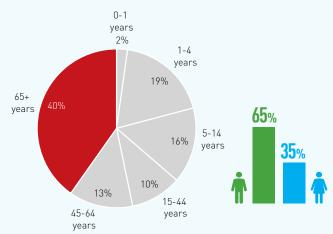
Campaigns on child safety

Campaigns highlighting the dangers of consuming alcohol before or during aquatic activities

National coverage Sub-national with extensive coverage Sub-national levels with limited coverage Not implemented

Don't know / did not provide

SHARE OF DROWNING DEATHS BY AGE GROUP AND SEX



GROSS NATIONAL INCOME PER CAPITA

Source: National death registration system (2021)

POPULATION^c **INCOME GROUP**^d 1 422 584 933

Upper middle income

UN World Population Prospects (2023)

^d World Bank Income Groups

DATA

 \checkmark \checkmark

HONG KONG SAR (CHINA)

REPORTED FATALITIES (YEAR)^a:

58 (2022)

NO GHE (2021)

NO

NO

NO

WHO ESTIMATED DROWNING FATALITIES (YEAR)^b: NO GHE (2021)

WHO ESTIMATED DEATH RATE PER 100 000 POPULATION (YEAR)^b:

^a Data from Department of Health

^b Data from WHO Global Health Estimates. Numbers of deaths have been rounded according to the following scheme: < 100 rounded to nearest 1; 100–999 rounded to nearest 10; 1000–9999 rounded to nearest 100; and > 10 000 rounded to nearest 1000.

GOVERNANCE AND COORDINATION

NATIONAL FOCAL POINT FOR DROWNING PREVENTION X NATIONAL DROWNING PREVENTION STRATEGY X NATIONAL COORDINATION MECHANISM FOR X DROWNING PREVENTION

GOVERNMENT SECTORS CONTRIBUTING TO DROWNING PREVENTION:

Health | Police | Maritime Safety | Disaster Risk Reduction | Environment / Climate | Sport and Leisure | Education | Fire Service Department | Labour Department

NON-GOVERNMENT SECTORS CONTRIBUTING TO DROWNING PREVENTION:

Lifesaving organizations | Swimming associations

POLICY AND LEGISLATION Policy for disaster risk management which specifies drowning Legislation for fencing around private swimming pools Legislation for fencing around public swimming pools

| Legislation to ensure safety of domestic passenger water transport | NATIONAL |
|---|--------------|
| Legislation mandating lifejacket use when boating | NATIONAL |
| Regulations preventing alcohol consumption and/or sales near public waterbodies | SUB-NATIONAL |

RATE OF DROWNING DEATHS OVER TIME

Global Health Estimate data not available

| POPULATION ^c | INCOME GROUP |
|--------------------------------|--------------|
| 7 442 734 | High income |

GROSS NATIONAL INCOME PER CAPITA 55 200

UN World Population Prospects (2023)

^d World Bank Income Groups

DATA

DROWNING DEATHS CAPTURED IN VITAL REGISTRY SYSTEM MOST DETAILED NATIONAL DATA SOURCE CAPTURES:

| Age of victim | \checkmark | Sex of victim | \checkmark |
|--------------------|--------------|------------------------------|--------------|
| Type of water body | \checkmark | Activity at time of drowning | \checkmark |

INTERVENTIONS

| Daycare services provided for pre-school children | |
|---|--|
| Swimming and water safety included in school curriculum | |
| Barriers installed to limit access to water | |
| Lifeguards present at public swimming venues | |
| Rescue and resuscitation training programmes available | |
| Operational search and rescue service present | |
| Free weather alerts available | |
| Operational disaster warning systems | |
| Community resilience for managing flood risk exists | |
| Community disaster resilience programs exist which specify drowning | |

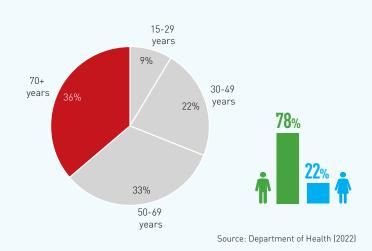
AWARENESS RAISING

Drowning prevention mass media campaigns

Campaigns on child safety

Campaigns highlighting the dangers of consuming alcohol before or during aquatic activities

National coverage
Sub-national with extensive coverage
Sub-national levels with limited coverage
Not implemented
Don't know / did not provide



MACAO SAR (CHINA)

REPORTED FATALITIES (YEAR)^a:

7 (2022)

WHO ESTIMATED DROWNING FATALITIES (YEAR)^b: NO GHE (2021)

WHO ESTIMATED DEATH RATE PER 100 000 POPULATION (YEAR)^b:

^a Data from Statistics of Registration and Injury Prevention Data from WHO Global Health Estimates. Numbers of deaths have been rounded according to the following scheme: < 100 rounded to nearest 1; 100–999 rounded to nearest 10; 1000–9999 rounded to nearest 100; and > 10 000 rounded to nearest 1000. b

GOVERNANCE AND COORDINATION

| NATIONAL FOCAL POINT FOR DROWNING PREVENTION | X |
|--|---|
| NATIONAL DROWNING PREVENTION STRATEGY | × |
| NATIONAL COORDINATION MECHANISM FOR DROWNING PREVENTION | |

GOVERNMENT SECTORS CONTRIBUTING TO DROWNING PREVENTION:

Health | Police | Transport | Maritime Safety | Disaster Risk Reduction | Environment / Climate | Sport and Leisure | Education | Tourism | Military / Coastguard | Fisheries | Municipal Affairs Bureau

NON-GOVERNMENT SECTORS CONTRIBUTING TO DROWNING **PREVENTION:**

Lifesaving organizations | Swimming associations

POLICY AND LEGISLATION

| Policy for disaster risk management which specifies drowning | NO |
|---|--------------|
| Legislation for fencing around private swimming pools | NO |
| Legislation for fencing around public swimming pools | NO |
| Legislation to ensure safety of domestic passenger water transport | SUB-NATIONAL |
| Legislation mandating lifejacket use when boating | SUB-NATIONAL |
| Regulations preventing alcohol consumption and/or sales near public waterbodies | SUB-NATIONAL |

RATE OF DROWNING DEATHS OVER TIME

Global Health Estimate data not available

| POPULATION ^c | 1 | INCOME GROUP |
|--------------------------------|---|--------------|
| 713 912 | | High income |

GROSS NATIONAL INCOME PER CAPITA 43 940

UN World Population Prospects (2023)

DATA

DROWNING DEATHS CAPTURED IN VITAL REGISTRY SYSTEM \checkmark MOST DETAILED NATIONAL DATA SOURCE CAPTURES:

| Age of victim | \checkmark | Sex of victim | \checkmark |
|--------------------|--------------|------------------------------|--------------|
| Type of water body | ✓ | Activity at time of drowning | \checkmark |

INTERVENTIONS

| Daycare services provided for pre-school children |
|---|
| Swimming and water safety included in school curriculum |
| Barriers installed to limit access to water |
| Lifeguards present at public swimming venues |
| Rescue and resuscitation training programmes available |
| Operational search and rescue service present |
| Free weather alerts available |
| Operational disaster warning systems |
| Community resilience for managing flood risk exists |
| |

Community disaster resilience programs exist which specify drowning

AWARENESS RAISING

Drowning prevention mass media campaigns

Campaigns on child safety

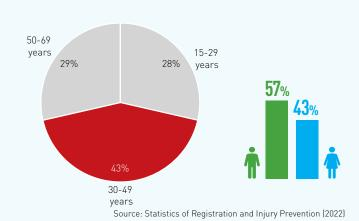
Campaigns highlighting the dangers of consuming alcohol before or during aquatic activities

National coverage Sub-national with extensive coverage Sub-national levels with limited coverage

Not implemented

Don't know / did not provide

SHARE OF DROWNING DEATHS BY AGE GROUP AND SEX



122

NO GHE (2021)

^d World Bank Income Groups

COLOMBIA

REPORTED FATALITIES (YEAR)^a:

850 (2022)

1.3 (2021)

WHO ESTIMATED DROWNING FATALITIES (YEAR)^b: 670 (2021)

WHO ESTIMATED DEATH RATE PER 100 000 POPULATION (YEAR)^b:

Data from Integrated Social Protection Information System а Data from WHO Global Health Estimates. Numbers of deaths have been rounded according to the following scheme: < 100 rounded to nearest 1; 100–999 rounded to nearest 10; 1000–9999 rounded to nearest 100; and > 10 000 rounded to nearest 1000.

GOVERNANCE AND COORDINATION

| NATIONAL FOCAL POINT FOR DROWNING PREVENTION | \checkmark |
|--|--------------|
| NATIONAL DROWNING PREVENTION STRATEGY | X |
| NATIONAL COORDINATION MECHANISM FOR DROWNING PREVENTION | \checkmark |

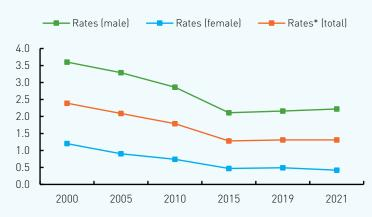
GOVERNMENT SECTORS CONTRIBUTING TO DROWNING PREVENTION: Health | Police | Transport | Maritime Safety | Disaster Risk Reduction | Environment / Climate | Sport and Leisure | Education | Tourism | Military / Coastguard | Fisheries | Colombian Family Welfare Institute | Ministry of Housing | Civil defense | Firefighters

NON-GOVERNMENT SECTORS CONTRIBUTING TO DROWNING **PREVENTION:**

Lifesaving organizations | Swimming associations | Search and rescue organizations | Non-profit organizations

| POLICY AND LEGISLATION | |
|---|--------------|
| Policy for disaster risk management which specifies drowning | DON'T KNOW |
| Legislation for fencing around private swimming pools | NO |
| Legislation for fencing around public swimming pools | NATIONAL |
| Legislation to ensure safety of domestic passenger water transport | NATIONAL |
| Legislation mandating lifejacket use when boating | NATIONAL |
| Regulations preventing alcohol consumption and/or sales near public waterbodies | SUB-NATIONAL |

RATE OF DROWNING DEATHS OVER TIME



* Rate = age standardized death rate

Source: Global Health Estimates Data, 2000-2021

POPULATION^c 52 321 152

INCOME GROUP^d Upper middle income

GROSS NATIONAL INCOME PER CAPITA 6 870

UN World Population Prospects (2023)

^d World Bank Income Groups

DATA

DROWNING DEATHS CAPTURED IN VITAL REGISTRY SYSTEM MOST DETAILED NATIONAL DATA SOURCE CAPTURES:

| Age of victim | | Sex of victim | |
|--------------------|--|------------------------------|--------------|
| Type of water body | | Activity at time of drowning | \checkmark |

INTERVENTIONS

| Daycare services provided for pre-school children | |
|---|--|
| Swimming and water safety included in school curriculum | |
| Barriers installed to limit access to water | |
| Lifeguards present at public swimming venues | |
| Rescue and resuscitation training programmes available | |
| Operational search and rescue service present | |
| Free weather alerts available | |
| Operational disaster warning systems | |
| Community resilience for managing flood risk exists | |
| Community disaster resilience programs exist which specify drowning | |

AWARENESS RAISING

Drowning prevention mass media campaigns

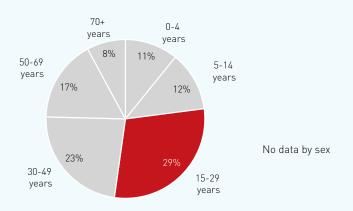
Campaigns on child safety

Campaigns highlighting the dangers of consuming alcohol before or during aquatic activities

National coverage Sub-national with extensive coverage Sub-national levels with limited coverage

Not implemented

Don't know / did not provide



COMOROS

REPORTED FATALITIES (YEAR)^a: 58 (2022)

WHO ESTIMATED DROWNING FATALITIES (YEAR)^b: 35 (2021)

WHO ESTIMATED DEATH RATE PER 100 000 POPULATION (YEAR)^b:

^a Data from Directorate of Fisheries

^b Data from WHO Global Health Estimates. Numbers of deaths have been rounded according to the following scheme: < 100 rounded to nearest 1; 100–999 rounded to nearest 10; 1000–9999 rounded to nearest 100; and > 10 000 rounded to nearest 1000.

GOVERNANCE AND COORDINATION

| NATIONAL FOCAL POINT FOR DROWNING PREVENTION | × |
|--|--------------|
| NATIONAL DROWNING PREVENTION STRATEGY | × |
| NATIONAL COORDINATION MECHANISM FOR DROWNING PREVENTION | \checkmark |

GOVERNMENT SECTORS CONTRIBUTING TO DROWNING PREVENTION:

Transport | Maritime Safety | Military / Coastguard | Fisheries | Direction Générale de Sécurité Civile | Fédération Comorienne de Natation | Fédération Comorienne des sports nautiques

NON-GOVERNMENT SECTORS CONTRIBUTING TO DROWNING PREVENTION:

Lifesaving organizations | Swimming associations | Fisher associations

POLICY AND LEGISLATION

| Policy for disaster risk management which specifies drowning | NO |
|---|----------|
| Legislation for fencing around private swimming pools | NO |
| Legislation for fencing around public swimming pools | NO |
| Legislation to ensure safety of domestic passenger water transport | NATIONAL |
| Legislation mandating lifejacket use when boating | NATIONAL |
| Regulations preventing alcohol consumption and/or sales near public waterbodies | NO |

RATE OF DROWNING DEATHS OVER TIME



* Rate = age standardized death rate

Source: Global Health Estimates Data, 2000–2021

POPULATIONINCOME GROUPd850 387Lower middle
income

GROSS NATIONAL INCOME PER CAPITA 1 600

UN World Population Prospects (2023)

^d World Bank Income Groups

DATA

4.3 (2021)

DROWNING DEATHS CAPTURED IN VITAL REGISTRY SYSTEM MOST DETAILED NATIONAL DATA SOURCE CAPTURES:

| Age of victim | | Sex of victim | |
|--------------------|---|------------------------------|---|
| Type of water body | X | Activity at time of drowning | X |

INTERVENTIONS

| Daycare services provided for pre-school children | |
|---|--|
| Swimming and water safety included in school curriculum | |
| Barriers installed to limit access to water | |
| Lifeguards present at public swimming venues | |
| Rescue and resuscitation training programmes available | |
| Operational search and rescue service present | |
| Free weather alerts available | |
| Operational disaster warning systems | |
| Community resilience for managing flood risk exists | |
| Community disaster resilience programs exist which specify drowning | |

AWARENESS RAISING

Drowning prevention mass media campaigns

Campaigns on child safety

Campaigns highlighting the dangers of consuming alcohol before or during aquatic activities

National coverage
 Sub-national with extensive coverage
 Sub-national levels with limited coverage
 Not implemented

- Don't know / did not provide

SHARE OF DROWNING DEATHS BY AGE GROUP AND SEX

No data

CONGO

REPORTED FATALITIES (YEAR)^a:

WHO ESTIMATED DROWNING FATALITIES (YEAR)*: 220 (2021)

WHO ESTIMATED DEATH RATE PER 100 000 POPULATION (YEAR)^b:

^a No data

b Data from WHO Global Health Estimates. Numbers of deaths have been rounded according to the following scheme: < 100 rounded to nearest 1; 100–999 rounded to nearest 10; 1000–9999 rounded to nearest 100; and > 10 000 rounded to nearest 1000.

GOVERNANCE AND COORDINATION

| NATIONAL FOCAL POINT FOR DROWNING PREVENTION | \checkmark |
|--|--------------|
| NATIONAL DROWNING PREVENTION STRATEGY | X |
| NATIONAL COORDINATION MECHANISM FOR DROWNING PREVENTION | X |

GOVERNMENT SECTORS CONTRIBUTING TO DROWNING PREVENTION: Police | Transport | Disaster Risk Reduction | Environment / Climate | Sport and Leisure | Military / Coastguard

NON-GOVERNMENT SECTORS CONTRIBUTING TO DROWNING **PREVENTION:**

Fisher associations | Croix Rouge

POLICY AND LEGISLATION

| Policy for disaster risk management which specifies drowning | NO |
|---|--------------|
| Legislation for fencing around private swimming pools | NO |
| Legislation for fencing around public swimming pools | NO |
| Legislation to ensure safety of domestic passenger water transport | NATIONAL |
| Legislation mandating lifejacket use when boating | SUB-NATIONAL |
| Regulations preventing alcohol consumption and/or sales near public waterbodies | NO |

RATE OF DROWNING DEATHS OVER TIME



POPULATION^c **INCOME GROUP^d** 6 182 885 Lower middle income

GROSS NATIONAL INCOME PER CAPITA 2 470

UN World Population Prospects (2023)

^d World Bank Income Groups

DATA

No data

3.7 (2021)

DROWNING DEATHS CAPTURED IN VITAL REGISTRY SYSTEM X MOST DETAILED NATIONAL DATA SOURCE CAPTURES:

| Age of victim | \checkmark | Sex of victim | | |
|--------------------|--------------|------------------------------|--------------|--|
| Type of water body | ✓ | Activity at time of drowning | \checkmark | |

INTERVENTIONS Daycare services provided for pre-school children

| Swimming and water safety included in school curriculum | |
|---|---|
| Barriers installed to limit access to water | |
| Lifeguards present at public swimming venues | |
| Rescue and resuscitation training programmes available | |
| Operational search and rescue service present | |
| Free weather alerts available | |
| Operational disaster warning systems | |
| Community resilience for managing flood risk exists | |
| | _ |

Community disaster resilience programs exist which specify drowning

AWARENESS RAISING

Drowning prevention mass media campaigns

Campaigns on child safety

Campaigns highlighting the dangers of consuming alcohol before or during aquatic activities

National coverage Sub-national with extensive coverage Sub-national levels with limited coverage Not implemented

- Don't know / did not provide

SHARE OF DROWNING DEATHS BY AGE GROUP AND SEX

No data

* Rate = age standardized death rate

Source: Global Health Estimates Data, 2000-2021

COOK ISLANDS

REPORTED FATALITIES (YEAR)^a: 3 (2023)

WHO ESTIMATED DROWNING FATALITIES (YEAR)^b: 4 (2021)

WHO ESTIMATED DEATH RATE PER

100 000 POPULATION (YEAR)^b: 28.1 (2021)

^a Data from Cook Islands Police

^b Data from WHO Global Health Estimates. Numbers of deaths have been rounded according to the following scheme: < 100 rounded to nearest 1; 100–999 rounded to nearest 10; 1000–9999 rounded to nearest 100; and > 10 000 rounded to nearest 1000.

GOVERNANCE AND COORDINATION

| NATIONAL FOCAL POINT FOR DROWNING PREVENTION | \checkmark |
|--|--------------|
| NATIONAL DROWNING PREVENTION STRATEGY | × |
| NATIONAL COORDINATION MECHANISM FOR DROWNING PREVENTION | \checkmark |

GOVERNMENT SECTORS CONTRIBUTING TO DROWNING PREVENTION: Health | Police | Transport | Maritime Safety | Education | Tourism | Coroner | Ports Authority

NON-GOVERNMENT SECTORS CONTRIBUTING TO DROWNING PREVENTION:

Lifesaving organizations | Swimming associations | Red Cross | Water Safety and Surf Lifesaving Cook Islands

| POPULATION ^c | INCOME GROUP | 1 | GROSS |
|--------------------------------|--------------|---|--------|
| 14 222 | High income | | 19 614 |

GROSS NATIONAL INCOME PER CAPITA 19 614

^c UN World Population Prospects (2023)

^d World Bank Income Groups

DATA

DROWNING DEATHS CAPTURED IN VITAL REGISTRY SYSTEM MOST DETAILED NATIONAL DATA SOURCE CAPTURES:

| Age of victim | \checkmark | Sex of victim | \checkmark |
|--------------------|--------------|------------------------------|--------------|
| Type of water body | \checkmark | Activity at time of drowning | \checkmark |

INTERVENTIONS Daycare services provided for pre-school children

| Swimming and water safety included in school curriculum |
|---|
| Barriers installed to limit access to water |
| Lifeguards present at public swimming venues |
| Rescue and resuscitation training programmes available |
| Operational search and rescue service present |
| Free weather alerts available |
| Operational disaster warning systems |
| Community resilience for managing flood risk exists |
| |

Community disaster resilience programs exist which specify drowning

POLICY AND LEGISLATION

| Policy for disaster risk management which specifies drowning | NO |
|---|----------|
| Legislation for fencing around private swimming pools | NO |
| Legislation for fencing around public swimming pools | NO |
| Legislation to ensure safety of domestic passenger water transport | NATIONAL |
| Legislation mandating lifejacket use when boating | NATIONAL |
| Regulations preventing alcohol consumption and/or sales near public waterbodies | NO |

RATE OF DROWNING DEATHS OVER TIME

Global Health Estimate data not available

AWARENESS RAISING

Drowning prevention mass media campaigns

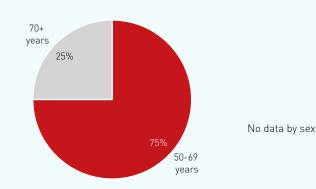
Campaigns on child safety

Campaigns highlighting the dangers of consuming alcohol before or during aquatic activities

National coverage Sub-national with extensive coverage Sub-national levels with limited coverage Not implemented

itorimptemented

Don't know / did not provide



COSTA RICA

REPORTED FATALITIES (YEAR)^a:

WHO ESTIMATED DROWNING FATALITIES (YEAR)^b: 110 (2021)

WHO ESTIMATED DEATH RATE PER 100 000 POPULATION (YEAR)^b:

- ^a Data from National Institute of Statistics and Census
- ^b Data from WHO Global Health Estimates. Numbers of deaths have been rounded according to the following scheme: < 100 rounded to nearest 1; 100–999 rounded to nearest 10; 1000–9999 rounded to nearest 100; and > 10 000 rounded to nearest 1000.

GOVERNANCE AND COORDINATION

| NATIONAL FOCAL POINT FOR DROWNING PREVENTION | \checkmark |
|--|--------------|
| NATIONAL DROWNING PREVENTION STRATEGY | X |
| NATIONAL COORDINATION MECHANISM FOR DROWNING PREVENTION | \checkmark |

GOVERNMENT SECTORS CONTRIBUTING TO DROWNING PREVENTION: Health | Police | Transport | Disaster Risk Reduction | Environment / Climate | Tourism | Military / Coastguard

NON-GOVERNMENT SECTORS CONTRIBUTING TO DROWNING PREVENTION:

Lifesaving organizations \mid Swimming associations \mid Search and rescue organizations

| POPULATION ^c | INCOME GROUP |
|--------------------------------|------------------------|
| 5 105 525 | Upper middle income |

GROSS NATIONAL INCOME PER CAPITA 13 850

UN World Population Prospects (2023)

^d World Bank Income Groups

DATA

115 (2022)

2.2 (2021)

DROWNING DEATHS CAPTURED IN VITAL REGISTRY SYSTEM XOST DETAILED NATIONAL DATA SOURCE CAPTURES:

| Age of victim | \checkmark | Sex of victim | \checkmark |
|--------------------|--------------|------------------------------|--------------|
| Type of water body | ✓ | Activity at time of drowning | \checkmark |

INTERVENTIONS Daycare services provided for pre-school children Swimming and water safety included in school cui

 Swimming and water safety included in school curriculum

 Barriers installed to limit access to water

 Lifeguards present at public swimming venues

 Rescue and resuscitation training programmes available

 Operational search and rescue service present

 Free weather alerts available

 Operational disaster warning systems

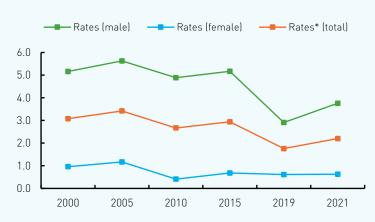
 Community resilience for managing flood risk exists

Community disaster resilience programs exist which specify drowning

POLICY AND LEGISLATION

| Policy for disaster risk management which specifies drowning | NATIONAL |
|---|----------|
| Legislation for fencing around private swimming pools | NO |
| Legislation for fencing around public swimming pools | NO |
| Legislation to ensure safety of domestic passenger water transport | NATIONAL |
| Legislation mandating lifejacket use when boating | NATIONAL |
| Regulations preventing alcohol consumption and/or sales near public waterbodies | NATIONAL |

RATE OF DROWNING DEATHS OVER TIME



* Rate = age standardized death rate

Source: Global Health Estimates Data, 2000-2021

AWARENESS RAISING

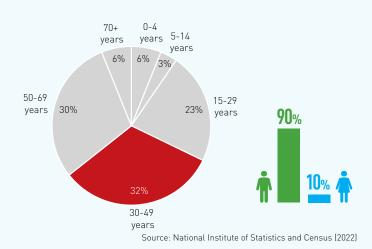
Drowning prevention mass media campaigns

Campaigns on child safety

Campaigns highlighting the dangers of consuming alcohol before or during aquatic activities

National coverage Sub-national with extensive coverage Sub-national levels with limited coverage

- Sub hational levels with timiled t
- Not implemented
- Don't know / did not provide



CÔTE D'IVOIRE

REPORTED FATALITIES (YEAR)^a:

WHO ESTIMATED DROWNING FATALITIES (YEAR)^b: 1 800 (2021)

WHO ESTIMATED DEATH RATE PER 100 000 POPULATION (YEAR)^b:

- ^a Data from Ministry of Health
- ^b Data from WHO Global Health Estimates. Numbers of deaths have been rounded according to the following scheme: < 100 rounded to nearest 1; 100–999 rounded to nearest 10; 1000–9999 rounded to nearest 100; and > 10 000 rounded to nearest 1000.

GOVERNANCE AND COORDINATION

| NATIONAL FOCAL POINT FOR DROWNING PREVENTION | \checkmark |
|--|--------------|
| NATIONAL DROWNING PREVENTION STRATEGY | \checkmark |
| NATIONAL COORDINATION MECHANISM FOR DROWNING PREVENTION | X |

GOVERNMENT SECTORS CONTRIBUTING TO DROWNING PREVENTION: Health | Police | Transport | Maritime Safety | Sport and Leisure | Education | Tourism

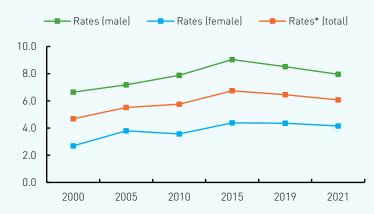
NON-GOVERNMENT SECTORS CONTRIBUTING TO DROWNING PREVENTION:

Lifesaving organizations \mid Swimming associations \mid Search and rescue organizations

| POLICY AND LEGISLATION |
|---|
| Policy for disaster risk management which specifies drowning |
| Legislation for fencing around private swimming pools |

| Legislation for fencing around public swimming pools | NO |
|---|----------|
| Legislation to ensure safety of domestic passenger water transport | NATIONAL |
| Legislation mandating lifejacket use when boating | NATIONAL |
| Regulations preventing alcohol consumption and/or sales near public waterbodies | NATIONAL |

RATE OF DROWNING DEATHS OVER TIME



* Rate = age standardized death rate

Source: Global Health Estimates Data, 2000-2021

POPULATION^c INCO 31 165 654 Low inco

INCOME GROUP^d C Lower middle 2 income

GROSS NATIONAL INCOME PER CAPITA 2 670

UN World Population Prospects (2023)

^d World Bank Income Groups

DATA

109 (2020)

6.1 (2021)

NO

NO

DROWNING DEATHS CAPTURED IN VITAL REGISTRY SYSTEM MOST DETAILED NATIONAL DATA SOURCE CAPTURES:

| Age of victim | \checkmark | Sex of victim | \checkmark |
|--------------------|--------------|------------------------------|--------------|
| Type of water body | \checkmark | Activity at time of drowning | \checkmark |

INTERVENTIONS Daycare services provided for pre-school childrer

| Daycare services provided for pre-school children |
|---|
| Swimming and water safety included in school curriculum |
| Barriers installed to limit access to water |
| Lifeguards present at public swimming venues |
| Rescue and resuscitation training programmes available |
| Operational search and rescue service present |
| Free weather alerts available |
| Operational disaster warning systems |
| Community resilience for managing flood risk exists |
| |

Community disaster resilience programs exist which specify drowning

AWARENESS RAISING

Drowning prevention mass media campaigns

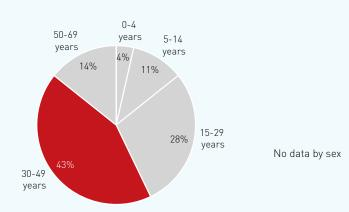
Campaigns on child safety

Campaigns highlighting the dangers of consuming alcohol before or during aquatic activities

National coverage Sub-national with extensive coverage Sub-national levels with limited coverage Not implemented

Not impterited

Don't know / did not provide



CROATIA

REPORTED FATALITIES (YEAR)^a:

WHO ESTIMATED DROWNING FATALITIES (YEAR)^b: 68 (2021)

WHO ESTIMATED DEATH RATE PER 100 000 POPULATION (YEAR)^b:

^a Data from Croatian Institute of Public Health

^b Data from WHO Global Health Estimates. Numbers of deaths have been rounded according to the following scheme: < 100 rounded to nearest 1; 100–999 rounded to nearest 10; 1000–9999 rounded to nearest 100; and > 10 000 rounded to nearest 1000.

GOVERNANCE AND COORDINATION

| NATIONAL FOCAL POINT FOR DROWNING PREVENTION | \checkmark |
|--|--------------|
| NATIONAL DROWNING PREVENTION STRATEGY | × |
| NATIONAL COORDINATION MECHANISM FOR DROWNING PREVENTION | × |

GOVERNMENT SECTORS CONTRIBUTING TO DROWNING PREVENTION: Health | Police | Maritime Safety | Sport and Leisure | Education | Tourism

NON-GOVERNMENT SECTORS CONTRIBUTING TO DROWNING PREVENTION:

Lifesaving organizations \mid Research organizations \mid Search and rescue organizations

| POLICY AND LEGISLATION | |
|---|----------|
| Policy for disaster risk management which specifies drowning | NATIONAL |
| Legislation for fencing around private swimming pools | NO |
| Legislation for fencing around public swimming pools | NO |
| Legislation to ensure safety of domestic passenger water transport | NATIONAL |
| Legislation mandating lifejacket use when boating | NATIONAL |
| Regulations preventing alcohol consumption and/or sales near public waterbodies | NO |

POPULATIONINCOME GROUP*3 896 023High income

GROSS NATIONAL INCOME PER CAPITA 20 670

^c UN World Population Prospects (2023)
 ^d World Bank Income Groups

DATA

65 (2021)

1.7 (2021)

DROWNING DEATHS CAPTURED IN VITAL REGISTRY SYSTEM MOST DETAILED NATIONAL DATA SOURCE CAPTURES:

| Age of victim | | Sex of victim | \checkmark |
|--------------------|---|------------------------------|--------------|
| Type of water body | ✓ | Activity at time of drowning | \checkmark |

INTERVENTIONS Daycare services provided for pre-school children

| Daycare services provided for pre-school children |
|---|
| Swimming and water safety included in school curriculum |
| Barriers installed to limit access to water |
| Lifeguards present at public swimming venues |
| Rescue and resuscitation training programmes available |
| Operational search and rescue service present |
| Free weather alerts available |
| Operational disaster warning systems |
| Community resilience for managing flood risk exists |
| |

Community disaster resilience programs exist which specify drowning

AWARENESS RAISING

Drowning prevention mass media campaigns

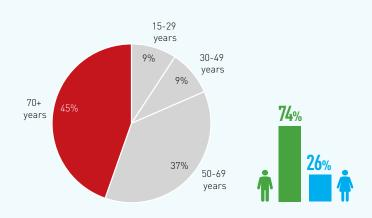
Campaigns on child safety

Campaigns highlighting the dangers of consuming alcohol before or during aquatic activities

National coverage Sub-national with extensive coverage Sub-national levels with limited coverage Not implemented

Don't know / did not provide

SHARE OF DROWNING DEATHS BY AGE GROUP AND SEX



RATE OF DROWNING DEATHS OVER TIME



* Rate = age standardized death rate

Source: Global Health Estimates Data, 2000-2021

PREVENTION:

REPORTED FATALITIES (YEAR)^a:

WHO ESTIMATED DROWNING FATALITIES (YEAR)*: 160 (2021)

WHO ESTIMATED DEATH RATE PER 100 000 POPULATION (YEAR)^b:

^a Data from Ministry of Public Health

Data from WHO Global Health Estimates. Numbers of deaths have been rounded according to the following scheme: < 100 rounded to nearest 1; 100–999 rounded to nearest 10; 1000–9999 rounded to nearest 100; and > 10 000 rounded to nearest 1000.

GOVERNANCE AND COORDINATION

| NATIONAL FOCAL POINT FOR DROWNING PREVENTION | \checkmark |
|--|--------------|
| NATIONAL DROWNING PREVENTION STRATEGY | \checkmark |
| NATIONAL COORDINATION MECHANISM FOR DROWNING PREVENTION | \checkmark |

GOVERNMENT SECTORS CONTRIBUTING TO DROWNING PREVENTION: Health | Police | Transport | Maritime Safety | Disaster Risk Reduction |

Sport and Leisure | Education | Tourism | Military / Coastguard | Fisheries NON-GOVERNMENT SECTORS CONTRIBUTING TO DROWNING

Lifesaving organizations | Search and rescue organizations

| POLICY AND LEGISLATION | |
|---|----------|
| Policy for disaster risk management which specifies drowning | NATIONAL |
| Legislation for fencing around private swimming pools | NO |
| Legislation for fencing around public swimming pools | NO |
| Legislation to ensure safety of domestic passenger water transport | NATIONAL |
| Legislation mandating lifejacket use when boating | NATIONAL |
| Regulations preventing alcohol consumption and/or sales near public waterbodies | NO |

RATE OF DROWNING DEATHS OVER TIME



* Rate = age standardized death rate

Source: Global Health Estimates Data, 2000-2021

POPULATION^c **INCOME GROUP^d** 11 019 931

GROSS NATIONAL INCOME PER CAPITA 8 920

UN World Population Prospects (2023)

^d World Bank Income Groups

DATA

171 (2021)

1.4 (2021)

DROWNING DEATHS CAPTURED IN VITAL REGISTRY SYSTEM MOST DETAILED NATIONAL DATA SOURCE CAPTURES:

| Age of victim | \checkmark | Sex of victim | \checkmark |
|--------------------|--------------|------------------------------|--------------|
| Type of water body | \checkmark | Activity at time of drowning | \checkmark |

INTERVENTIONS نمامما ف

| Daycare services provided for pre-school children |
|---|
| Swimming and water safety included in school curriculum |
| Barriers installed to limit access to water |
| Lifeguards present at public swimming venues |
| Rescue and resuscitation training programmes available |
| Operational search and rescue service present |
| Free weather alerts available |
| Operational disaster warning systems |
| Community resilience for managing flood risk exists |
| |

Community disaster resilience programs exist which specify drowning

AWARENESS RAISING

Drowning prevention mass media campaigns

Campaigns on child safety

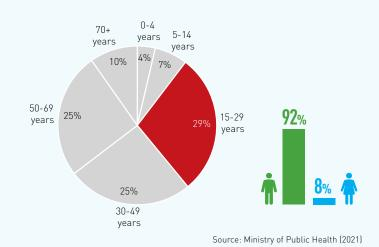
Campaigns highlighting the dangers of consuming alcohol before or during aquatic activities

National coverage Sub-national with extensive coverage Sub-national levels with limited coverage

Not implemented

Don't know / did not provide

SHARE OF DROWNING DEATHS BY AGE GROUP AND SEX



Upper middle income

CYPRUS

REPORTED FATALITIES (YEAR)^a:

WHO ESTIMATED DROWNING FATALITIES (YEAR)^b: 23 (2021)

WHO ESTIMATED DEATH RATE PER 100 000 POPULATION (YEAR)^b:

- ^a Data from National Death Registry
- ^b Data from WHO Global Health Estimates. Numbers of deaths have been rounded according to the following scheme: < 100 rounded to nearest 1; 100–999 rounded to nearest 10; 1000–9999 rounded to nearest 100; and > 10 000 rounded to nearest 1000.

GOVERNANCE AND COORDINATION

| NATIONAL FOCAL POINT FOR DROWNING PREVENTION | × |
|--|--------------|
| NATIONAL DROWNING PREVENTION STRATEGY | \checkmark |
| NATIONAL COORDINATION MECHANISM FOR DROWNING PREVENTION | × |

GOVERNMENT SECTORS CONTRIBUTING TO DROWNING PREVENTION:

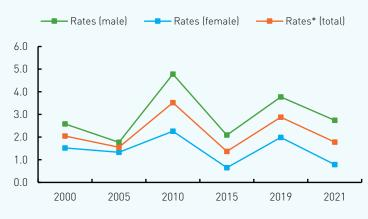
Health | Maritime Safety | Sport and Leisure | Education | Military / Coastguard | Lifesaving organizations under local authorities | Municipal Authorities | District Officers | Local Authorities

NON-GOVERNMENT SECTORS CONTRIBUTING TO DROWNING PREVENTION:

Lifesaving organizations

| POLICY AND LEGISLATION | |
|---|----------|
| Policy for disaster risk management which specifies drowning | NO |
| Legislation for fencing around private swimming pools | NO |
| Legislation for fencing around public swimming pools | NO |
| Legislation to ensure safety of domestic passenger water transport | NATIONAL |
| Legislation mandating lifejacket use when boating | NATIONAL |
| Regulations preventing alcohol consumption and/or sales near public waterbodies | NO |

RATE OF DROWNING DEATHS OVER TIME



* Rate = age standardized death rate

Source: Global Health Estimates Data, 2000-2021

| POPULATION ^c | 1 | INCOME GROUP |
|--------------------------------|---|--------------|
| 1 344 976 | | High income |

GROSS NATIONAL INCOME PER CAPITA 30 990

UN World Population Prospects (2023)

^d World Bank Income Groups

DATA

420 (2022)

1.8 (2021)

DROWNING DEATHS CAPTURED IN VITAL REGISTRY SYSTEM MOST DETAILED NATIONAL DATA SOURCE CAPTURES:

| Age of victim | Sex of victim | \checkmark |
|--------------------|------------------------------|--------------|
| Type of water body | Activity at time of drowning | \checkmark |

INTERVENTIONS

| Daycare services provided for pre-school children |
|---|
| Swimming and water safety included in school curriculum |
| Barriers installed to limit access to water |
| Lifeguards present at public swimming venues |
| Rescue and resuscitation training programmes available |
| Operational search and rescue service present |
| Free weather alerts available |
| Operational disaster warning systems |
| Community resilience for managing flood risk exists |
| |

Community disaster resilience programs exist which specify drowning

AWARENESS RAISING

Drowning prevention mass media campaigns

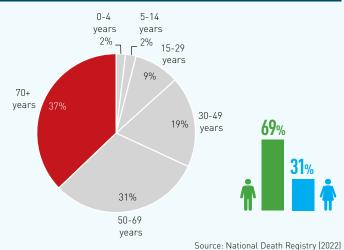
Campaigns on child safety

Campaigns highlighting the dangers of consuming alcohol before or during aquatic activities

National coverage Sub-national with extensive coverage Sub-national levels with limited coverage

Not implemented

Don't know / did not provide



CZECHIA

REPORTED FATALITIES (YEAR)^a:

WHO ESTIMATED DROWNING FATALITIES (YEAR)^b: 150 (2021)

WHO ESTIMATED DEATH RATE PER 100 000 POPULATION (YEAR)^b:

- ^a Data from National Death Registry
- Data from WHO Global Health Estimates. Numbers of deaths have been rounded according to the following scheme: < 100 rounded to nearest 1; 100–999 rounded to nearest 10; 1000–9999 rounded to nearest 100; and > 10 000 rounded to nearest 1000.

GOVERNANCE AND COORDINATION

| NATIONAL FOCAL POINT FOR DROWNING PREVENTION | × |
|--|---|
| NATIONAL DROWNING PREVENTION STRATEGY | × |
| NATIONAL COORDINATION MECHANISM FOR DROWNING PREVENTION | × |

GOVERNMENT SECTORS CONTRIBUTING TO DROWNING PREVENTION: Police | Education

NON-GOVERNMENT SECTORS CONTRIBUTING TO DROWNING **PREVENTION:**

Lifesaving organizations | Swimming associations | Search and rescue organizations

| POLICY AND LEGISLATION | |
|---|----|
| Policy for disaster risk management which specifies drowning | NO |
| Legislation for fencing around private swimming pools | NO |
| Legislation for fencing around public swimming pools | NO |
| Legislation to ensure safety of domestic passenger NATION. | |
| Legislation mandating lifejacket use when boating | NO |
| Regulations preventing alcohol consumption and/or sales near public waterbodies | NO |

POPULATION^c **INCOME GROUP**^d 10 809 716 High income

GROSS NATIONAL INCOME PER CAPITA 27 110

^c UN World Population Prospects (2023)

^d World Bank Income Groups

DATA

182 (2022)

1.4 (2021)

DROWNING DEATHS CAPTURED IN VITAL REGISTRY SYSTEM MOST DETAILED NATIONAL DATA SOURCE CAPTURES:

| Age of victim | \checkmark | Sex of victim | \checkmark |
|--------------------|--------------|------------------------------|--------------|
| Type of water body | ✓ | Activity at time of drowning | \checkmark |

INTERVENTIONS نمامما ف

| Daycare services provided for pre-school children |
|---|
| Swimming and water safety included in school curriculum |
| Barriers installed to limit access to water |
| Lifeguards present at public swimming venues |
| Rescue and resuscitation training programmes available |
| Operational search and rescue service present |
| Free weather alerts available |
| Operational disaster warning systems |
| Community resilience for managing flood risk exists |
| |

Community disaster resilience programs exist which specify drowning

AWARENESS RAISING

Drowning prevention mass media campaigns

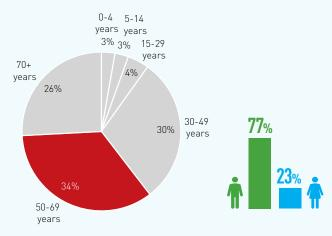
Campaigns on child safety

Campaigns highlighting the dangers of consuming alcohol before or during aquatic activities

National coverage Sub-national with extensive coverage Sub-national levels with limited coverage Not implemented

Don't know / did not provide

SHARE OF DROWNING DEATHS BY AGE GROUP AND SEX



RATE OF DROWNING DEATHS OVER TIME



* Rate = age standardized death rate

Source: Global Health Estimates Data, 2000-2021

DENMARK

REPORTED FATALITIES (YEAR)^a: 86 (2022)

WHO ESTIMATED DROWNING FATALITIES (YEAR)^b: 36 (2021)

WHO ESTIMATED DEATH RATE PER 100 000 POPULATION (YEAR)^b:

- ^a Data from Danish Water Safety Council
- ^b Data from WHO Global Health Estimates. Numbers of deaths have been rounded according to the following scheme: < 100 rounded to nearest 1; 100–999 rounded to nearest 10; 1000–9999 rounded to nearest 100; and > 10 000 rounded to nearest 1000.

GOVERNANCE AND COORDINATION

NATIONAL FOCAL POINT FOR DROWNING PREVENTION

GOVERNMENT SECTORS CONTRIBUTING TO DROWNING PREVENTION: Health | Police | Maritime Safety | Military / Coastguard

NON-GOVERNMENT SECTORS CONTRIBUTING TO DROWNING

PREVENTION:

Water safety organizations

| POLICY AND LEGISLATION | |
|---|----------|
| Policy for disaster risk management which specifies drowning | NO |
| Legislation for fencing around private swimming pools | NO |
| Legislation for fencing around public swimming pools | NO |
| Legislation to ensure safety of domestic passenger water transport | NATIONAL |
| Legislation mandating lifejacket use when boating | NATIONAL |
| Regulations preventing alcohol consumption and/or sales near public waterbodies | NO |

POPULATIONINCOME GROUP*5 948 136High income

GROSS NATIONAL INCOME PER CAPITA 73 360

^c UN World Population Prospects (2023)
 ^d World Bank Income Groups

DATA

0.6 (2021)

DROWNING DEATHS CAPTURED IN VITAL REGISTRY SYSTEM MOST DETAILED NATIONAL DATA SOURCE CAPTURES:

| Age of victim | \checkmark | Sex of victim | \checkmark |
|--------------------|--------------|------------------------------|--------------|
| Type of water body | ✓ | Activity at time of drowning | \checkmark |

INTERVENTIONS

| Daycare services provided for pre-school children | |
|---|--|
| Swimming and water safety included in school curriculum | |
| Barriers installed to limit access to water | |
| Lifeguards present at public swimming venues | |
| Rescue and resuscitation training programmes available | |
| Operational search and rescue service present | |
| Free weather alerts available | |
| Operational disaster warning systems | |
| Community resilience for managing flood risk exists | |
| Community disaster resilience programs exist which specify drowning | |

AWARENESS RAISING

Drowning prevention mass media campaigns

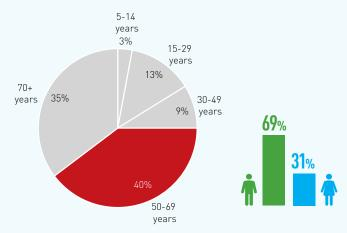
Campaigns on child safety

Campaigns highlighting the dangers of consuming alcohol before or during aquatic activities

National coverage Sub-national with extensive coverage Sub-national levels with limited coverage Not implemented

Don't know / did not provide

SHARE OF DROWNING DEATHS BY AGE GROUP AND SEX



RATE OF DROWNING DEATHS OVER TIME



* Rate = age standardized death rate

Source: Global Health Estimates Data, 2000-2021

Source: Danish Water Safety Council (2022)

DOMINICA

7 (2022 **REPORTED FATALITIES (YEAR)^a:**

WHO ESTIMATED DROWNING FATALITIES (YEAR)*: 7 (2021)

WHO ESTIMATED DEATH RATE PER 100 000 POPULATION (YEAR)^b:

^a Data from Commonwealth of Dominica Police Force

Data from WHO Global Health Estimates. Numbers of deaths have been rounded according to the following scheme: < 100 rounded to nearest 1; 100–999 rounded to nearest 10; 1000–9999 rounded to nearest 100; and \geq 10 000 rounded to nearest 1000.

GOVERNANCE AND COORDINATION

| NATIONAL FOCAL POINT FOR DROWNING PREVENTION | X |
|--|---|
| NATIONAL DROWNING PREVENTION STRATEGY | X |
| NATIONAL COORDINATION MECHANISM FOR DROWNING PREVENTION | X |

GOVERNMENT SECTORS CONTRIBUTING TO DROWNING PREVENTION:

NON-GOVERNMENT SECTORS CONTRIBUTING TO DROWNING **PREVENTION:**

| 2) | UN World Population Prospects (2023) World Bank Income Groups |
|----|--|
| | |

POPULATION^c

66 510

DATA

10.5 (2021)

DROWNING DEATHS CAPTURED IN VITAL REGISTRY SYSTEM MOST DETAILED NATIONAL DATA SOURCE CAPTURES:

INCOME GROUP^d

Upper middle income

| Age of victim | \checkmark | Sex of victim | \checkmark |
|--------------------|--------------|------------------------------|--------------|
| Type of water body | | Activity at time of drowning | \checkmark |

8 920

INTERVENTIONS المما أ

| Daycare services provided for pre-school children |
|---|
| Swimming and water safety included in school curriculum |
| Barriers installed to limit access to water |
| Lifeguards present at public swimming venues |
| Rescue and resuscitation training programmes available |
| Operational search and rescue service present |
| Free weather alerts available |
| Operational disaster warning systems |
| Community resilience for managing flood risk exists |
| |

Community disaster resilience programs exist which specify drowning

POLICY AND LEGISLATION Policy for disaster risk management which specifies NO drowning Legislation for fencing around **private** swimming pools NO NO Legislation for fencing around **public** swimming pools Legislation to ensure safety of domestic passenger NATIONAL water transport Legislation mandating lifejacket use when boating NO Regulations preventing alcohol consumption and/or sales NO near public waterbodies

AWARENESS RAISING

Drowning prevention mass media campaigns

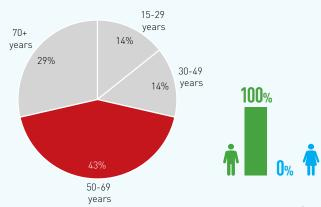
Campaigns on child safety

Campaigns highlighting the dangers of consuming alcohol before or during aquatic activities

National coverage Sub-national with extensive coverage Sub-national levels with limited coverage Not implemented

Don't know / did not provide

SHARE OF DROWNING DEATHS BY AGE GROUP AND SEX



RATE OF DROWNING DEATHS OVER TIME

Global Health Estimate data not available

GROSS NATIONAL INCOME PER CAPITA

Source: Commonwealth of Dominica Police Force (2022)

DOMINICAN REPUBLIC

325 (2022) **REPORTED FATALITIES (YEAR)^a:**

WHO ESTIMATED DROWNING FATALITIES (YEAR)^b: 230 (2021)

WHO ESTIMATED DEATH RATE PER 100 000 POPULATION (YEAR)^b:

^a Data from National Police Statistics and Cartography Office

Data from WHO Global Health Estimates. Numbers of deaths have been rounded according to the following scheme: < 100 rounded to nearest 1; 100–999 rounded to nearest 10; 1000–9999 rounded to nearest 100; and > 10 000 rounded to nearest 1000. b

GOVERNANCE AND COORDINATION

| NATIONAL FOCAL POINT FOR DROWNING PREVENTION | X |
|--|---|
| NATIONAL DROWNING PREVENTION STRATEGY | × |
| NATIONAL COORDINATION MECHANISM FOR DROWNING PREVENTION | × |

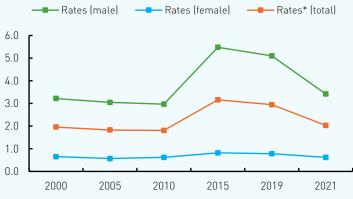
GOVERNMENT SECTORS CONTRIBUTING TO DROWNING PREVENTION: Health | Maritime Safety

NON-GOVERNMENT SECTORS CONTRIBUTING TO DROWNING PREVENTION:

Swimming associations

| POLICY AND LEGISLATION | |
|---|--------------|
| Policy for disaster risk management which specifies drowning | NO |
| Legislation for fencing around private swimming pools | NO |
| Legislation for fencing around public swimming pools | NO |
| Legislation to ensure safety of domestic passenger water transport | NATIONAL |
| Legislation mandating lifejacket use when boating | NO |
| Regulations preventing alcohol consumption and/or sales near public waterbodies | SUB-NATIONAL |

RATE OF DROWNING DEATHS OVER TIME



* Rate = age standardized death rate

Source: Global Health Estimates Data, 2000-2021

POPULATION^c **INCOME GROUP^d** 11 331 265 Upper middle income

GROSS NATIONAL INCOME PER CAPITA 9 700

UN World Population Prospects (2023)

^d World Bank Income Groups

DATA

2.0 (2021)

X DROWNING DEATHS CAPTURED IN VITAL REGISTRY SYSTEM MOST DETAILED NATIONAL DATA SOURCE CAPTURES:

| Age of victim | \checkmark | Sex of victim | \checkmark |
|--------------------|--------------|------------------------------|--------------|
| Type of water body | \checkmark | Activity at time of drowning | \checkmark |

INTERVENTIONS

| Daycare services provided for pre-school children |
|---|
| Swimming and water safety included in school curriculum |
| Barriers installed to limit access to water |
| Lifeguards present at public swimming venues |
| Rescue and resuscitation training programmes available |
| Operational search and rescue service present |
| Free weather alerts available |
| Operational disaster warning systems |
| Community resilience for managing flood risk exists |
| |

Community disaster resilience programs exist which specify drowning

AWARENESS RAISING

Drowning prevention mass media campaigns

Campaigns on child safety

Campaigns highlighting the dangers of consuming alcohol before or during aquatic activities

National coverage Sub-national with extensive coverage Sub-national levels with limited coverage Not implemented

- Don't know / did not provide

No data by age



ECUADOR

REPORTED FATALITIES (YEAR)^a:

216 (2023)

2.7 (2021)

WHO ESTIMATED DROWNING FATALITIES (YEAR)^b: 490 (2021)

WHO ESTIMATED DEATH RATE PER 100 000 POPULATION (YEAR)^b:

- Data from National Institute of Statistics and Censuses Data from WHO Global Health Estimates. Numbers of deaths have been rounded according to the following scheme: < 100 rounded to nearest 1; 100–999 rounded to nearest 10; 1000–9999 rounded to nearest 100; and > 10 000 rounded to nearest 1000.

GOVERNANCE AND COORDINATION

| NATIONAL FOCAL POINT FOR DROWNING PREVENTION | X |
|--|---|
| NATIONAL DROWNING PREVENTION STRATEGY | X |
| NATIONAL COORDINATION MECHANISM FOR DROWNING PREVENTION | X |

GOVERNMENT SECTORS CONTRIBUTING TO DROWNING PREVENTION:

Health | Police | Transport | Maritime Safety | Disaster Risk Reduction | Environment / Climate | Sport and Leisure | Education | Tourism | Military / Coastguard | Fisheries | Firefighters | Risk Management Teams

NON-GOVERNMENT SECTORS CONTRIBUTING TO DROWNING **PREVENTION:**

Lifesaving organizations | Swimming associations | Research organizations | Search and rescue organizations | Fisher associations

| POLICY AND LEGISLATION | |
|--|----------|
| Policy for disaster risk management which specifies drowning | NO |
| Legislation for fencing around private swimming pools | NO |
| Legislation for fencing around public swimming pools | NO |
| Legislation to ensure safety of domestic passenger water transport | NATIONAL |
| Legislation mandating lifejacket use when boating | NATIONAL |
| Regulations preventing alcohol consumption and/or sales | NO |

RATE OF DROWNING DEATHS OVER TIME



* Rate = age standardized death rate

Source: Global Health Estimates Data, 2000-2021

POPULATION^c **INCOME GROUP^d** 17 980 083

Upper middle income

GROSS NATIONAL INCOME PER CAPITA 6 5 1 0

UN World Population Prospects (2023)

^d World Bank Income Groups

DATA

DROWNING DEATHS CAPTURED IN VITAL REGISTRY SYSTEM MOST DETAILED NATIONAL DATA SOURCE CAPTURES:

| Age of victim | \checkmark | Sex of victim | \checkmark |
|--------------------|--------------|------------------------------|--------------|
| Type of water body | × | Activity at time of drowning | \checkmark |

INTERVENTIONS

| Daycare services provided for pre-school children | |
|---|--|
| Swimming and water safety included in school curriculum | |
| Barriers installed to limit access to water | |
| Lifeguards present at public swimming venues | |
| Rescue and resuscitation training programmes available | |
| Operational search and rescue service present | |
| Free weather alerts available | |
| Operational disaster warning systems | |
| Community resilience for managing flood risk exists | |
| Community disaster resilience programs exist which specify drowning | |

AWARENESS RAISING

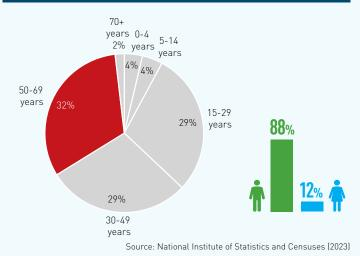
Drowning prevention mass media campaigns

Campaigns on child safety

Campaigns highlighting the dangers of consuming alcohol before or during aquatic activities

National coverage Sub-national with extensive coverage Sub-national levels with limited coverage Not implemented

Don't know / did not provide



EL SALVADOR

REPORTED FATALITIES (YEAR)^a:

WHO ESTIMATED DROWNING FATALITIES (YEAR)*: 670 (2021)

WHO ESTIMATED DEATH RATE PER 100 000 POPULATION (YEAR)^b:

Data from Institute of Legal Medicine

Data from WHO Global Health Estimates. Numbers of deaths have been rounded according to the following scheme: < 100 rounded to nearest 1; 100–999 rounded to nearest 10; 1000–9999 rounded to nearest 100; and > 10 000 rounded to nearest 1000.

GOVERNANCE AND COORDINATION

NATIONAL FOCAL POINT FOR DROWNING PREVENTION

NATIONAL DROWNING PREVENTION STRATEGY

NATIONAL COORDINATION MECHANISM FOR **DROWNING PREVENTION**

GOVERNMENT SECTORS CONTRIBUTING TO DROWNING PREVENTION: Health | Police | Maritime Safety | Disaster Risk Reduction | Sport and Leisure | Education | Tourism | Military / Coastguard | General Directorate of Development of Fisheries and Aquaculture

NON-GOVERNMENT SECTORS CONTRIBUTING TO DROWNING **PREVENTION:**

Lifesaving organizations | Swimming associations | Search and rescue organizations | Fisher associations

6 309 624 income UN World Population Prospects (2023) 144 (2022)

POPULATION^c

^d World Bank Income Groups

INCOME GROUP^d

Upper middle

DATA

8.3 (2021)

 \checkmark

X

DROWNING DEATHS CAPTURED IN VITAL REGISTRY SYSTEM MOST DETAILED NATIONAL DATA SOURCE CAPTURES:

| Age of victim | \checkmark | Sex of victim | \checkmark |
|--------------------|--------------|------------------------------|--------------|
| Type of water body | | Activity at time of drowning | \checkmark |

4 920

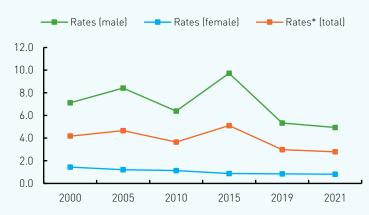
INTERVENTIONS

| Daycare services provided for pre-school children | |
|---|--|
| Swimming and water safety included in school curriculum | |
| Barriers installed to limit access to water | |
| Lifeguards present at public swimming venues | |
| Rescue and resuscitation training programmes available | |
| Operational search and rescue service present | |
| Free weather alerts available | |
| Operational disaster warning systems | |
| Community resilience for managing flood risk exists | |
| Community disaster resilience programs exist which specify drowning | |

POLICY AND LEGISLATION

| Policy for disaster risk management which specifies drowning | NO |
|---|----------|
| Legislation for fencing around private swimming pools | NO |
| Legislation for fencing around public swimming pools | NATIONAL |
| Legislation to ensure safety of domestic passenger water transport | NATIONAL |
| Legislation mandating lifejacket use when boating | NATIONAL |
| Regulations preventing alcohol consumption and/or sales near public waterbodies | NATIONAL |

RATE OF DROWNING DEATHS OVER TIME



* Rate = age standardized death rate

Source: Global Health Estimates Data, 2000-2021

AWARENESS RAISING

Drowning prevention mass media campaigns

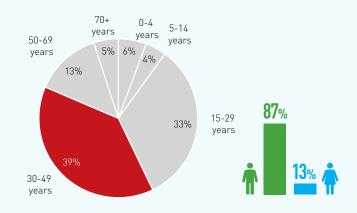
Campaigns on child safety

Campaigns highlighting the dangers of consuming alcohol before or during aquatic activities

National coverage Sub-national with extensive coverage Sub-national levels with limited coverage Not implemented

Don't know / did not provide

SHARE OF DROWNING DEATHS BY AGE GROUP AND SEX



GROSS NATIONAL INCOME PER CAPITA

ESTONIA

173 (2020-2023) **REPORTED FATALITIES (YEAR)^a:**

WHO ESTIMATED DROWNING FATALITIES (YEAR)*: 51 (2021)

WHO ESTIMATED DEATH RATE PER 100 000 POPULATION (YEAR)^b:

^a Data from Civil Protection Agency

Data from WHO Global Health Estimates. Numbers of deaths have been rounded according to the following scheme: < 100 rounded to nearest 1; 100–999 rounded to nearest 10; 1000–9999 rounded to nearest 100; and > 10 000 rounded to nearest 1000.

GOVERNANCE AND COORDINATION

| NATIONAL FOCAL POINT FOR DROWNING PREVENTION | \checkmark |
|--|--------------|
| NATIONAL DROWNING PREVENTION STRATEGY | \checkmark |
| NATIONAL COORDINATION MECHANISM FOR DROWNING PREVENTION | \checkmark |

GOVERNMENT SECTORS CONTRIBUTING TO DROWNING PREVENTION: Police | Maritime Safety | Disaster Risk Reduction | Sport and Leisure | Education

NON-GOVERNMENT SECTORS CONTRIBUTING TO DROWNING **PREVENTION:**

Lifesaving organizations | Swimming associations | Search and rescue organizations

| POPULATION ^c | INCOME GROUP ^d |
|--------------------------------|---------------------------|
| 1 367 196 | High income |

GROSS NATIONAL INCOME PER CAPITA 27 240

^c UN World Population Prospects (2023)

^d World Bank Income Groups

DATA

3.8 (2021)

DROWNING DEATHS CAPTURED IN VITAL REGISTRY SYSTEM MOST DETAILED NATIONAL DATA SOURCE CAPTURES:

| Age of victim | \checkmark | Sex of victim | \checkmark |
|--------------------|--------------|------------------------------|--------------|
| Type of water body | ✓ | Activity at time of drowning | \checkmark |

INTERVENTIONS

| Daycare services provided for pre-school children |
|---|
| Swimming and water safety included in school curriculum |
| Barriers installed to limit access to water |
| Lifeguards present at public swimming venues |
| Rescue and resuscitation training programmes available |
| Operational search and rescue service present |
| Free weather alerts available |
| Operational disaster warning systems |
| Community resilience for managing flood risk exists |
| |

Community disaster resilience programs exist which specify drowning

POLICY AND LEGISLATION

| Policy for disaster risk management which specifies drowning | NO |
|---|----------|
| Legislation for fencing around private swimming pools | NO |
| Legislation for fencing around public swimming pools | NO |
| Legislation to ensure safety of domestic passenger water transport | NATIONAL |
| Legislation mandating lifejacket use when boating | NATIONAL |
| Regulations preventing alcohol consumption and/or sales near public waterbodies | NO |

AWARENESS RAISING

Drowning prevention mass media campaigns

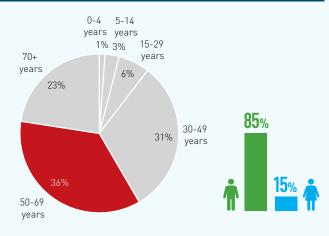
Campaigns on child safety

Campaigns highlighting the dangers of consuming alcohol before or during aquatic activities

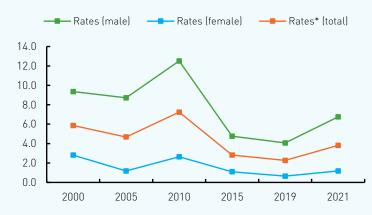
National coverage Sub-national with extensive coverage Sub-national levels with limited coverage Not implemented

Don't know / did not provide

SHARE OF DROWNING DEATHS BY AGE GROUP AND SEX



RATE OF DROWNING DEATHS OVER TIME



* Rate = age standardized death rate

ESWATINI

REPORTED FATALITIES (YEAR)^a:

WHO ESTIMATED DROWNING FATALITIES (YEAR)^b: 110 (2021)

WHO ESTIMATED DEATH RATE PER 100 000 POPULATION (YEAR)^b:

^a Data from Royal Eswatini Police

^b Data from WHO Global Health Estimates. Numbers of deaths have been rounded according to the following scheme: < 100 rounded to nearest 1; 100–999 rounded to nearest 10; 1000–9999 rounded to nearest 100; and > 10 000 rounded to nearest 1000.

GOVERNANCE AND COORDINATION

NATIONAL FOCAL POINT FOR DROWNING PREVENTION

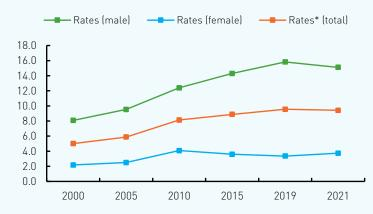
GOVERNMENT SECTORS CONTRIBUTING TO DROWNING PREVENTION: Police | Disaster Risk Reduction | Fire Department | Meteorology Department

NON-GOVERNMENT SECTORS CONTRIBUTING TO DROWNING PREVENTION:

Swimming associations

| POLICY AND LEGISLATION | |
|---|----|
| Policy for disaster risk management which specifies drowning | NO |
| Legislation for fencing around private swimming pools | NO |
| Legislation for fencing around public swimming pools | NO |
| Legislation to ensure safety of domestic passenger water transport | NO |
| Legislation mandating lifejacket use when boating | NO |
| Regulations preventing alcohol consumption and/or sales near public waterbodies | NO |

RATE OF DROWNING DEATHS OVER TIME



* Rate = age standardized death rate

Source: Global Health Estimates Data, 2000-2021

POPULATION^c INC 1 230 506 Lor

N^c INCOME GROUP^d Lower middle income **GROSS NATIONAL INCOME PER CAPITA** 3 860

UN World Population Prospects (2023)

^d World Bank Income Groups

DATA

15 (2022)

9.4 (2021)

DROWNING DEATHS CAPTURED IN VITAL REGISTRY SYSTEM XOST DETAILED NATIONAL DATA SOURCE CAPTURES:

| Age of victim | | Sex of victim | × |
|--------------------|---|------------------------------|---|
| Type of water body | × | Activity at time of drowning | X |

INTERVENTIONS

| Daycare services provided for pre-school children | |
|---|--|
| Swimming and water safety included in school curriculum | |
| Barriers installed to limit access to water | |
| Lifeguards present at public swimming venues | |
| Rescue and resuscitation training programmes available | |
| Operational search and rescue service present | |
| Free weather alerts available | |
| Operational disaster warning systems | |
| Community resilience for managing flood risk exists | |
| Community disaster resilience programs exist which specify drowning | |

AWARENESS RAISING

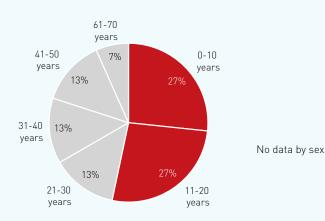
Drowning prevention mass media campaigns

Campaigns on child safety

Campaigns highlighting the dangers of consuming alcohol before or during aquatic activities

National coverage Sub-national with extensive coverage Sub-national levels with limited coverage Not implemented

Don't know / did not provide



ETHIOPIA

REPORTED FATALITIES (YEAR)^a:

53 (2022)

3.2 (2021)

WHO ESTIMATED DROWNING FATALITIES (YEAR)^b: 3 900 (2021)

WHO ESTIMATED DEATH RATE PER 100 000 POPULATION (YEAR)^b:

^a Data from Addis Ababa Fire and Emergency Prevention and Rescue Agency
 ^b Data from WHO Global Health Estimates. Numbers of deaths have been rounded according to the following scheme: < 100 rounded to nearest 1; 100–999 rounded to nearest 10; 1000–9999 rounded to nearest 100; and > 10 000 rounded to nearest 1000.

GOVERNANCE AND COORDINATION

| NATIONAL FOCAL POINT FOR DROWNING PREVENTION | \checkmark |
|--|--------------|
| NATIONAL DROWNING PREVENTION STRATEGY | × |
| NATIONAL COORDINATION MECHANISM FOR DROWNING PREVENTION | × |

GOVERNMENT SECTORS CONTRIBUTING TO DROWNING PREVENTION: Health | Disaster Risk Reduction | Environment / Climate | Addis Ababa Fire and Emergency Prevention and Rescue Agency

NON-GOVERNMENT SECTORS CONTRIBUTING TO DROWNING PREVENTION:

Lifesaving organizations

| POLICY AND LEGISLATION | |
|---|----|
| Policy for disaster risk management which specifies drowning | NO |
| Legislation for fencing around private swimming pools | NO |
| Legislation for fencing around public swimming pools | NO |
| Legislation to ensure safety of domestic passenger water transport | NO |
| Legislation mandating lifejacket use when boating | NO |
| Regulations preventing alcohol consumption and/or sales near public waterbodies | NO |

POPULATIONINCOME GROUP*128 691 692Low income

GROSS NATIONAL INCOME PER CAPITA 1 130

^c UN World Population Prospects (2023)

^d World Bank Income Groups

DATA

DROWNING DEATHS CAPTURED IN VITAL REGISTRY SYSTEM MOST DETAILED NATIONAL DATA SOURCE CAPTURES:

| Age of victim | \checkmark | Sex of victim | \checkmark |
|--------------------|--------------|------------------------------|--------------|
| Type of water body | ✓ | Activity at time of drowning | \checkmark |

INTERVENTIONS Daycare services provided for pre-school children

| Swimming and water safety included in school curriculum |
|---|
| Barriers installed to limit access to water |
| Lifeguards present at public swimming venues |
| Rescue and resuscitation training programmes available |
| Operational search and rescue service present |
| Free weather alerts available |
| Operational disaster warning systems |
| Community resilience for managing flood risk exists |
| |

Community disaster resilience programs exist which specify drowning

AWARENESS RAISING

Drowning prevention mass media campaigns

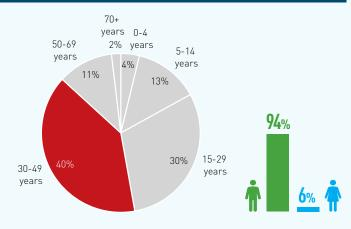
Campaigns on child safety

Campaigns highlighting the dangers of consuming alcohol before or during aquatic activities

National coverage Sub-national with extensive coverage Sub-national levels with limited coverage Not implemented

Don't know / did not provide

SHARE OF DROWNING DEATHS BY AGE GROUP AND SEX



RATE OF DROWNING DEATHS OVER TIME



* Rate = age standardized death rate

FINLAND

REPORTED FATALITIES (YEAR)^a:

WHO ESTIMATED DROWNING FATALITIES (YEAR)*: 120 (2021)

WHO ESTIMATED DEATH RATE PER 100 000 POPULATION (YEAR)^b:

^a Data from Statistics Finland / Finnish Institute for Health and Welfare
 ^b Data from WHO Global Health Estimates. Numbers of deaths have been rounded according to the following scheme: < 100 rounded to nearest 1; 100–999 rounded to nearest 10; 1000–9999 rounded to nearest 100; and > 10 000 rounded to nearest 1000.

GOVERNANCE AND COORDINATION

| NATIONAL FOCAL POINT FOR DROWNING PREVENTION | \checkmark |
|--|--------------|
| NATIONAL DROWNING PREVENTION STRATEGY | \checkmark |
| NATIONAL COORDINATION MECHANISM FOR DROWNING PREVENTION | \checkmark |

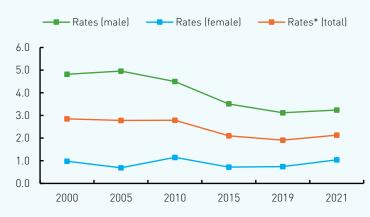
GOVERNMENT SECTORS CONTRIBUTING TO DROWNING PREVENTION: Health | Police | Transport | Maritime Safety | Disaster Risk Reduction | Environment / Climate | Sport and Leisure | Education | Tourism | Military / Coastguard | Rescue Services | Safety Investigation Authority Finland | Regional State Administrative Agency

NON-GOVERNMENT SECTORS CONTRIBUTING TO DROWNING PREVENTION:

Lifesaving organizations | Swimming associations | Research organizations | Search and rescue organizations | Fisher associations

| POLICY AND LEGISLATION | |
|---|----------|
| Policy for disaster risk management which specifies drowning | NO |
| Legislation for fencing around private swimming pools | NO |
| Legislation for fencing around public swimming pools | NO |
| Legislation to ensure safety of domestic passenger water transport | NATIONAL |
| Legislation mandating lifejacket use when boating | NATIONAL |
| Regulations preventing alcohol consumption and/or sales near public waterbodies | NO |

RATE OF DROWNING DEATHS OVER TIME



* Rate = age standardized death rate

Source: Global Health Estimates Data, 2000-2021

| POPULATION ^c | 1 | INCOME GROUP |
|--------------------------------|---|--------------|
| 5 601 185 | | High income |

GROSS NATIONAL INCOME PER CAPITA 53 390

UN World Population Prospects (2023)

^d World Bank Income Groups

DATA

143 (2021)

2.1 (2021)

DROWNING DEATHS CAPTURED IN VITAL REGISTRY SYSTEM MOST DETAILED NATIONAL DATA SOURCE CAPTURES:

| Age of victim | Sex of victim | \checkmark |
|--------------------|------------------------------|--------------|
| Type of water body | Activity at time of drowning | \checkmark |

INTERVENTIONS

| Daycare services provided for pre-school children | |
|---|--|
| Swimming and water safety included in school curriculum | |
| Barriers installed to limit access to water | |
| Lifeguards present at public swimming venues | |
| Rescue and resuscitation training programmes available | |
| Operational search and rescue service present | |
| Free weather alerts available | |
| Operational disaster warning systems | |
| Community resilience for managing flood risk exists | |
| Community disaster resilience programs exist which specify drowning | |

AWARENESS RAISING

Drowning prevention mass media campaigns

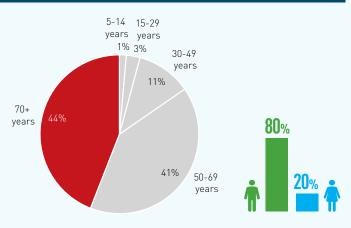
Campaigns on child safety

Campaigns highlighting the dangers of consuming alcohol before or during aquatic activities

National coverage Sub-national with extensive coverage Sub-national levels with limited coverage Not implemented

Don't know / did not provide

SHARE OF DROWNING DEATHS BY AGE GROUP AND SEX



Source: Statistics Finland / Finnish Institute for Health and Welfare (2021)

FRANCE

REPORTED FATALITIES (YEAR)^a:

394 (2021)

0.9 (2021)

WHO ESTIMATED DROWNING FATALITIES (YEAR)^b: 620 (2021)

WHO ESTIMATED DEATH RATE PER 100 000 POPULATION (YEAR)^b:

^a Data from SPF Drowning Investigation

^b Data from WHO Global Health Estimates. Numbers of deaths have been rounded according to the following scheme: < 100 rounded to nearest 1; 100–999 rounded to nearest 10; 1000–9999 rounded to nearest 100; and > 10 000 rounded to nearest 1000.

GOVERNANCE AND COORDINATION

| NATIONAL FOCAL POINT FOR DROWNING PREVENTION | × |
|--|--------------|
| NATIONAL DROWNING PREVENTION STRATEGY | \checkmark |
| NATIONAL COORDINATION MECHANISM FOR DROWNING PREVENTION | \checkmark |

GOVERNMENT SECTORS CONTRIBUTING TO DROWNING PREVENTION: Health | Police | Maritime Safety | Disaster Risk Reduction | Environment / Climate | Sport and Leisure | Education

NON-GOVERNMENT SECTORS CONTRIBUTING TO DROWNING PREVENTION:

Lifesaving organizations | Swimming associations | Research organizations | Search and rescue organizations

| POPULATION ^c | INCOME GROUP ^d |
|--------------------------------|---------------------------|
| 66 438 822 | High income |

GROSS NATIONAL INCOME PER CAPITA 45 070

^c UN World Population Prospects (2023)

^d World Bank Income Groups

DATA

DROWNING DEATHS CAPTURED IN VITAL REGISTRY SYSTEM MOST DETAILED NATIONAL DATA SOURCE CAPTURES:

| Age of victim | \checkmark | Sex of victim | \checkmark |
|--------------------|--------------|------------------------------|--------------|
| Type of water body | ✓ | Activity at time of drowning | \checkmark |

INTERVENTIONS Daycare services provided for pre-school children

| Swimming and water safety included in school curriculum |
|---|
| Barriers installed to limit access to water |
| Lifeguards present at public swimming venues |
| Rescue and resuscitation training programmes available |
| Operational search and rescue service present |
| Free weather alerts available |
| Operational disaster warning systems |
| Community resilience for managing flood risk exists |
| |

Community disaster resilience programs exist which specify drowning

POLICY AND LEGISLATION

| Policy for disaster risk management which specifies drowning | NATIONAL |
|---|----------|
| Legislation for fencing around private swimming pools | NO |
| Legislation for fencing around public swimming pools | NATIONAL |
| Legislation to ensure safety of domestic passenger water transport | NATIONAL |
| Legislation mandating lifejacket use when boating | NO |
| Regulations preventing alcohol consumption and/or sales near public waterbodies | NATIONAL |

AWARENESS RAISING

Drowning prevention mass media campaigns

Campaigns on child safety

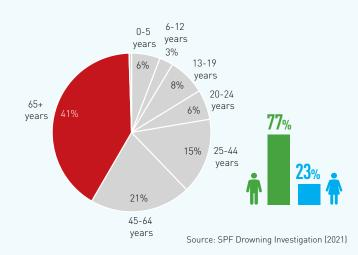
Campaigns highlighting the dangers of consuming alcohol before or during aquatic activities

National coverage Sub-national with extensive coverage Sub-national levels with limited coverage

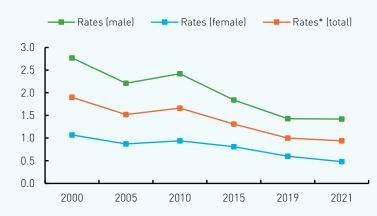
Not implemented

Don't know / did not provide

SHARE OF DROWNING DEATHS BY AGE GROUP AND SEX



RATE OF DROWNING DEATHS OVER TIME



* Rate = age standardized death rate

GABON

REPORTED FATALITIES (YEAR)^a: 1 253 (2018–2023)

WHO ESTIMATED DROWNING FATALITIES (YEAR)^b: 110 (2021)

WHO ESTIMATED DEATH RATE PER 100 000 POPULATION (YEAR)^b:

^a Data from Transport / Maritime Safety / Risk and Disaster Management / National Gendarmerie / Fire Brigade

^b Data from WHO Global Health Estimates. Numbers of deaths have been rounded according to the following scheme: < 100 rounded to nearest 1; 100–999 rounded to nearest 10; 1000–9999 rounded to nearest 100; and > 10 000 rounded to nearest 1000.

GOVERNANCE AND COORDINATION

| NATIONAL FOCAL POINT FOR DROWNING PREVENTION | \checkmark |
|--|--------------|
| NATIONAL DROWNING PREVENTION STRATEGY | X |
| NATIONAL COORDINATION MECHANISM FOR DROWNING PREVENTION | X |

GOVERNMENT SECTORS CONTRIBUTING TO DROWNING PREVENTION:

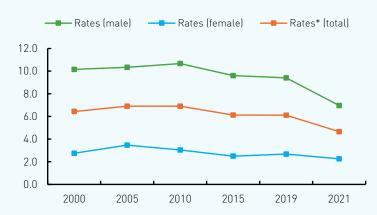
Police | Transport | Maritime Safety | Disaster Risk Reduction | Education | Military / Coastguard | Fisheries | Command Auxiliaries (District and Village Chiefs)

NON-GOVERNMENT SECTORS CONTRIBUTING TO DROWNING PREVENTION:

Fisher associations

| POLICY AND LEGISLATION | |
|---|----------|
| Policy for disaster risk management which specifies drowning | NATIONAL |
| Legislation for fencing around private swimming pools | NO |
| Legislation for fencing around public swimming pools | NO |
| Legislation to ensure safety of domestic passenger water transport | NATIONAL |
| Legislation mandating lifejacket use when boating | NO |
| Regulations preventing alcohol consumption and/or sales near public waterbodies | NO |

RATE OF DROWNING DEATHS OVER TIME



* Rate = age standardized death rate

Source: Global Health Estimates Data, 2000-2021

 POPULATION^c
 INCOME GROUP^d

 2 484 789
 Upper middle

 income
 income

GROSS NATIONAL INCOME PER CAPITA 7 960

UN World Population Prospects (2023)

^d World Bank Income Groups

DATA

4.7 (2021)

DROWNING DEATHS CAPTURED IN VITAL REGISTRY SYSTEM MOST DETAILED NATIONAL DATA SOURCE CAPTURES:

| Age of victim | Sex of victim | \checkmark |
|--------------------|------------------------------|--------------|
| Type of water body | Activity at time of drowning | \checkmark |

INTERVENTIONS Daycare services provided for pre-school children

| Swimming and water safety included in school curriculum | |
|---|--|
| Barriers installed to limit access to water | |
| Lifeguards present at public swimming venues | |
| Rescue and resuscitation training programmes available | |
| Operational search and rescue service present | |
| Free weather alerts available | |
| Operational disaster warning systems | |
| Community resilience for managing flood risk exists | |
| | |

Community disaster resilience programs exist which specify drowning

AWARENESS RAISING

Drowning prevention mass media campaigns

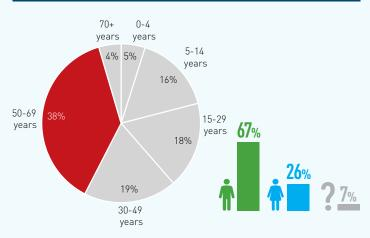
Campaigns on child safety

Campaigns highlighting the dangers of consuming alcohol before or during aquatic activities

National coverage Sub-national with extensive coverage Sub-national levels with limited coverage Not implemented

Don't know / did not provide

SHARE OF DROWNING DEATHS BY AGE GROUP AND SEX



Source: Transport / Maritime Safety / Risk and Disaster Management / National Gendarmerie / Fire Brigade (2018–2023)

GAMBIA

near public waterbodies

REPORTED FATALITIES (YEAR)^a:

WHO ESTIMATED DROWNING FATALITIES (YEAR)*: 110 (2021)

WHO ESTIMATED DEATH RATE PER 100 000 POPULATION (YEAR)^b:

- ^a Data from Gambia Fire and Rescue Service
- Data from WHO Global Health Estimates. Numbers of deaths have been rounded according to the following scheme: < 100 rounded to nearest 1; 100–999 rounded to nearest 10; 1000–9999 rounded to nearest 100; and \geq 10 000 rounded to nearest 1000.

GOVERNANCE AND COORDINATION

| NATIONAL FOCAL POINT FOR DROWNING PREVENTION | X |
|--|---|
| NATIONAL DROWNING PREVENTION STRATEGY | X |
| NATIONAL COORDINATION MECHANISM FOR DROWNING PREVENTION | X |

GOVERNMENT SECTORS CONTRIBUTING TO DROWNING PREVENTION:

Health | Police | Maritime Safety | Disaster Risk Reduction | Tourism | Military / Coastguard | Fisheries | Fire and Rescue Service

NON-GOVERNMENT SECTORS CONTRIBUTING TO DROWNING **PREVENTION:**

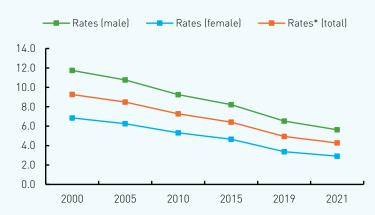
Lifesaving organizations | Swimming associations | Research organizations | Search and rescue organizations | Fisher associations

| POLICY AND LEGISLATION | |
|--|----------|
| Policy for disaster risk management which specifies drowning | NO |
| Legislation for fencing around private swimming pools | NO |
| Legislation for fencing around public swimming pools | NO |
| Legislation to ensure safety of domestic passenger water transport | NATIONAL |

RATE OF DROWNING DEATHS OVER TIME

Legislation mandating lifejacket use when boating

Regulations preventing alcohol consumption and/or sales



* Rate = age standardized death rate

Source: Global Health Estimates Data, 2000-2021

| POPULATION ^c | 1 | INCOME GROUP |
|--------------------------------|---|--------------|
| 2 697 845 | | Low income |

GROSS NATIONAL INCOME PER CAPITA 830

- UN World Population Prospects (2023)
- ^d World Bank Income Groups

DATA

34 (2022)

4.3 (2021)

NATIONAL

NO

DROWNING DEATHS CAPTURED IN VITAL REGISTRY SYSTEM MOST DETAILED NATIONAL DATA SOURCE CAPTURES:

| Age of victim | Sex of victim | \checkmark |
|--------------------|------------------------------|--------------|
| Type of water body | Activity at time of drowning | \checkmark |

INTERVENTIONS

| Daycare services provided for pre-school children |
|---|
| Swimming and water safety included in school curriculum |
| Barriers installed to limit access to water |
| Lifeguards present at public swimming venues |
| Rescue and resuscitation training programmes available |
| Operational search and rescue service present |
| Free weather alerts available |
| Operational disaster warning systems |
| Community resilience for managing flood risk exists |
| |

Community disaster resilience programs exist which specify drowning

AWARENESS RAISING

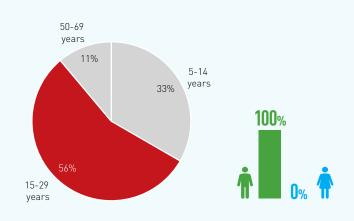
Drowning prevention mass media campaigns

Campaigns on child safety

Campaigns highlighting the dangers of consuming alcohol before or during aquatic activities

National coverage Sub-national with extensive coverage Sub-national levels with limited coverage Not implemented

Don't know / did not provide



GERMANY

REPORTED FATALITIES (YEAR)^a:

WHO ESTIMATED DROWNING FATALITIES (YEAR)*: 410 (2021)

WHO ESTIMATED DEATH RATE PER 100 000 POPULATION (YEAR)^b:

- ^a Data from Federal Health Reporting: GBE
- ^b Data from WHO Global Health Estimates. Numbers of deaths have been rounded according to the following scheme: < 100 rounded to nearest 1; 100–999 rounded to nearest 10; 1000–9999 rounded to nearest 100; and > 10 000 rounded to nearest 1000.

GOVERNANCE AND COORDINATION

| NATIONAL FOCAL POINT FOR DROWNING PREVENTION | × |
|--|---|
| NATIONAL DROWNING PREVENTION STRATEGY | X |
| NATIONAL COORDINATION MECHANISM FOR DROWNING PREVENTION | × |

GOVERNMENT SECTORS CONTRIBUTING TO DROWNING PREVENTION: Health | Police | Maritime Safety | Disaster Risk Reduction | Military / Coastguard

NON-GOVERNMENT SECTORS CONTRIBUTING TO DROWNING PREVENTION:

Lifesaving organizations \mid Swimming associations \mid Search and rescue organizations

| POPULATION ^c | INCOME GROUP ^d |
|--------------------------------|---------------------------|
| 84 548 231 | High income |

GROSS NATIONAL INCOME PER CAPITA 53 970

UN World Population Prospects (2023)

^d World Bank Income Groups

DATA

758 (2022)

0.5 (2021)

DROWNING DEATHS CAPTURED IN VITAL REGISTRY SYSTEM MOST DETAILED NATIONAL DATA SOURCE CAPTURES:

| Age of victim | \checkmark | Sex of victim | \checkmark |
|--------------------|--------------|------------------------------|--------------|
| Type of water body | ✓ | Activity at time of drowning | \checkmark |

INTERVENTIONS Daycare services provided for pre-school children

| Swimming and water safety included in school curriculum |
|---|
| Barriers installed to limit access to water |
| Lifeguards present at public swimming venues |
| Rescue and resuscitation training programmes available |
| Operational search and rescue service present |
| Free weather alerts available |
| Operational disaster warning systems |
| Community resilience for managing flood risk exists |
| |

Community disaster resilience programs exist which specify drowning

POLICY AND LEGISLATION

| Policy for disaster risk management which specifies drowning | NO |
|---|--------------|
| Legislation for fencing around private swimming pools | NO |
| Legislation for fencing around public swimming pools | NO |
| Legislation to ensure safety of domestic passenger water transport | NATIONAL |
| Legislation mandating lifejacket use when boating | SUB-NATIONAL |
| Regulations preventing alcohol consumption and/or sales near public waterbodies | NO |

AWARENESS RAISING

Drowning prevention mass media campaigns

Campaigns on child safety

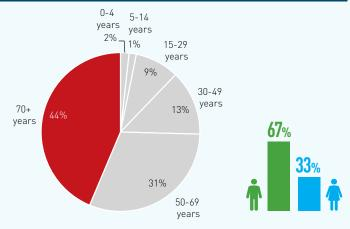
Campaigns highlighting the dangers of consuming alcohol before or during aquatic activities

National coverage Sub-national with extensive coverage Sub-national levels with limited coverage Not implemented

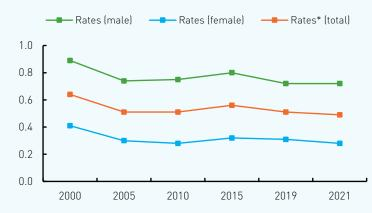
Not impternented

Don't know / did not provide

SHARE OF DROWNING DEATHS BY AGE GROUP AND SEX



RATE OF DROWNING DEATHS OVER TIME



* Rate = age standardized death rate

GHANA

REPORTED FATALITIES (YEAR)^a:

52 (2022)

3.4 (2021)

WHO ESTIMATED DROWNING FATALITIES (YEAR)^b: 1 100 (2021)

WHO ESTIMATED DEATH RATE PER 100 000 POPULATION (YEAR)^b:

- ^a Data from Ghana Navy
- ^b Data from WHO Global Health Estimates. Numbers of deaths have been rounded according to the following scheme: < 100 rounded to nearest 1; 100–999 rounded to nearest 10; 1000–9999 rounded to nearest 100; and > 10 000 rounded to nearest 1000.

GOVERNANCE AND COORDINATION

| NATIONAL FOCAL POINT FOR DROWNING PREVENTION | \checkmark |
|--|--------------|
| NATIONAL DROWNING PREVENTION STRATEGY | X |
| NATIONAL COORDINATION MECHANISM FOR DROWNING PREVENTION | X |

GOVERNMENT SECTORS CONTRIBUTING TO DROWNING PREVENTION:

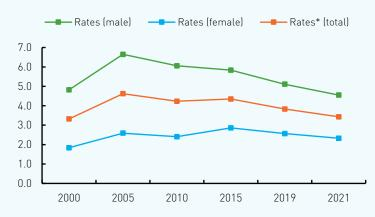
Health | Police | Transport | Maritime Safety | Disaster Risk Reduction | Environment / Climate | Sport and Leisure | Education | Tourism | Military / Coastguard | Fisheries

NON-GOVERNMENT SECTORS CONTRIBUTING TO DROWNING PREVENTION:

Lifesaving organizations | Swimming associations | Research organizations | Search and rescue organizations | Fisher associations

POLICY AND LEGISLATION Policy for disaster risk management which specifies NO drowning Legislation for fencing around private swimming pools NO Legislation for fencing around **public** swimming pools NO Legislation to ensure safety of domestic passenger NO water transport SUB-NATIONAL Legislation mandating lifejacket use when boating Regulations preventing alcohol consumption and/or sales NO near public waterbodies

RATE OF DROWNING DEATHS OVER TIME



* Rate = age standardized death rate

Source: Global Health Estimates Data, 2000-2021

POPULATIONINC33 787 914Lowinco

N^c INCOME GROUP^d Lower middle income **GROSS NATIONAL INCOME PER CAPITA** 2 340

UN World Population Prospects (2023)

^d World Bank Income Groups

DATA

DROWNING DEATHS CAPTURED IN VITAL REGISTRY SYSTEM MOST DETAILED NATIONAL DATA SOURCE CAPTURES:

| Age of victim | Sex of victim | \checkmark |
|--------------------|------------------------------|--------------|
| Type of water body | Activity at time of drowning | \checkmark |

INTERVENTIONS

| Daycare services provided for pre-school children | |
|---|--|
| Swimming and water safety included in school curriculum | |
| Barriers installed to limit access to water | |
| Lifeguards present at public swimming venues | |
| Rescue and resuscitation training programmes available | |
| Operational search and rescue service present | |
| Free weather alerts available | |
| Operational disaster warning systems | |
| Community resilience for managing flood risk exists | |
| Community disaster resilience programs exist which specify drowning | |

AWARENESS RAISING

Drowning prevention mass media campaigns

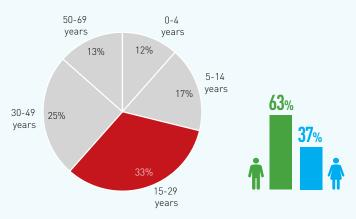
Campaigns on child safety

Campaigns highlighting the dangers of consuming alcohol before or during aquatic activities

National coverage Sub-national with extensive coverage Sub-national levels with limited coverage Not implemented

Not impterited

Don't know / did not provide



GREECE

REPORTED FATALITIES (YEAR)^a:

379 (2022)

3.6 (2021)

WHO ESTIMATED DROWNING FATALITIES (YEAR)^b: 390 (2021)

WHO ESTIMATED DEATH RATE PER 100 000 POPULATION (YEAR)^b:

- ^a Data from Hellenic Coast Guard
- ^b Data from WHO Global Health Estimates. Numbers of deaths have been rounded according to the following scheme: < 100 rounded to nearest 1; 100–999 rounded to nearest 10; 1000–9999 rounded to nearest 100; and > 10 000 rounded to nearest 1000.

GOVERNANCE AND COORDINATION

| NATIONAL FOCAL POINT FOR DROWNING PREVENTION | |
|--|--|
| NATIONAL DROWNING PREVENTION STRATEGY | |
| NATIONAL COORDINATION MECHANISM FOR DROWNING PREVENTION | |

GOVERNMENT SECTORS CONTRIBUTING TO DROWNING PREVENTION:

Health | Police | Maritime Safety | Sport and Leisure | Education | Tourism | Military / Coastguard | University of Athens / School of Sport Science and Physical Education

NON-GOVERNMENT SECTORS CONTRIBUTING TO DROWNING PREVENTION:

Lifesaving organizations | Swimming associations | Research organizations | Search and rescue organizations

| POPULATION ^c | 1 | INCOME GROUP ^d |
|--------------------------------|---|---------------------------|
| 10 242 908 | | High income |

GROSS NATIONAL INCOME PER CAPITA 22 580

- UN World Population Prospects (2023)
- ^d World Bank Income Groups

DATA

DROWNING DEATHS CAPTURED IN VITAL REGISTRY SYSTEM XOST DETAILED NATIONAL DATA SOURCE CAPTURES:

| Age of victim | \checkmark | Sex of victim | \checkmark |
|--------------------|--------------|------------------------------|--------------|
| Type of water body | ✓ | Activity at time of drowning | \checkmark |

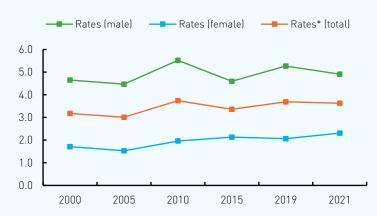
INTERVENTIONS

| Daycare services provided for pre-school children | |
|---|--|
| Swimming and water safety included in school curriculum | |
| Barriers installed to limit access to water | |
| Lifeguards present at public swimming venues | |
| Rescue and resuscitation training programmes available | |
| Operational search and rescue service present | |
| Free weather alerts available | |
| Operational disaster warning systems | |
| Community resilience for managing flood risk exists | |
| Community disaster resilience programs exist which specify drowning | |

POLICY AND LEGISLATION

| Policy for disaster risk management which specifies drowning | DON'T KNOW |
|---|------------|
| Legislation for fencing around private swimming pools | NO |
| Legislation for fencing around public swimming pools | NATIONAL |
| Legislation to ensure safety of domestic passenger water transport | NATIONAL |
| Legislation mandating lifejacket use when boating | NATIONAL |
| Regulations preventing alcohol consumption and/or sales near public waterbodies | NO |

RATE OF DROWNING DEATHS OVER TIME



* Rate = age standardized death rate

Source: Global Health Estimates Data, 2000–2021

AWARENESS RAISING

Drowning prevention mass media campaigns

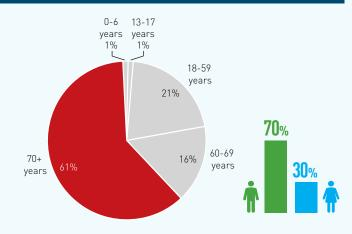
Campaigns on child safety

Campaigns highlighting the dangers of consuming alcohol before or during aquatic activities

National coverage Sub-national with extensive coverage Sub-national levels with limited coverage Not implemented

Not implemented

Don't know / did not provide



GUATEMALA

REPORTED FATALITIES (YEAR)^a:

WHO ESTIMATED DROWNING FATALITIES (YEAR)^b: 230 (2021)

WHO ESTIMATED DEATH RATE PER 100 000 POPULATION (YEAR)^b:

Data from National Institute of Forensic Sciences

Data from WHO Global Health Estimates. Numbers of deaths have been rounded according to the following scheme: < 100 rounded to nearest 1; 100–999 rounded to nearest 10; 1000–9999 rounded to nearest 100; and \geq 10 000 rounded to nearest 1000.

GOVERNANCE AND COORDINATION

| NATIONAL FOCAL POINT FOR DROWNING PREVENTION | × |
|--|---|
| NATIONAL DROWNING PREVENTION STRATEGY | × |
| NATIONAL COORDINATION MECHANISM FOR DROWNING PREVENTION | × |

GOVERNMENT SECTORS CONTRIBUTING TO DROWNING PREVENTION:

Disaster Risk Reduction | Education | Tourism | Military / Coastguard | Guatemala Volunteer Fire Department | Guatemalan Institute of Social Security

NON-GOVERNMENT SECTORS CONTRIBUTING TO DROWNING **PREVENTION:**

Lifesaving organizations | Search and rescue organizations

POLICY AND LEGISLATION Policy for disaster risk management which specifies drowning Legislation for fencing around private swimming pools

| Legislation for fencing around public swimming pools | DON'T KNOW |
|---|------------|
| Legislation to ensure safety of domestic passenger water transport | DON'T KNOW |
| Legislation mandating lifejacket use when boating | NO |
| Regulations preventing alcohol consumption and/or sales near public waterbodies | NO |

RATE OF DROWNING DEATHS OVER TIME



* Rate = age standardized death rate

Source: Global Health Estimates Data, 2000-2021

POPULATION^c 18 124 838

Upper middle income

GROSS NATIONAL INCOME PER CAPITA 5 580

UN World Population Prospects (2023)

^d World Bank Income Groups

DATA

1 029 (2023)

1.3 (2021)

NO

DON'T KNOW

DROWNING DEATHS CAPTURED IN VITAL REGISTRY SYSTEM MOST DETAILED NATIONAL DATA SOURCE CAPTURES:

| Age of victim | \checkmark | Sex of victim | \checkmark |
|--------------------|--------------|------------------------------|--------------|
| Type of water body | ✓ | Activity at time of drowning | \checkmark |

INTERVENTIONS

| Daycare services provided for pre-school children |
|---|
| Swimming and water safety included in school curriculum |
| Barriers installed to limit access to water |
| Lifeguards present at public swimming venues |
| Rescue and resuscitation training programmes available |
| Operational search and rescue service present |
| Free weather alerts available |
| Operational disaster warning systems |
| Community resilience for managing flood risk exists |
| |

Community disaster resilience programs exist which specify drowning

AWARENESS RAISING

Drowning prevention mass media campaigns

Campaigns on child safety

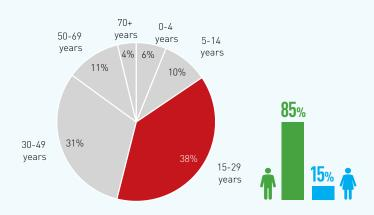
Campaigns highlighting the dangers of consuming alcohol before or during aquatic activities

National coverage Sub-national with extensive coverage Sub-national levels with limited coverage

Not implemented

Don't know / did not provide

SHARE OF DROWNING DEATHS BY AGE GROUP AND SEX



INCOME GROUP^d

GUYANA

REPORTED FATALITIES (YEAR)^a:

WHO ESTIMATED DROWNING FATALITIES (YEAR)*:

WHO ESTIMATED DEATH RATE PER 100 000 POPULATION (YEAR)^b:

- ^a Data from Ministry of Health
- Data from WHO Global Health Estimates. Numbers of deaths have been rounded according to the following scheme: < 100 rounded to nearest 1; 100–999 rounded to nearest 10; 1000–9999 rounded to nearest 100; and > 10 000 rounded to nearest 1000.

GOVERNANCE AND COORDINATION

| NATIONAL FOCAL POINT FOR DROWNING PREVENTION | X |
|--|---|
| NATIONAL DROWNING PREVENTION STRATEGY | X |
| NATIONAL COORDINATION MECHANISM FOR DROWNING PREVENTION | X |

GOVERNMENT SECTORS CONTRIBUTING TO DROWNING PREVENTION:

Health | Police | Transport | Maritime Safety | Sport and Leisure | Tourism | Military / Coastguard | Fisheries

NON-GOVERNMENT SECTORS CONTRIBUTING TO DROWNING **PREVENTION:**

Lifesaving organizations | Swimming associations

Policy for disaster risk management which specifies

Legislation for fencing around private swimming pools

Legislation for fencing around **public** swimming pools

Legislation to ensure safety of domestic passenger

Legislation mandating lifejacket use when boating

Regulations preventing alcohol consumption and/or sales

POLICY AND LEGISLATION

drowning

water transport

near public waterbodies

| POPULATION ^c | INCOME GROUP ^d |
|--------------------------------|---------------------------|
| 826 353 | High income |

GROSS NATIONAL INCOME PER CAPITA 20 360

UN World Population Prospects (2023)

^d World Bank Income Groups

DATA

DROWNING DEATHS CAPTURED IN VITAL REGISTRY SYSTEM MOST DETAILED NATIONAL DATA SOURCE CAPTURES:

| Age of victim | \checkmark | Sex of victim | \checkmark |
|--------------------|--------------|------------------------------|--------------|
| Type of water body | ✓ | Activity at time of drowning | \checkmark |

INTERVENTIONS Daycare services provided for pre-school children

| Swimming and water safety included in school curriculum |
|---|
| Barriers installed to limit access to water |
| Lifeguards present at public swimming venues |
| Rescue and resuscitation training programmes available |
| Operational search and rescue service present |
| Free weather alerts available |
| Operational disaster warning systems |
| Community resilience for managing flood risk exists |
| |

Community disaster resilience programs exist which specify drowning

AWARENESS RAISING

DON'T KNOW

DON'T KNOW

DON'T KNOW

NO

NATIONAL

SUB-NATIONAL

Drowning prevention mass media campaigns

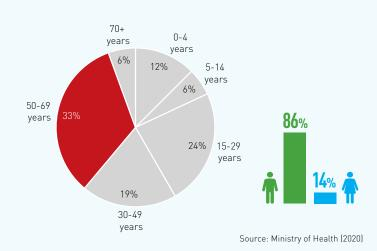
Campaigns on child safety

Campaigns highlighting the dangers of consuming alcohol before or during aquatic activities

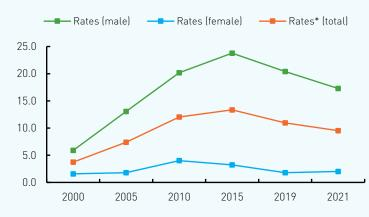
National coverage Sub-national with extensive coverage

- Sub-national levels with limited coverage
- Not implemented
- Don't know / did not provide

SHARE OF DROWNING DEATHS BY AGE GROUP AND SEX



RATE OF DROWNING DEATHS OVER TIME



* Rate = age standardized death rate

Source: Global Health Estimates Data, 2000-2021

78 (2021)

73 (2020)

9.5 (2021)

HONDURAS

REPORTED FATALITIES (YEAR)^a:

WHO ESTIMATED DROWNING FATALITIES (YEAR)*: 160 (2021)

WHO ESTIMATED DEATH RATE PER 100 000 POPULATION (YEAR)^b:

^a No data

b Data from WHO Global Health Estimates. Numbers of deaths have been rounded according to the following scheme: < 100 rounded to nearest 1; 100–999 rounded to nearest 10; 1000–9999 rounded to nearest 100; and > 10 000 rounded to nearest 1000.

GOVERNANCE AND COORDINATION

| NATIONAL FOCAL POINT FOR DROWNING PREVENTION | \checkmark |
|--|--------------|
| NATIONAL DROWNING PREVENTION STRATEGY | X |
| NATIONAL COORDINATION MECHANISM FOR DROWNING PREVENTION | X |

GOVERNMENT SECTORS CONTRIBUTING TO DROWNING PREVENTION: Police | Maritime Safety | Disaster Risk Reduction | Sport and Leisure | Tourism | Military / Coastguard

NON-GOVERNMENT SECTORS CONTRIBUTING TO DROWNING **PREVENTION:**

Lifesaving organizations | Swimming associations | Search and rescue organizations

POPULATION^c 10 644 851

INCOME GROUP^d Lower middle income

GROSS NATIONAL INCOME PER CAPITA 2 900

^c UN World Population Prospects (2023)

^d World Bank Income Groups

DATA

No data

1.5 (2021)

DROWNING DEATHS CAPTURED IN VITAL REGISTRY SYSTEM X MOST DETAILED NATIONAL DATA SOURCE CAPTURES:

| Age of victim | \checkmark | Sex of victim | \checkmark |
|--------------------|--------------|------------------------------|--------------|
| Type of water body | ✓ | Activity at time of drowning | X |

INTERVENTIONS uidad far pro, school shildrar

| Daycare services provided for pre-school children |
|---|
| Swimming and water safety included in school curriculum |
| Barriers installed to limit access to water |
| Lifeguards present at public swimming venues |
| Rescue and resuscitation training programmes available |
| Operational search and rescue service present |
| Free weather alerts available |
| Operational disaster warning systems |
| Community resilience for managing flood risk exists |
| |

Community disaster resilience programs exist which specify drowning

POLICY AND LEGISLATION

| Policy for disaster risk management which specifies drowning | NO |
|---|----------|
| Legislation for fencing around private swimming pools | NO |
| Legislation for fencing around public swimming pools | NO |
| Legislation to ensure safety of domestic passenger water transport | NATIONAL |
| Legislation mandating lifejacket use when boating | NATIONAL |
| Regulations preventing alcohol consumption and/or sales near public waterbodies | NO |

RATE OF DROWNING DEATHS OVER TIME



AWARENESS RAISING

Drowning prevention mass media campaigns

Campaigns on child safety

Campaigns highlighting the dangers of consuming alcohol before or during aquatic activities

National coverage Sub-national with extensive coverage Sub-national levels with limited coverage Not implemented

Don't know / did not provide

SHARE OF DROWNING DEATHS BY AGE GROUP AND SEX

No data

HUNGARY

REPORTED FATALITIES (YEAR)^a:

WHO ESTIMATED DROWNING FATALITIES (YEAR)^b: 110 (2021)

WHO ESTIMATED DEATH RATE PER 100 000 POPULATION (YEAR)^b:

- ^a Data from National Meteorological Service
- ^b Data from WHO Global Health Estimates. Numbers of deaths have been rounded according to the following scheme: < 100 rounded to nearest 1; 100–999 rounded to nearest 10; 1000–9999 rounded to nearest 100; and > 10 000 rounded to nearest 1000.

GOVERNANCE AND COORDINATION

| NATIONAL FOCAL POINT FOR DROWNING PREVENTION | X |
|--|---|
| NATIONAL DROWNING PREVENTION STRATEGY | × |

NATIONAL COORDINATION MECHANISM FOR DROWNING PREVENTION

POLICY AND LEGISLATION

drowning

water transport

near public waterbodies

GOVERNMENT SECTORS CONTRIBUTING TO DROWNING PREVENTION: Health | Police | Disaster Risk Reduction | Sport and Leisure | Military / Coastguard

NON-GOVERNMENT SECTORS CONTRIBUTING TO DROWNING PREVENTION:

Lifesaving organizations | Search and rescue organizations

Policy for disaster risk management which specifies

Legislation for fencing around private swimming pools

Legislation for fencing around **public** swimming pools

Legislation to ensure safety of domestic passenger

Legislation mandating lifejacket use when boating

Regulations preventing alcohol consumption and/or sales

| POPULATION ^c | INCOME GROUP |
|--------------------------------|--------------|
| 9 686 463 | High income |

GROSS NATIONAL INCOME PER CAPITA 19 820

UN World Population Prospects (2023)

^d World Bank Income Groups

DATA

167 (1999)

1.2 (2021)

NO

NO

NO

NATIONAL

SUB-NATIONAL

NO

DROWNING DEATHS CAPTURED IN VITAL REGISTRY SYSTEM MOST DETAILED NATIONAL DATA SOURCE CAPTURES:

| Age of victim | × | Sex of victim | × |
|--------------------|---|------------------------------|---|
| Type of water body | × | Activity at time of drowning | X |

INTERVENTIONS

| Daycare services provided for pre-school children |
|---|
| Swimming and water safety included in school curriculum |
| Barriers installed to limit access to water |
| Lifeguards present at public swimming venues |
| Rescue and resuscitation training programmes available |
| Operational search and rescue service present |
| Free weather alerts available |
| Operational disaster warning systems |
| Community resilience for managing flood risk exists |
| |

Community disaster resilience programs exist which specify drowning

AWARENESS RAISING

Drowning prevention mass media campaigns

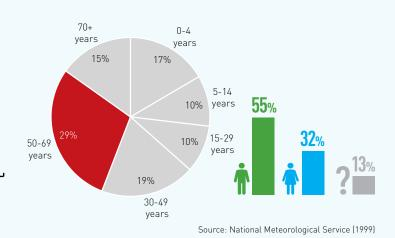
Campaigns on child safety

Campaigns highlighting the dangers of consuming alcohol before or during aquatic activities

National coverage Sub-national with extensive coverage Sub-national levels with limited coverage Not implemented

Don't know / did not provide

SHARE OF DROWNING DEATHS BY AGE GROUP AND SEX



RATE OF DROWNING DEATHS OVER TIME



* Rate = age standardized death rate

ICELAND

13 (2022) **REPORTED FATALITIES (YEAR)^a:**

WHO ESTIMATED DROWNING FATALITIES (YEAR)*: 3 (2021)

WHO ESTIMATED DEATH RATE PER

100 000 POPULATION (YEAR)^b: 0.9 (2021)

^a Data from Directorate of Health

b Data from WHO Global Health Estimates. Numbers of deaths have been rounded according to the following scheme: < 100 rounded to nearest 1; 100–999 rounded to nearest 10; 1000–9999 rounded to nearest 100; and > 10 000 rounded to nearest 1000.

GOVERNANCE AND COORDINATION

| NATIONAL FOCAL POINT FOR DROWNING PREVENTION | X |
|--|--------------|
| NATIONAL DROWNING PREVENTION STRATEGY | \checkmark |
| NATIONAL COORDINATION MECHANISM FOR DROWNING PREVENTION | X |

GOVERNMENT SECTORS CONTRIBUTING TO DROWNING PREVENTION: Health | Police | Transport | Maritime Safety | Disaster Risk Reduction | Sport and Leisure | Education | Tourism | Military / Coastguard | Fisheries

NON-GOVERNMENT SECTORS CONTRIBUTING TO DROWNING **PREVENTION:**

Lifesaving organizations | Swimming associations | Research organizations | Search and rescue organizations

| POPULATION ^c | INCOME GROUP ^d |
|--------------------------------|---------------------------|
| 387 558 | High income |
| | |

GROSS NATIONAL INCOME PER CAPITA 79 840

UN World Population Prospects (2023)

^d World Bank Income Groups

DATA

DROWNING DEATHS CAPTURED IN VITAL REGISTRY SYSTEM MOST DETAILED NATIONAL DATA SOURCE CAPTURES:

| Age of victim | | Sex of victim | \checkmark |
|--------------------|---|------------------------------|--------------|
| Type of water body | ✓ | Activity at time of drowning | \checkmark |

INTERVENTIONS نمامما ف

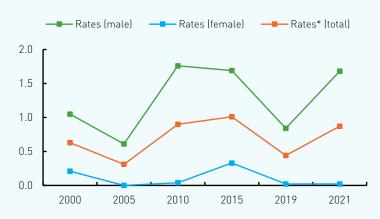
| Daycare services provided for pre-school children |
|---|
| Swimming and water safety included in school curriculum |
| Barriers installed to limit access to water |
| Lifeguards present at public swimming venues |
| Rescue and resuscitation training programmes available |
| Operational search and rescue service present |
| Free weather alerts available |
| Operational disaster warning systems |
| Community resilience for managing flood risk exists |
| |

Community disaster resilience programs exist which specify drowning

POLICY AND LEGISLATION

| Policy for disaster risk management which specifies drowning | NO |
|---|----------|
| Legislation for fencing around private swimming pools | NO |
| Legislation for fencing around public swimming pools | NO |
| Legislation to ensure safety of domestic passenger water transport | NATIONAL |
| Legislation mandating lifejacket use when boating | NATIONAL |
| Regulations preventing alcohol consumption and/or sales near public waterbodies | NO |

RATE OF DROWNING DEATHS OVER TIME



AWARENESS RAISING

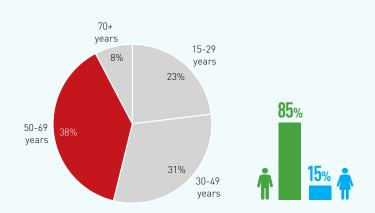
Drowning prevention mass media campaigns

Campaigns on child safety

Campaigns highlighting the dangers of consuming alcohol before or during aquatic activities

National coverage Sub-national with extensive coverage Sub-national levels with limited coverage Not implemented

Don't know / did not provide



INDIA

REPORTED FATALITIES (YEAR)^a:

36 362 (2021)

3.9 (2021)

X

WHO ESTIMATED DROWNING FATALITIES (YEAR)*: 55 000 (2021)

WHO ESTIMATED DEATH RATE PER 100 000 POPULATION (YEAR):

- Data from National Crime Records Bureau
- Data from WHO Global Health Estimates. Numbers of deaths have been rounded according to the following scheme: < 100 rounded to nearest 1; 100–999 rounded to nearest 10; 1000–9999 rounded to nearest 100; and \geq 10 000 rounded to nearest 1000.

GOVERNANCE AND COORDINATION

NATIONAL FOCAL POINT FOR DROWNING PREVENTION NATIONAL DROWNING PREVENTION STRATEGY NATIONAL COORDINATION MECHANISM FOR **DROWNING PREVENTION**

GOVERNMENT SECTORS CONTRIBUTING TO DROWNING PREVENTION:

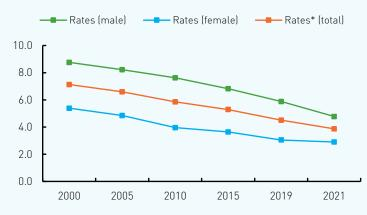
Health | Police | Transport | Maritime Safety | Disaster Risk Reduction | Environment / Climate | Sport and Leisure | Education | Tourism | Military / Coastguard | Fisheries | Panchayati Raj Institution | Integrated child development services | District local body / Local self-government | National Disaster Response Force / State Disaster Response Force

NON-GOVERNMENT SECTORS CONTRIBUTING TO DROWNING **PREVENTION:**

Lifesaving organizations | Swimming associations | Research organizations | Search and rescue organizations | Fisher associations

POLICY AND LEGISLATION Policy for disaster risk management which specifies NO drowning Legislation for fencing around private swimming pools NO NO Legislation for fencing around public swimming pools Legislation to ensure safety of domestic passenger NATIONAL water transport Legislation mandating lifejacket use when boating NATIONAL Regulations preventing alcohol consumption and/or sales SUB-NATIONAL near public waterbodies

RATE OF DROWNING DEATHS OVER TIME



* Rate = age standardized death rate

Source: Global Health Estimates Data, 2000-2021

POPULATION^c **INCOME GROUP**^d 1 438 069 596

Lower middle income

GROSS NATIONAL INCOME PER CAPITA 2 540

UN World Population Prospects (2023)

^d World Bank Income Groups

DATA

DROWNING DEATHS CAPTURED IN VITAL REGISTRY SYSTEM MOST DETAILED NATIONAL DATA SOURCE CAPTURES:

| Age of victim | \checkmark | Sex of victim | \checkmark |
|--------------------|--------------|------------------------------|--------------|
| Type of water body | ✓ | Activity at time of drowning | \checkmark |

INTERVENTIONS

| Daycare services provided for pre-school children |
|---|
| Swimming and water safety included in school curriculum |
| Barriers installed to limit access to water |
| Lifeguards present at public swimming venues |
| Rescue and resuscitation training programmes available |
| Operational search and rescue service present |
| Free weather alerts available |
| Operational disaster warning systems |
| Community resilience for managing flood risk exists |
| |

Community disaster resilience programs exist which specify drowning

AWARENESS RAISING

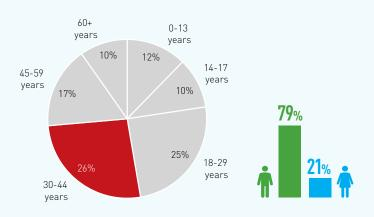
Drowning prevention mass media campaigns

Campaigns on child safety

Campaigns highlighting the dangers of consuming alcohol before or during aquatic activities

National coverage Sub-national with extensive coverage Sub-national levels with limited coverage Not implemented

Don't know / did not provide



IRAN (ISLAMIC REPUBLIC OF)

REPORTED FATALITIES (YEAR)^a:

WHO ESTIMATED DROWNING FATALITIES (YEAR)^b: 720 (2021)

WHO ESTIMATED DEATH RATE PER 100 000 POPULATION (YEAR)^b:

0.8 (2021)

1 290 (2021)

^a Data from Iran National Drowning Registry

Data from WHO Global Health Estimates. Numbers of deaths have been rounded according to the following scheme: < 100 rounded to nearest 1; 100–999 rounded to nearest 10; 1000–9999 rounded to nearest 100; and > 10 000 rounded to nearest 1000.

GOVERNANCE AND COORDINATION

| NATIONAL FOCAL POINT FOR DROWNING PREVENTION | X |
|--|--------------|
| NATIONAL DROWNING PREVENTION STRATEGY | × |
| NATIONAL COORDINATION MECHANISM FOR DROWNING PREVENTION | \checkmark |

GOVERNMENT SECTORS CONTRIBUTING TO DROWNING PREVENTION:

Health | Transport | Maritime Safety | Disaster Risk Reduction | Sport and Leisure | Education | Military / Coastguard | Ministry of Interior | Ministry of Energy | Ministry of Petroleum | Ministry of Social Welfare and Labour | Ports and Maritime Organization | National Emergency Medical Organization | Legal Medicine Organization | Supreme Council of Free Trade-Industrial and Special Economic Zones

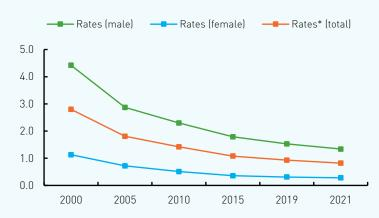
NON-GOVERNMENT SECTORS CONTRIBUTING TO DROWNING **PREVENTION:**

Lifesaving organizations | Research organizations

POLICY AND LEGISLATION

| Policy for disaster risk management which specifies drowning | NO |
|---|----------|
| Legislation for fencing around private swimming pools | NO |
| Legislation for fencing around public swimming pools | NO |
| Legislation to ensure safety of domestic passenger water transport | NATIONAL |
| Legislation mandating lifejacket use when boating | NATIONAL |
| Regulations preventing alcohol consumption and/or sales near public waterbodies | NO |

RATE OF DROWNING DEATHS OVER TIME



POPULATION^c **INCOME GROUP**^d 90 608 707 Upper middle income

GROSS NATIONAL INCOME PER CAPITA 4 680

UN World Population Prospects (2023)

^d World Bank Income Groups

DATA

DROWNING DEATHS CAPTURED IN VITAL REGISTRY SYSTEM MOST DETAILED NATIONAL DATA SOURCE CAPTURES:

| Age of victim | Sex of victim | \checkmark |
|--------------------|------------------------------|--------------|
| Type of water body | Activity at time of drowning | \checkmark |

INTERVENTIONS

| Daycare services provided for pre-school children | |
|---|--|
| Swimming and water safety included in school curriculum | |
| Barriers installed to limit access to water | |
| Lifeguards present at public swimming venues | |
| Rescue and resuscitation training programmes available | |
| Operational search and rescue service present | |
| Free weather alerts available | |
| Operational disaster warning systems | |
| Community resilience for managing flood risk exists | |
| Community disaster resilience programs exist which specify drowning | |

AWARENESS RAISING

Drowning prevention mass media campaigns

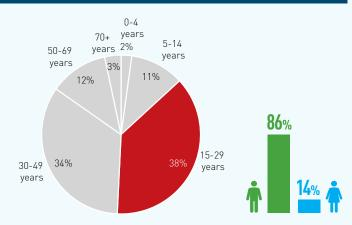
Campaigns on child safety

Campaigns highlighting the dangers of consuming alcohol before or during aquatic activities

National coverage Sub-national with extensive coverage Sub-national levels with limited coverage Not implemented

Don't know / did not provide

SHARE OF DROWNING DEATHS BY AGE GROUP AND SEX



* Rate = age standardized death rate

REPORTED FATALITIES (YEAR)^a:

575 (2022)

1.8 (2021)

WHO ESTIMATED DROWNING FATALITIES (YEAR)^b: 760 (2021)

WHO ESTIMATED DEATH RATE PER 100 000 POPULATION (YEAR)^b:

- ^a Data from Annual Health Statistical Report
- Data from WHO Global Health Estimates. Numbers of deaths have been rounded according to the following scheme: < 100 rounded to nearest 1; 100–999 rounded to nearest 10; 1000–9999 rounded to nearest 100; and > 10 000 rounded to nearest 1000.

GOVERNANCE AND COORDINATION

| NATIONAL FOCAL POINT FOR DROWNING PREVENTION | \checkmark |
|--|--------------|
| NATIONAL DROWNING PREVENTION STRATEGY | × |
| NATIONAL COORDINATION MECHANISM FOR DROWNING PREVENTION | \checkmark |

GOVERNMENT SECTORS CONTRIBUTING TO DROWNING PREVENTION: Health | Police | Transport | Maritime Safety | Disaster Risk Reduction | Tourism

NON-GOVERNMENT SECTORS CONTRIBUTING TO DROWNING **PREVENTION:**

Lifesaving organizations

| POLICY AND LEGISLATION | |
|---|----------|
| Policy for disaster risk management which specifies drowning | NO |
| Legislation for fencing around private swimming pools | NO |
| Legislation for fencing around public swimming pools | NO |
| Legislation to ensure safety of domestic passenger water transport | NATIONAL |
| Legislation mandating lifejacket use when boating | NATIONAL |
| Regulations preventing alcohol consumption and/or sales near public waterbodies | NO |

RATE OF DROWNING DEATHS OVER TIME



* Rate = age standardized death rate Source: Global Health Estimates Data, 2000-2021

POPULATION^c 45 074 049

INCOME GROUP^d Upper middle income

GROSS NATIONAL INCOME PER CAPITA 5 600

UN World Population Prospects (2023)

^d World Bank Income Groups

DATA

DROWNING DEATHS CAPTURED IN VITAL REGISTRY SYSTEM X MOST DETAILED NATIONAL DATA SOURCE CAPTURES:

| Age of victim | | Sex of victim | \checkmark |
|--------------------|--------------|------------------------------|--------------|
| Type of water body | \checkmark | Activity at time of drowning | \checkmark |

INTERVENTIONS Davcare services provided for pre-school children

| Daycare services provided for pre-school children |
|---|
| Swimming and water safety included in school curriculum |
| Barriers installed to limit access to water |
| Lifeguards present at public swimming venues |
| Rescue and resuscitation training programmes available |
| Operational search and rescue service present |
| Free weather alerts available |
| Operational disaster warning systems |
| Community resilience for managing flood risk exists |
| |

Community disaster resilience programs exist which specify drowning

AWARENESS RAISING

Drowning prevention mass media campaigns

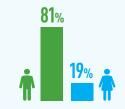
Campaigns on child safety

Campaigns highlighting the dangers of consuming alcohol before or during aquatic activities

National coverage Sub-national with extensive coverage Sub-national levels with limited coverage Not implemented

- Don't know / did not provide

No data by age



IRELAND

REPORTED FATALITIES (YEAR)^a:

WHO ESTIMATED DROWNING FATALITIES (YEAR)^b: 55 (2021)

WHO ESTIMATED DEATH RATE PER

100 000 POPULATION (YEAR)^b:

^a Data from Central Statistics Office
 ^b Data from WHO Global Health Estimates. Numbers of deaths have been rounded according to the following scheme: < 100 rounded to nearest 1; 100–999 rounded to nearest 10; 1000–9999 rounded to nearest 100; and > 10 000 rounded to nearest 1000.

GOVERNANCE AND COORDINATION

| NATIONAL FOCAL POINT FOR DROWNING PREVENTION | \checkmark |
|--|--------------|
| NATIONAL DROWNING PREVENTION STRATEGY | \checkmark |
| NATIONAL COORDINATION MECHANISM FOR DROWNING PREVENTION | \checkmark |

GOVERNMENT SECTORS CONTRIBUTING TO DROWNING PREVENTION:

Health | Police | Transport | Maritime Safety | Disaster Risk Reduction | Sport and Leisure | Education | Tourism | Military / Coastguard | Fisheries | International Life Saving Europe Disaster Operations Working Group | Be Summer Ready Campaign

NON-GOVERNMENT SECTORS CONTRIBUTING TO DROWNING PREVENTION:

Lifesaving organizations | Swimming associations | Research organizations | Search and rescue organizations | Fisher associations

| POLICY AND LEGISLATION | |
|---|----------|
| Policy for disaster risk management which specifies drowning | NATIONAL |
| Legislation for fencing around private swimming pools | NO |
| Legislation for fencing around public swimming pools | NO |
| Legislation to ensure safety of domestic passenger water transport | NATIONAL |
| Legislation mandating lifejacket use when boating | NATIONAL |
| Regulations preventing alcohol consumption and/or sales near public waterbodies | NO |

RATE OF DROWNING DEATHS OVER TIME



| POPULATION ^c | INCOME GROUP |
|--------------------------------|--------------|
| 5 196 630 | High income |

GROSS NATIONAL INCOME PER CAPITA 80 390

UN World Population Prospects (2023)

^d World Bank Income Groups

DATA

84 (2022)

1.1 (2021)

DROWNING DEATHS CAPTURED IN VITAL REGISTRY SYSTEM MOST DETAILED NATIONAL DATA SOURCE CAPTURES:

| Age of victim | \checkmark | Sex of victim | \checkmark |
|--------------------|--------------|------------------------------|--------------|
| Type of water body | ✓ | Activity at time of drowning | \checkmark |

INTERVENTIONS

| Daycare services provided for pre-school children | |
|---|--|
| Swimming and water safety included in school curriculum | |
| Barriers installed to limit access to water | |
| Lifeguards present at public swimming venues | |
| Rescue and resuscitation training programmes available | |
| Operational search and rescue service present | |
| Free weather alerts available | |
| Operational disaster warning systems | |
| Community resilience for managing flood risk exists | |
| Community disaster resilience programs exist which specify drowning | |

AWARENESS RAISING

Drowning prevention mass media campaigns

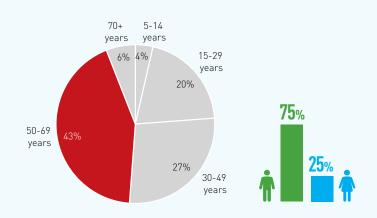
Campaigns on child safety

Campaigns highlighting the dangers of consuming alcohol before or during aquatic activities

National coverage Sub-national with extensive coverage Sub-national levels with limited coverage Not implemented

Don't know / did not provide

SHARE OF DROWNING DEATHS BY AGE GROUP AND SEX



* Rate = age standardized death rate

ITALY

REPORTED FATALITIES (YEAR)^a:

302 (2020)

0.5 (2021)

WHO ESTIMATED DROWNING FATALITIES (YEAR)^b: 300 (2021)

WHO ESTIMATED DEATH RATE PER 100 000 POPULATION (YEAR)^b:

- ^a Data from Italian National Institute of Statistics
- Data from WHO Global Health Estimates. Numbers of deaths have been rounded according to the following scheme: < 100 rounded to nearest 1; 100–999 rounded to nearest 10; 1000–9999 rounded to nearest 100; and > 10 000 rounded to nearest 1000.

GOVERNANCE AND COORDINATION

| NATIONAL FOCAL POINT FOR DROWNING PREVENTION | \checkmark |
|--|--------------|
| NATIONAL DROWNING PREVENTION STRATEGY | X |
| NATIONAL COORDINATION MECHANISM FOR DROWNING PREVENTION | X |

GOVERNMENT SECTORS CONTRIBUTING TO DROWNING PREVENTION: Health | Military / Coastguard

NON-GOVERNMENT SECTORS CONTRIBUTING TO DROWNING **PREVENTION:**

Lifesaving organizations | Swimming associations | Search and rescue organizations

| POLICY AND LEGISLATION | |
|---|----------|
| Policy for disaster risk management which specifies drowning | NO |
| Legislation for fencing around private swimming pools | NO |
| Legislation for fencing around public swimming pools | NATIONAL |
| Legislation to ensure safety of domestic passenger water transport | NATIONAL |
| Legislation mandating lifejacket use when boating | NATIONAL |
| Regulations preventing alcohol consumption and/or sales near public waterbodies | NO |

POPULATION^c **INCOME GROUP**^d 59 499 453

High income

GROSS NATIONAL INCOME PER CAPITA 38 200

- ^c UN World Population Prospects (2023)
- ^d World Bank Income Groups

DATA

DROWNING DEATHS CAPTURED IN VITAL REGISTRY SYSTEM MOST DETAILED NATIONAL DATA SOURCE CAPTURES:

| Age of victim | \checkmark | Sex of victim | \checkmark |
|--------------------|--------------|------------------------------|--------------|
| Type of water body | X | Activity at time of drowning | X |

INTERVENTIONS

| Daycare services provided for pre-school children |
|---|
| Swimming and water safety included in school curriculum |
| Barriers installed to limit access to water |
| Lifeguards present at public swimming venues |
| Rescue and resuscitation training programmes available |
| Operational search and rescue service present |
| Free weather alerts available |
| Operational disaster warning systems |
| Community resilience for managing flood risk exists |
| |

Community disaster resilience programs exist which specify drowning

AWARENESS RAISING

Drowning prevention mass media campaigns

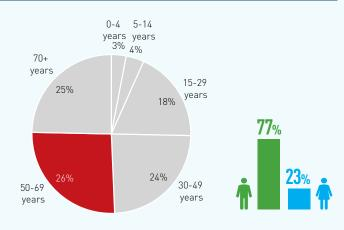
Campaigns on child safety

Campaigns highlighting the dangers of consuming alcohol before or during aquatic activities

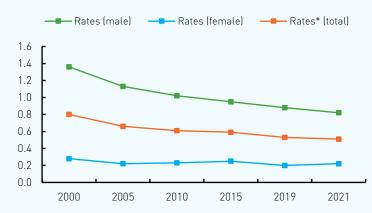
National coverage Sub-national with extensive coverage Sub-national levels with limited coverage Not implemented

- Don't know / did not provide

SHARE OF DROWNING DEATHS BY AGE GROUP AND SEX



RATE OF DROWNING DEATHS OVER TIME



* Rate = age standardized death rate

JAMAICA

REPORTED FATALITIES (YEAR)^a:

WHO ESTIMATED DROWNING FATALITIES (YEAR)^b: 20 (2021)

WHO ESTIMATED DEATH RATE PER 100 000 POPULATION (YEAR)^b:

- ^a Data from Economic & Social Survey Jamaica
- Data from WHO Global Health Estimates. Numbers of deaths have been rounded according to the following scheme: < 100 rounded to nearest 1; 100–999 rounded to nearest 10; 1000–9999 rounded to nearest 100; and > 10 000 rounded to nearest 1000.

GOVERNANCE AND COORDINATION

| NATIONAL FOCAL POINT FOR DROWNING PREVENTION | \checkmark |
|--|--------------|
| NATIONAL DROWNING PREVENTION STRATEGY | × |
| NATIONAL COORDINATION MECHANISM FOR DROWNING PREVENTION | × |

GOVERNMENT SECTORS CONTRIBUTING TO DROWNING PREVENTION:

Health | Police | Maritime Safety | Disaster Risk Reduction | Environment / Climate | Sport and Leisure | Education | Tourism | Military / Coastguard | Fisheries | Jamaica Fire Brigade | Parish Council | Ports (air and sea)

NON-GOVERNMENT SECTORS CONTRIBUTING TO DROWNING PREVENTION:

Lifesaving organizations \mid Swimming associations \mid Search and rescue organizations \mid Fisher associations

| POPULATION ^c | 1 | INCOME GROUP ^d |
|--------------------------------|---|---------------------------|
| 2 839 786 | | Upper middle income |

GROSS NATIONAL INCOME PER CAPITA 6 150

UN World Population Prospects (2023)

^d World Bank Income Groups

DATA

27 (2018)

0.7 (2021)

DROWNING DEATHS CAPTURED IN VITAL REGISTRY SYSTEM MOST DETAILED NATIONAL DATA SOURCE CAPTURES:

| Age of victim | \checkmark | Sex of victim | \checkmark |
|--------------------|--------------|------------------------------|--------------|
| Type of water body | ✓ | Activity at time of drowning | \checkmark |

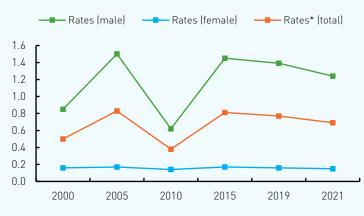
INTERVENTIONS

| Daycare services provided for pre-school children | |
|---|--|
| Swimming and water safety included in school curriculum | |
| Barriers installed to limit access to water | |
| Lifeguards present at public swimming venues | |
| Rescue and resuscitation training programmes available | |
| Operational search and rescue service present | |
| Free weather alerts available | |
| Operational disaster warning systems | |
| Community resilience for managing flood risk exists | |
| Community disaster resilience programs exist which specify drowning | |

POLICY AND LEGISLATION

| Policy for disaster risk management which specifies drowning | NO |
|---|----------|
| Legislation for fencing around private swimming pools | NO |
| Legislation for fencing around public swimming pools | NATIONAL |
| Legislation to ensure safety of domestic passenger water transport | NATIONAL |
| Legislation mandating lifejacket use when boating | NATIONAL |
| Regulations preventing alcohol consumption and/or sales near public waterbodies | NO |

RATE OF DROWNING DEATHS OVER TIME



* Rate = age standardized death rate

Source: Global Health Estimates Data, 2000-2021

AWARENESS RAISING

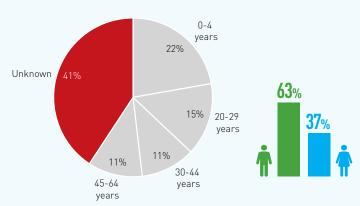
Drowning prevention mass media campaigns

Campaigns on child safety

Campaigns highlighting the dangers of consuming alcohol before or during aquatic activities

National coverage Sub-national with extensive coverage Sub-national levels with limited coverage Not implemented

Don't know / did not provide



JAPAN

REPORTED FATALITIES (YEAR)^a:

8 673 (2021)

5.8 (2021)

WHO ESTIMATED DROWNING FATALITIES (YEAR)^b: 7 300 (2021)

WHO ESTIMATED DEATH RATE PER 100 000 POPULATION (YEAR)^b:

^a Data from Vital Statistics of Japan

Data from WHO Global Health Estimates. Numbers of deaths have been rounded according to the following scheme: < 100 rounded to nearest 1; 100–999 rounded to nearest 10; 1000–9999 rounded to nearest 100; and > 10 000 rounded to nearest 1000.

GOVERNANCE AND COORDINATION

NATIONAL FOCAL POINT FOR DROWNING PREVENTION NATIONAL DROWNING PREVENTION STRATEGY NATIONAL COORDINATION MECHANISM FOR **DROWNING PREVENTION**

GOVERNMENT SECTORS CONTRIBUTING TO DROWNING PREVENTION: Transport | Maritime Safety

NON-GOVERNMENT SECTORS CONTRIBUTING TO DROWNING PREVENTION:

Lifesaving organizations

| POLICY AND LEGISLATION | |
|---|----------|
| Policy for disaster risk management which specifies drowning | NATIONAL |
| Legislation for fencing around private swimming pools | NO |
| Legislation for fencing around public swimming pools | NO |
| Legislation to ensure safety of domestic passenger water transport | NATIONAL |
| Legislation mandating lifejacket use when boating | NATIONAL |
| Regulations preventing alcohol consumption and/or sales near public waterbodies | NO |

POPULATION^c **INCOME GROUP**^d 124 370 947 High income

39 030

GROSS NATIONAL INCOME PER CAPITA

^c UN World Population Prospects (2023)

^d World Bank Income Groups

DATA

DROWNING DEATHS CAPTURED IN VITAL REGISTRY SYSTEM MOST DETAILED NATIONAL DATA SOURCE CAPTURES:

| Age of victim | \checkmark | Sex of victim | \checkmark |
|--------------------|--------------|------------------------------|--------------|
| Type of water body | ✓ | Activity at time of drowning | \checkmark |

INTERVENTIONS

| Daycare services provided for pre-school children | |
|---|--|
| Swimming and water safety included in school curriculum | |
| Barriers installed to limit access to water | |
| Lifeguards present at public swimming venues | |
| Rescue and resuscitation training programmes available | |
| Operational search and rescue service present | |
| Free weather alerts available | |
| Operational disaster warning systems | |
| Community resilience for managing flood risk exists | |
| | |

Community disaster resilience programs exist which specify drowning

AWARENESS RAISING

Drowning prevention mass media campaigns

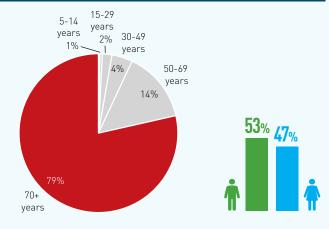
Campaigns on child safety

Campaigns highlighting the dangers of consuming alcohol before or during aquatic activities

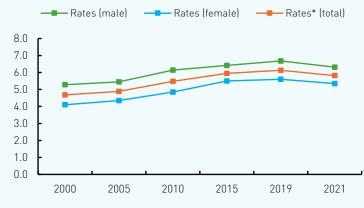
National coverage Sub-national with extensive coverage Sub-national levels with limited coverage Not implemented

Don't know / did not provide

SHARE OF DROWNING DEATHS BY AGE GROUP AND SEX



RATE OF DROWNING DEATHS OVER TIME



* Rate = age standardized death rate

JORDAN

REPORTED FATALITIES (YEAR)^a:

WHO ESTIMATED DROWNING FATALITIES (YEAR)^b: 66 (2021)

WHO ESTIMATED DEATH RATE PER 100 000 POPULATION (YEAR)^b:

- ^a Data from Directorate of General Security
- ^b Data from WHO Global Health Estimates. Numbers of deaths have been rounded according to the following scheme: < 100 rounded to nearest 1; 100–999 rounded to nearest 10; 1000–9999 rounded to nearest 100; and > 10 000 rounded to nearest 1000.

GOVERNANCE AND COORDINATION

| NATIONAL FOCAL POINT FOR DROWNING PREVENTION | \checkmark |
|--|--------------|
| NATIONAL DROWNING PREVENTION STRATEGY | \checkmark |
| NATIONAL COORDINATION MECHANISM FOR DROWNING PREVENTION | \checkmark |

GOVERNMENT SECTORS CONTRIBUTING TO DROWNING PREVENTION:

Health | Police | Transport | Maritime Safety | Disaster Risk Reduction | Environment / Climate | Education | Tourism | Military / Coastguard | Ministry of local governance and municipalities | Ministry of Water and Irrigation | Ministry of Agriculture

NON-GOVERNMENT SECTORS CONTRIBUTING TO DROWNING PREVENTION:

Lifesaving organizations | Swimming associations | Research organizations | Fisher associations

| POLICY AND LEGISLATION | |
|---|----------|
| Policy for disaster risk management which specifies drowning | NATIONAL |
| Legislation for fencing around private swimming pools | NATIONAL |
| Legislation for fencing around public swimming pools | NO |
| Legislation to ensure safety of domestic passenger water transport | NATIONAL |
| Legislation mandating lifejacket use when boating | NATIONAL |
| Regulations preventing alcohol consumption and/or sales near public waterbodies | NATIONAL |

RATE OF DROWNING DEATHS OVER TIME



* Rate = age standardized death rate

Source: Global Health Estimates Data, 2000–2021

POPULATION^c INC 11 439 213 Low incc

S INCOME GROUP Lower middle income GROSS NATIONAL INCOME PER CAPITA 4 460

UN World Population Prospects (2023)

^d World Bank Income Groups

DATA

76 (2022)

0.6 (2021)

DROWNING DEATHS CAPTURED IN VITAL REGISTRY SYSTEM MOST DETAILED NATIONAL DATA SOURCE CAPTURES:

| Age of victim | Sex of victim | \checkmark |
|--------------------|------------------------------|--------------|
| Type of water body | Activity at time of drowning | \checkmark |

INTERVENTIONS

| Daycare services provided for pre-school children | |
|---|--|
| Swimming and water safety included in school curriculum | |
| Barriers installed to limit access to water | |
| Lifeguards present at public swimming venues | |
| Rescue and resuscitation training programmes available | |
| Operational search and rescue service present | |
| Free weather alerts available | |
| Operational disaster warning systems | |
| Community resilience for managing flood risk exists | |
| Community disaster resilience programs exist which specify drowning | |

AWARENESS RAISING

Drowning prevention mass media campaigns

Campaigns on child safety

Campaigns highlighting the dangers of consuming alcohol before or during aquatic activities

National coverage
 Sub-national with extensive coverage
 Sub-national levels with limited coverage
 Not implemented
 Don't know / did not provide

SHARE OF DROWNING DEATHS BY AGE GROUP AND SEX

No data

KAZAKHSTAN

REPORTED FATALITIES (YEAR)^a:

205 (2023)

3.0 (2021)

 \checkmark \checkmark

 \checkmark

WHO ESTIMATED DROWNING FATALITIES (YEAR)*: 600 (2021)

WHO ESTIMATED DEATH RATE PER 100 000 POPULATION (YEAR)^b:

- ^a Data from Emergency Hotline
- Data from WHO Global Health Estimates. Numbers of deaths have been rounded according to the following scheme: < 100 rounded to nearest 1; 100–999 rounded to nearest 10; 1000–9999 rounded to nearest 100; and > 10 000 rounded to nearest 1000.

GOVERNANCE AND COORDINATION

| NATIONAL FOCAL POINT FOR DROWNING PREVENTION | |
|--|--|
| NATIONAL DROWNING PREVENTION STRATEGY | |
| NATIONAL COORDINATION MECHANISM FOR | |

GOVERNMENT SECTORS CONTRIBUTING TO DROWNING PREVENTION:

Health | Police | Transport | Sport and Leisure | Education | Military / Coastguard | Fisheries | Ministry of Emergency Situations | Local Executive Authorities

NON-GOVERNMENT SECTORS CONTRIBUTING TO DROWNING **PREVENTION:**

Lifesaving organizations | Search and rescue organizations

POLICY AND LEGISLATION Policy for disaster risk management which specifies

| drowning | |
|---|----------|
| Legislation for fencing around private swimming pools | NO |
| Legislation for fencing around public swimming pools | NO |
| Legislation to ensure safety of domestic passenger water transport | NATIONAL |
| Legislation mandating lifejacket use when boating | NATIONAL |
| Regulations preventing alcohol consumption and/or sales near public waterbodies | NATIONAL |

POPULATION^c 20 330 104

INCOME GROUP^d Upper middle income

GROSS NATIONAL INCOME PER CAPITA 10 940

UN World Population Prospects (2023)

^d World Bank Income Groups

DATA

DROWNING DEATHS CAPTURED IN VITAL REGISTRY SYSTEM MOST DETAILED NATIONAL DATA SOURCE CAPTURES:

| Age of victim | \checkmark | Sex of victim | \checkmark |
|--------------------|--------------|------------------------------|--------------|
| Type of water body | ✓ | Activity at time of drowning | \checkmark |

INTERVENTIONS

| Daycare services provided for pre-school children |
|---|
| Swimming and water safety included in school curriculum |
| Barriers installed to limit access to water |
| Lifeguards present at public swimming venues |
| Rescue and resuscitation training programmes available |
| Operational search and rescue service present |
| Free weather alerts available |
| Operational disaster warning systems |
| Community resilience for managing flood risk exists |
| |

Community disaster resilience programs exist which specify drowning

AWARENESS RAISING

Drowning prevention mass media campaigns

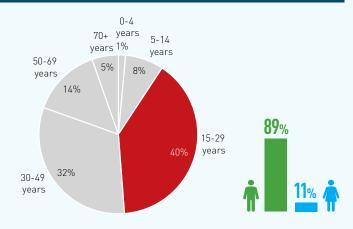
Campaigns on child safety

Campaigns highlighting the dangers of consuming alcohol before or during aquatic activities

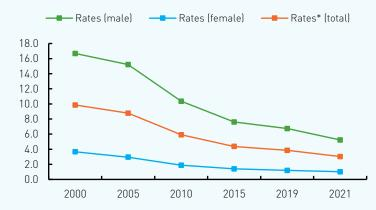
National coverage Sub-national with extensive coverage Sub-national levels with limited coverage Not implemented

Don't know / did not provide

SHARE OF DROWNING DEATHS BY AGE GROUP AND SEX



RATE OF DROWNING DEATHS OVER TIME



* Rate = age standardized death rate

KENYA

REPORTED FATALITIES (YEAR)^a:

896 (2022)

2.9 (2021)

WHO ESTIMATED DROWNING FATALITIES (YEAR)^b: 1 500 (2021)

WHO ESTIMATED DEATH RATE PER 100 000 POPULATION (YEAR)^b:

Data from Civil Registration System

Data from WHO Global Health Estimates. Numbers of deaths have been rounded according to the following scheme: < 100 rounded to nearest 1; 100–999 rounded to nearest 10; 1000–9999 rounded to nearest 100; and > 10 000 rounded to nearest 1000.

GOVERNANCE AND COORDINATION

| NATIONAL FOCAL POINT FOR DROWNING PREVENTION | \checkmark |
|--|--------------|
| NATIONAL DROWNING PREVENTION STRATEGY | × |
| NATIONAL COORDINATION MECHANISM FOR DROWNING PREVENTION | \checkmark |

GOVERNMENT SECTORS CONTRIBUTING TO DROWNING PREVENTION:

Health | Police | Transport | Maritime Safety | Disaster Risk Reduction | Environment / Climate | Sport and Leisure | Education | Tourism | Military / Coastguard | Kenya Bureau of Standards | State Department of Public Works

NON-GOVERNMENT SECTORS CONTRIBUTING TO DROWNING **PREVENTION:**

Lifesaving organizations | Swimming associations | Search and rescue organizations | Fisher associations

| | income |
|---|---|
| 1 | ^c UN World Population Prospects (2023) |

POPULATION^c

55 339 003

^d World Bank Income Groups

INCOME GROUP^d

Lower middle

DATA

DROWNING DEATHS CAPTURED IN VITAL REGISTRY SYSTEM MOST DETAILED NATIONAL DATA SOURCE CAPTURES:

| Age of victim | \checkmark | Sex of victim | \checkmark |
|--------------------|--------------|------------------------------|--------------|
| Type of water body | ✓ | Activity at time of drowning | \checkmark |

2 1 1 0

INTERVENTIONS

| Daycare services provided for pre-school children | |
|---|--|
| Swimming and water safety included in school curriculum | |
| Barriers installed to limit access to water | |
| Lifeguards present at public swimming venues | |
| Rescue and resuscitation training programmes available | |
| Operational search and rescue service present | |
| Free weather alerts available | |
| Operational disaster warning systems | |
| Community resilience for managing flood risk exists | |
| Community disaster resilience programs exist which specify drowning | |

POLICY AND LEGISLATION

| Policy for disaster risk management which specifies drowning | NO |
|---|----------|
| Legislation for fencing around private swimming pools | NO |
| Legislation for fencing around public swimming pools | NO |
| Legislation to ensure safety of domestic passenger water transport | NATIONAL |
| Legislation mandating lifejacket use when boating | NATIONAL |
| Regulations preventing alcohol consumption and/or sales near public waterbodies | NO |

AWARENESS RAISING

Drowning prevention mass media campaigns

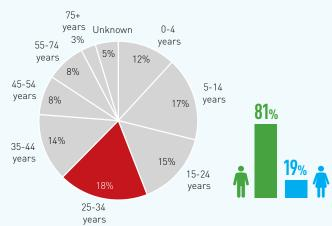
Campaigns on child safety

Campaigns highlighting the dangers of consuming alcohol before or during aquatic activities

National coverage Sub-national with extensive coverage Sub-national levels with limited coverage Not implemented

Don't know / did not provide

SHARE OF DROWNING DEATHS BY AGE GROUP AND SEX



RATE OF DROWNING DEATHS OVER TIME



* Rate = age standardized death rate

Source: Global Health Estimates Data, 2000-2021

GROSS NATIONAL INCOME PER CAPITA

KUWAIT

REPORTED FATALITIES (YEAR)^a:

WHO ESTIMATED DROWNING FATALITIES (YEAR)^b: 27 (2021)

WHO ESTIMATED DEATH RATE PER 100 000 POPULATION (YEAR)^b:

- ^a Data from National Centre for Health
- ^b Data from WHO Global Health Estimates. Numbers of deaths have been rounded according to the following scheme: < 100 rounded to nearest 1; 100–999 rounded to nearest 10; 1000–9999 rounded to nearest 100; and > 10 000 rounded to nearest 1000.

GOVERNANCE AND COORDINATION

| NATIONAL FOCAL POINT FOR DROWNING PREVENTION | \checkmark |
|--|--------------|
| NATIONAL DROWNING PREVENTION STRATEGY | × |
| NATIONAL COORDINATION MECHANISM FOR DROWNING PREVENTION | \checkmark |

GOVERNMENT SECTORS CONTRIBUTING TO DROWNING PREVENTION: Health | Police | Education | Tourism | Military / Coastguard | General fire force

NON-GOVERNMENT SECTORS CONTRIBUTING TO DROWNING PREVENTION:

Lifesaving organizations | Search and rescue organizations

| POPULATION ^c | INCOME GROUP |
|--------------------------------|--------------|
| 4 838 782 | High income |

GROSS NATIONAL INCOME PER CAPITA 46 140

^c UN World Population Prospects (2023)

^d World Bank Income Groups

DATA

27 (2021)

0.5 (2021)

DROWNING DEATHS CAPTURED IN VITAL REGISTRY SYSTEM MOST DETAILED NATIONAL DATA SOURCE CAPTURES:

| Age of victim | \checkmark | Sex of victim | \checkmark |
|--------------------|--------------|------------------------------|--------------|
| Type of water body | ✓ | Activity at time of drowning | \checkmark |

INTERVENTIONS Daycare services provided for pre-school children

| Daycare services provided for pre-school children |
|---|
| Swimming and water safety included in school curriculum |
| Barriers installed to limit access to water |
| Lifeguards present at public swimming venues |
| Rescue and resuscitation training programmes available |
| Operational search and rescue service present |
| Free weather alerts available |
| Operational disaster warning systems |
| Community resilience for managing flood risk exists |
| |

Community disaster resilience programs exist which specify drowning

POLICY AND LEGISLATION

| Policy for disaster risk management which specifies drowning | NATIONAL |
|---|------------|
| Legislation for fencing around private swimming pools | DON'T KNOW |
| Legislation for fencing around public swimming pools | NATIONAL |
| Legislation to ensure safety of domestic passenger water transport | NATIONAL |
| Legislation mandating lifejacket use when boating | NATIONAL |
| Regulations preventing alcohol consumption and/or sales near public waterbodies | NATIONAL |

AWARENESS RAISING

Drowning prevention mass media campaigns

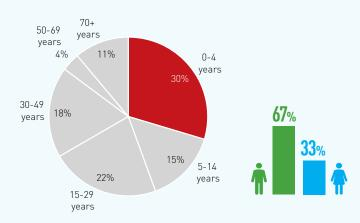
Campaigns on child safety

Campaigns highlighting the dangers of consuming alcohol before or during aquatic activities

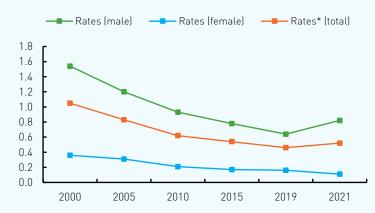
National coverage Sub-national with extensive coverage

- Sub-national levels with limited coverage
- Not implemented
- Don't know / did not provide

SHARE OF DROWNING DEATHS BY AGE GROUP AND SEX



RATE OF DROWNING DEATHS OVER TIME



* Rate = age standardized death rate

KYRGYZSTAN

REPORTED FATALITIES (YEAR)^a:

WHO ESTIMATED DROWNING FATALITIES (YEAR)^b: 180 (2021)

WHO ESTIMATED DEATH RATE PER 100 000 POPULATION (YEAR)^b:

- ^a Data from Ministry of Emergency Situations
- ^b Data from WHO Global Health Estimates. Numbers of deaths have been rounded according to the following scheme: < 100 rounded to nearest 1; 100–999 rounded to nearest 10; 1000–9999 rounded to nearest 100; and > 10 000 rounded to nearest 1000.

GOVERNANCE AND COORDINATION

| NATIONAL FOCAL POINT FOR DROWNING PREVENTION | \checkmark |
|--|--------------|
| NATIONAL DROWNING PREVENTION STRATEGY | \checkmark |
| NATIONAL COORDINATION MECHANISM FOR | X |

GOVERNMENT SECTORS CONTRIBUTING TO DROWNING PREVENTION:

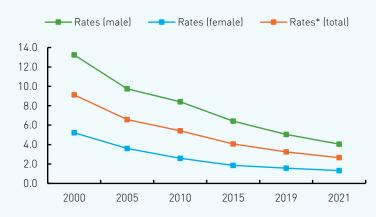
Health | Police | Transport | Maritime Safety | Disaster Risk Reduction | Environment / Climate | Sport and Leisure | Education | Tourism | Military / Coastguard | Fisheries

NON-GOVERNMENT SECTORS CONTRIBUTING TO DROWNING PREVENTION:

Lifesaving organizations | Swimming associations | Research organizations | Search and rescue organizations | Fisher associations

| POLICY AND LEGISLATION | |
|---|----|
| Policy for disaster risk management which specifies drowning | NO |
| Legislation for fencing around private swimming pools | NO |
| Legislation for fencing around public swimming pools | NO |
| Legislation to ensure safety of domestic passenger water transport | NO |
| Legislation mandating lifejacket use when boating | NO |
| Regulations preventing alcohol consumption and/or sales near public waterbodies | NO |

RATE OF DROWNING DEATHS OVER TIME



* Rate = age standardized death rate

Source: Global Health Estimates Data, 2000-2021

 POPULATION^c
 INCOME GROUP^d

 7 073 516
 Lower middle income

GROSS NATIONAL INCOME PER CAPITA 1 700

UN World Population Prospects (2023)

^d World Bank Income Groups

DATA

103 (2023)

2.6 (2021)

DROWNING DEATHS CAPTURED IN VITAL REGISTRY SYSTEM MOST DETAILED NATIONAL DATA SOURCE CAPTURES:

| Age of victim | \checkmark | Sex of victim | \checkmark |
|--------------------|--------------|------------------------------|--------------|
| Type of water body | ✓ | Activity at time of drowning | \checkmark |

INTERVENTIONS

| Daycare services provided for pre-school children | |
|---|--|
| Swimming and water safety included in school curriculum | |
| Barriers installed to limit access to water | |
| Lifeguards present at public swimming venues | |
| Rescue and resuscitation training programmes available | |
| Operational search and rescue service present | |
| Free weather alerts available | |
| Operational disaster warning systems | |
| Community resilience for managing flood risk exists | |
| Community disaster resilience programs exist which specify drowning | |

AWARENESS RAISING

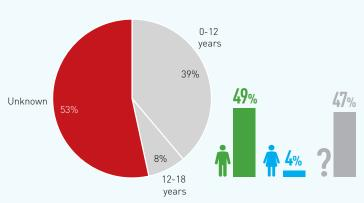
Drowning prevention mass media campaigns

Campaigns on child safety

Campaigns highlighting the dangers of consuming alcohol before or during aquatic activities

National coverage
 Sub-national with extensive coverage
 Sub-national levels with limited coverage
 Not implemented
 Don't know / did not provide

SHARE OF DROWNING DEATHS BY AGE GROUP AND SEX



164

Source: Ministry of Emergency Situations (2023)

LAO PEOPLE'S DEMOCRATIC REPUBLIC

| REPORTED FATALITIES (YEAR) ^a : | No data |
|---|------------|
| WHO ESTIMATED DROWNING FATALITIES (YEAR) ^b : | 570 (2021) |
| WHO ESTIMATED DEATH RATE PER 100 000 POPULATION (YEAR) ¹⁰ : | 7.7 (2021) |

^a No data

^b Data from WHO Global Health Estimates. Numbers of deaths have been rounded according to the following scheme: < 100 rounded to nearest 1; 100–999 rounded to nearest 10; 1000–9999 rounded to nearest 100; and > 10 000 rounded to nearest 1000.

GOVERNANCE AND COORDINATION

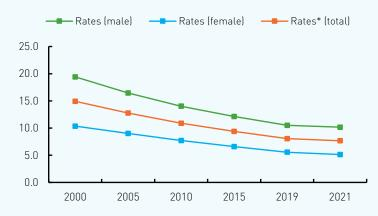
| NATIONAL FOCAL POINT FOR DROWNING PREVENTION | X |
|--|---|
| NATIONAL DROWNING PREVENTION STRATEGY | × |
| NATIONAL COORDINATION MECHANISM FOR DROWNING PREVENTION | × |

GOVERNMENT SECTORS CONTRIBUTING TO DROWNING PREVENTION: Health | Police | Transport | Maritime Safety | Disaster Risk Reduction | Education | Tourism | Meteorology Department | Ministry of National Defense | Ministry of Labor and Social Welfare | Ministry of Information, Culture and Tourism

NON-GOVERNMENT SECTORS CONTRIBUTING TO DROWNING PREVENTION:

| POLICY AND LEGISLATION | |
|---|--------------|
| Policy for disaster risk management which specifies drowning | NO |
| Legislation for fencing around private swimming pools | NO |
| Legislation for fencing around public swimming pools | NO |
| Legislation to ensure safety of domestic passenger water transport | NO |
| Legislation mandating lifejacket use when boating | SUB-NATIONAL |
| Regulations preventing alcohol consumption and/or sales near public waterbodies | NO |

RATE OF DROWNING DEATHS OVER TIME



 POPULATION^c
 INCOME GROUP^d

 7 664 993
 Lower middle income

GROSS NATIONAL INCOME PER CAPITA 2 120

UN World Population Prospects (2023)

^d World Bank Income Groups

DATA

DROWNING DEATHS CAPTURED IN VITAL REGISTRY SYSTEM XOST DETAILED NATIONAL DATA SOURCE CAPTURES:

| Age of victim | \checkmark | Sex of victim | \checkmark |
|--------------------|--------------|------------------------------|--------------|
| Type of water body | ✓ | Activity at time of drowning | \checkmark |

INTERVENTIONS

| Daycare services provided for pre-school children |
|---|
| Swimming and water safety included in school curriculum |
| Barriers installed to limit access to water |
| Lifeguards present at public swimming venues |
| Rescue and resuscitation training programmes available |
| Operational search and rescue service present |
| Free weather alerts available |
| Operational disaster warning systems |
| Community resilience for managing flood risk exists |
| |

Community disaster resilience programs exist which specify drowning

AWARENESS RAISING

Drowning prevention mass media campaigns

Campaigns on child safety

Campaigns highlighting the dangers of consuming alcohol before or during aquatic activities

National coverage
Sub-national with extensive coverage
Sub-national levels with limited coverage
Not implemented
Don't know / did not provide

SHARE OF DROWNING DEATHS BY AGE GROUP AND SEX

No data

* Rate = age standardized death rate

LATVIA

REPORTED FATALITIES (YEAR)^a:

WHO ESTIMATED DROWNING FATALITIES (YEAR)*: 130 (2021)

WHO ESTIMATED DEATH RATE PER 100 000 POPULATION (YEAR)^b:

Data from Casues of Death Database

Data from WHO Global Health Estimates. Numbers of deaths have been rounded according to the following scheme: < 100 rounded to nearest 1; 100–999 rounded to nearest 10; 1000–9999 rounded to nearest 100; and > 10 000 rounded to nearest 1000.

GOVERNANCE AND COORDINATION

| NATIONAL FOCAL POINT FOR DROWNING PREVENTION | X |
|--|--------------|
| NATIONAL DROWNING PREVENTION STRATEGY | \checkmark |
| NATIONAL COORDINATION MECHANISM FOR DROWNING PREVENTION | X |

GOVERNMENT SECTORS CONTRIBUTING TO DROWNING PREVENTION: Health | Police | Maritime Safety | Sport and Leisure | Education | Military / Coastguard

NON-GOVERNMENT SECTORS CONTRIBUTING TO DROWNING **PREVENTION:**

Lifesaving organizations | Swimming associations | Search and rescue organizations

| POPULATION ^c | INCOME GROUP |
|--------------------------------|--------------|
| 1 882 396 | High income |

GROSS NATIONAL INCOME PER CAPITA 21 970

UN World Population Prospects (2023)

^d World Bank Income Groups

DATA

99 (2022)

6.9 (2021)

DROWNING DEATHS CAPTURED IN VITAL REGISTRY SYSTEM X MOST DETAILED NATIONAL DATA SOURCE CAPTURES:

| Age of victim | \checkmark | Sex of victim | \checkmark |
|--------------------|--------------|------------------------------|--------------|
| Type of water body | ✓ | Activity at time of drowning | \checkmark |

INTERVENTIONS Daycare services provided for pre-school children

AWARENESS RAISING

Campaigns on child safety

National coverage

Not implemented

Don't know / did not provide

before or during aquatic activities

Drowning prevention mass media campaigns

Sub-national with extensive coverage Sub-national levels with limited coverage

Campaigns highlighting the dangers of consuming alcohol

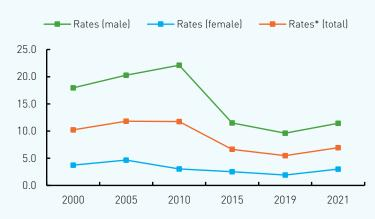
Swimming and water safety included in school curriculum Barriers installed to limit access to water Lifeguards present at public swimming venues Rescue and resuscitation training programmes available Operational search and rescue service present Free weather alerts available Operational disaster warning systems Community resilience for managing flood risk exists

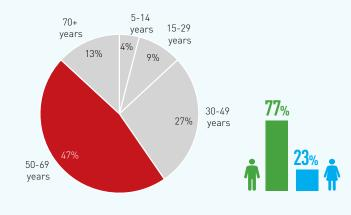
Community disaster resilience programs exist which specify drowning

POLICY AND LEGISLATION

| Policy for disaster risk management which specifies drowning | NO |
|---|----------|
| Legislation for fencing around private swimming pools | NO |
| Legislation for fencing around public swimming pools | NO |
| Legislation to ensure safety of domestic passenger water transport | NATIONAL |
| Legislation mandating lifejacket use when boating | NATIONAL |
| Regulations preventing alcohol consumption and/or sales near public waterbodies | NO |

RATE OF DROWNING DEATHS OVER TIME





SHARE OF DROWNING DEATHS BY AGE GROUP AND SEX

* Rate = age standardized death rate

LEBANON

67 (2022) **REPORTED FATALITIES (YEAR)^a:**

WHO ESTIMATED DROWNING FATALITIES (YEAR)*: 34 (2021)

WHO ESTIMATED DEATH RATE PER 100 000 POPULATION (YEAR)^b:

- ^a Data from Lebanon Police Department
- Data from WHO Global Health Estimates. Numbers of deaths have been rounded according to the following scheme: < 100 rounded to nearest 1; 100–999 rounded to nearest 10; 1000–9999 rounded to nearest 100; and > 10 000 rounded to nearest 1000.

GOVERNANCE AND COORDINATION

| NATIONAL FOCAL POINT FOR DROWNING PREVENTION | X |
|--|---|
| NATIONAL DROWNING PREVENTION STRATEGY | X |
| NATIONAL COORDINATION MECHANISM FOR DROWNING PREVENTION | Σ |

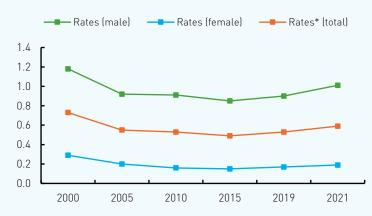
GOVERNMENT SECTORS CONTRIBUTING TO DROWNING PREVENTION: Health | Police | Maritime Safety | Tourism | Civil Defense | Internal Security Force

NON-GOVERNMENT SECTORS CONTRIBUTING TO DROWNING **PREVENTION:**

Lifesaving organizations | Swimming associations

| POLICY AND LEGISLATION | |
|---|----------|
| Policy for disaster risk management which specifies drowning | NO |
| Legislation for fencing around private swimming pools | NO |
| Legislation for fencing around public swimming pools | NO |
| Legislation to ensure safety of domestic passenger water transport | NATIONAL |
| Legislation mandating lifejacket use when boating | NO |
| Regulations preventing alcohol consumption and/or sales near public waterbodies | NO |

RATE OF DROWNING DEATHS OVER TIME



* Rate = age standardized death rate Source: Global Health Estimates Data, 2000-2021

POPULATION^c **INCOME GROUP^d** 5 773 493 Lower middle income

GROSS NATIONAL INCOME PER CAPITA 4 4 1 0

UN World Population Prospects (2023)

^d World Bank Income Groups

DATA

0.6 (2021)

DROWNING DEATHS CAPTURED IN VITAL REGISTRY SYSTEM MOST DETAILED NATIONAL DATA SOURCE CAPTURES:

| Age of victim | | Sex of victim | \checkmark |
|--------------------|--------------|------------------------------|--------------|
| Type of water body | \checkmark | Activity at time of drowning | \checkmark |

INTERVENTIONS Daycare services provided for pre-school children Swimming and water safety included in school curriculum

Barriers installed to limit access to water Lifeguards present at public swimming venues Rescue and resuscitation training programmes available Operational search and rescue service present Free weather alerts available Operational disaster warning systems Community resilience for managing flood risk exists

Community disaster resilience programs exist which specify drowning

AWARENESS RAISING

Drowning prevention mass media campaigns

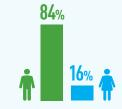
Campaigns on child safety

Campaigns highlighting the dangers of consuming alcohol before or during aquatic activities

National coverage Sub-national with extensive coverage Sub-national levels with limited coverage Not implemented

Don't know / did not provide

No data by age



LIBERIA

REPORTED FATALITIES (YEAR)^a:

5 (2022)

5.1 (2021)

WHO ESTIMATED DROWNING FATALITIES (YEAR)^b: 270 (2021)

WHO ESTIMATED DEATH RATE PER 100 000 POPULATION (YEAR)^b:

- ^a Data from Liberia Police Force
- ^b Data from WHO Global Health Estimates. Numbers of deaths have been rounded according to the following scheme: < 100 rounded to nearest 1; 100–999 rounded to nearest 10; 1000–9999 rounded to nearest 100; and > 10 000 rounded to nearest 1000.

GOVERNANCE AND COORDINATION

| NATIONAL FOCAL POINT FOR DROWNING PREVENTION | X |
|--|---|
| NATIONAL DROWNING PREVENTION STRATEGY | X |
| NATIONAL COORDINATION MECHANISM FOR DROWNING PREVENTION | X |

GOVERNMENT SECTORS CONTRIBUTING TO DROWNING PREVENTION: Police | Maritime Safety | Disaster Risk Reduction | Military / Coastguard | Fisheries

NON-GOVERNMENT SECTORS CONTRIBUTING TO DROWNING PREVENTION:

Lifesaving organizations

near public waterbodies

POLICY AND LEGISLATION Policy for disaster risk management which specifies
drowning DON'T KNOW Legislation for fencing around private swimming pools NO Legislation for fencing around public swimming pools NO Legislation to ensure safety of domestic passenger
water transport NATIONAL Legislation mandating lifejacket use when boating NATIONAL Regulations preventing alcohol consumption and/or sales NO

POPULATIONINCOME GROUP5 493 031Low income

GROSS NATIONAL INCOME PER CAPITA 730

UN World Population Prospects (2023)

^d World Bank Income Groups

DATA

DROWNING DEATHS CAPTURED IN VITAL REGISTRY SYSTEM MOST DETAILED NATIONAL DATA SOURCE CAPTURES:

| Age of victim | \checkmark | Sex of victim | \checkmark |
|--------------------|--------------|------------------------------|--------------|
| Type of water body | ✓ | Activity at time of drowning | \checkmark |

INTERVENTIONS Daycare services provided for pre-school children Swimming and water safety included in school curriculum Barriers installed to limit access to water

Lifeguards present at public swimming venues

Rescue and resuscitation training programmes available

Free weather alerts available

Operational disaster warning systems

Operational search and rescue service present

Community resilience for managing flood risk exists

Community disaster resilience programs exist which specify drowning

AWARENESS RAISING

Drowning prevention mass media campaigns

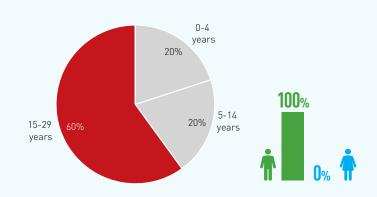
Campaigns on child safety

Campaigns highlighting the dangers of consuming alcohol before or during aquatic activities

National coverage Sub-national with extensive coverage Sub-national levels with limited coverage Not implemented

Don't know / did not provide

SHARE OF DROWNING DEATHS BY AGE GROUP AND SEX



RATE OF DROWNING DEATHS OVER TIME



* Rate = age standardized death rate

LITHUANIA

REPORTED FATALITIES (YEAR)*:

WHO ESTIMATED DROWNING FATALITIES (YEAR)^b: 160 (2021)

WHO ESTIMATED DEATH RATE PER 100 000 POPULATION (YEAR)^b:

^a Data from Causes of Death Register

^b Data from WHO Global Health Estimates. Numbers of deaths have been rounded according to the following scheme: < 100 rounded to nearest 1; 100–999 rounded to nearest 10; 1000–9999 rounded to nearest 100; and > 10 000 rounded to nearest 1000.

GOVERNANCE AND COORDINATION

| NATIONAL FOCAL POINT FOR DROWNING PREVENTION | \checkmark |
|--|--------------|
| NATIONAL DROWNING PREVENTION STRATEGY | \checkmark |
| NATIONAL COORDINATION MECHANISM FOR DROWNING PREVENTION | X |

GOVERNMENT SECTORS CONTRIBUTING TO DROWNING PREVENTION: Health | Police | Transport | Disaster Risk Reduction | Environment / Climate | Sport and Leisure | Education

NON-GOVERNMENT SECTORS CONTRIBUTING TO DROWNING PREVENTION:

Lifesaving organizations \mid Swimming associations \mid Search and rescue organizations

| POPULATION ^c | INCOME GROUP ^d |
|--------------------------------|---------------------------|
| 2 854 099 | High income |

GROSS NATIONAL INCOME PER CAPITA 24 820

^c UN World Population Prospects (2023)

^d World Bank Income Groups

DATA

149 (2022)

5.6 (2021)

DROWNING DEATHS CAPTURED IN VITAL REGISTRY SYSTEM MOST DETAILED NATIONAL DATA SOURCE CAPTURES:

| Age of victim | \checkmark | Sex of victim | \checkmark |
|--------------------|--------------|------------------------------|--------------|
| Type of water body | X | Activity at time of drowning | \checkmark |

INTERVENTIONS

| Daycare services provided for pre-school children |
|---|
| Swimming and water safety included in school curriculum |
| Barriers installed to limit access to water |
| Lifeguards present at public swimming venues |
| Rescue and resuscitation training programmes available |
| Operational search and rescue service present |
| Free weather alerts available |
| Operational disaster warning systems |
| Community resilience for managing flood risk exists |
| |

Community disaster resilience programs exist which specify drowning

POLICY AND LEGISLATION

| Policy for disaster risk management which specifies drowning | NATIONAL |
|---|----------|
| Legislation for fencing around private swimming pools | NO |
| Legislation for fencing around public swimming pools | NO |
| Legislation to ensure safety of domestic passenger water transport | NATIONAL |
| Legislation mandating lifejacket use when boating | NATIONAL |
| Regulations preventing alcohol consumption and/or sales near public waterbodies | NATIONAL |

AWARENESS RAISING

Drowning prevention mass media campaigns

Campaigns on child safety

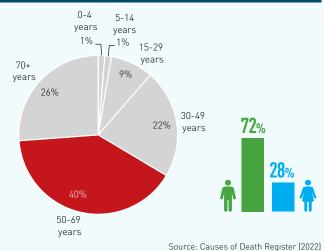
Campaigns highlighting the dangers of consuming alcohol before or during aquatic activities

National coverage Sub-national with extensive coverage Sub-national levels with limited coverage

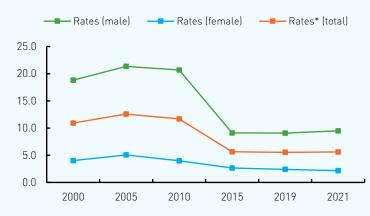
Not implemented

Don't know / did not provide

SHARE OF DROWNING DEATHS BY AGE GROUP AND SEX



RATE OF DROWNING DEATHS OVER TIME



* Rate = age standardized death rate

LUXEMBOURG

REPORTED FATALITIES (YEAR)^a: 1 (2021)

WHO ESTIMATED DROWNING FATALITIES (YEAR)^b: 2 (2021)

WHO ESTIMATED DEATH RATE PER

100 000 POPULATION (YEAR)^b:

^a Data from Register of Causes of Death
 ^b Data from WHO Global Health Estimates. Numbers of deaths have been rounded

according to the following scheme: < 100 rounded to nearest 1; 100–999 rounded to nearest 10; 1000–9999 rounded to nearest 100; and > 10 000 rounded to nearest 1000.

GOVERNANCE AND COORDINATION

| NATIONAL FOCAL POINT FOR DROWNING PREVENTION | X |
|--|--------------|
| NATIONAL DROWNING PREVENTION STRATEGY | X |
| NATIONAL COORDINATION MECHANISM FOR DROWNING PREVENTION | \checkmark |

GOVERNMENT SECTORS CONTRIBUTING TO DROWNING PREVENTION: Health | Police | Disaster Risk Reduction | Sport and Leisure | Education | Tourism | Military / Coastguard

NON-GOVERNMENT SECTORS CONTRIBUTING TO DROWNING PREVENTION:

Lifesaving organizations \mid Swimming associations \mid Search and rescue organizations

| ME GROUP |
|----------|
| income |
| |

GROSS NATIONAL INCOME PER CAPITA 88 370

UN World Population Prospects (2023)

^d World Bank Income Groups

DATA

0.2 (2021)

DROWNING DEATHS CAPTURED IN VITAL REGISTRY SYSTEM MOST DETAILED NATIONAL DATA SOURCE CAPTURES:

| Age of victim | | Sex of victim | \checkmark |
|--------------------|---|------------------------------|--------------|
| Type of water body | ✓ | Activity at time of drowning | \checkmark |

INTERVENTIONS Daycare services provided for pre-school children

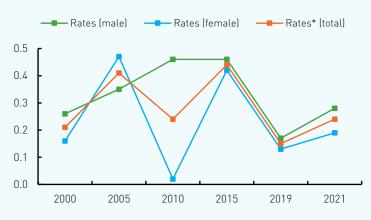
| Swimming and water safety included in school curriculum |
|---|
| Barriers installed to limit access to water |
| Lifeguards present at public swimming venues |
| Rescue and resuscitation training programmes available |
| Operational search and rescue service present |
| Free weather alerts available |
| Operational disaster warning systems |
| Community resilience for managing flood risk exists |
| |

Community disaster resilience programs exist which specify drowning

POLICY AND LEGISLATION

| Policy for disaster risk management which specifies drowning | NO |
|---|----------|
| Legislation for fencing around private swimming pools | NO |
| Legislation for fencing around public swimming pools | NO |
| Legislation to ensure safety of domestic passenger water transport | NATIONAL |
| Legislation mandating lifejacket use when boating | NATIONAL |
| Regulations preventing alcohol consumption and/or sales near public waterbodies | NATIONAL |

RATE OF DROWNING DEATHS OVER TIME



AWARENESS RAISING

Drowning prevention mass media campaigns

Campaigns on child safety

Campaigns highlighting the dangers of consuming alcohol before or during aquatic activities

National coverage Sub-national with extensive coverage Sub-national levels with limited coverage Not implemented

Don't know / did not provide

SHARE OF DROWNING DEATHS BY AGE GROUP AND SEX

No data by age



* Rate = age standardized death rate Source: Global Health Estimates Data, 2000–2021

MALAWI

REPORTED FATALITIES (YEAR)^a:

WHO ESTIMATED DROWNING FATALITIES (YEAR)^b: 870 (2021)

WHO ESTIMATED DEATH RATE PER 100 000 POPULATION (YEAR)^b:

a No data

^b Data from WHO Global Health Estimates. Numbers of deaths have been rounded according to the following scheme: < 100 rounded to nearest 1; 100–999 rounded to nearest 10; 1000–9999 rounded to nearest 100; and > 10 000 rounded to nearest 1000.

GOVERNANCE AND COORDINATION

| NATIONAL FOCAL POINT FOR DROWNING PREVENTION | X |
|--|---|
| NATIONAL DROWNING PREVENTION STRATEGY | X |
| NATIONAL COORDINATION MECHANISM FOR DROWNING PREVENTION | X |

GOVERNMENT SECTORS CONTRIBUTING TO DROWNING PREVENTION: Health | Transport | Maritime Safety | Disaster Risk Reduction | Environment

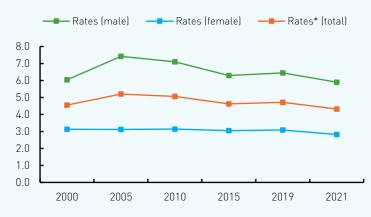
/ Climate | Education | Tourism | Military / Coastguard | Fisheries

NON-GOVERNMENT SECTORS CONTRIBUTING TO DROWNING PREVENTION:

Fisher associations

| POLICY AND LEGISLATION | |
|---|--------------|
| Policy for disaster risk management which specifies drowning | DON'T KNOW |
| Legislation for fencing around private swimming pools | NO |
| Legislation for fencing around public swimming pools | NO |
| Legislation to ensure safety of domestic passenger water transport | NATIONAL |
| Legislation mandating lifejacket use when boating | SUB-NATIONAL |
| Regulations preventing alcohol consumption and/or sales near public waterbodies | SUB-NATIONAL |

RATE OF DROWNING DEATHS OVER TIME



* Rate = age standardized death rate

Source: Global Health Estimates Data, 2000-2021

POPULATIONINCOME GROUPd21 104 482Low income

GROSS NATIONAL INCOME PER CAPITA

^c UN World Population Prospects (2023)

^d World Bank Income Groups

DATA

No data

4.3 (2021)

DROWNING DEATHS CAPTURED IN VITAL REGISTRY SYSTEM MOST DETAILED NATIONAL DATA SOURCE CAPTURES:

| Age of victim | × | Sex of victim | X |
|--------------------|---|------------------------------|---|
| Type of water body | × | Activity at time of drowning | X |

INTERVENTIONS

| Daycare services provided for pre-school children |
|---|
| Swimming and water safety included in school curriculum |
| Barriers installed to limit access to water |
| Lifeguards present at public swimming venues |
| Rescue and resuscitation training programmes available |
| Operational search and rescue service present |
| Free weather alerts available |
| Operational disaster warning systems |
| Community resilience for managing flood risk exists |
| |

Community disaster resilience programs exist which specify drowning

AWARENESS RAISING

Drowning prevention mass media campaigns

Campaigns on child safety

Campaigns highlighting the dangers of consuming alcohol before or during aquatic activities

National coverage Sub-national with extensive coverage Sub-national levels with limited coverage

Not implemented

Don't know / did not provide

SHARE OF DROWNING DEATHS BY AGE GROUP AND SEX

No data

MALAYSIA

REPORTED FATALITIES (YEAR):

WHO ESTIMATED DROWNING FATALITIES (YEAR)^a: 100 (2021)

WHO ESTIMATED DEATH RATE PER 100 000 POPULATION (YEAR)*:

^a Data from WHO Global Health Estimates. Numbers of deaths have been rounded according to the following scheme: < 100 rounded to nearest 1; 100–999 rounded to</p> nearest 10; 1000-9999 rounded to nearest 100; and ≥ 10 000 rounded to nearest 1000.

GOVERNANCE AND COORDINATION

| NATIONAL FOCAL POINT FOR DROWNING PREVENTION | \checkmark |
|--|--------------|
| NATIONAL DROWNING PREVENTION STRATEGY | X |
| NATIONAL COORDINATION MECHANISM FOR DROWNING PREVENTION | \checkmark |

GOVERNMENT SECTORS CONTRIBUTING TO DROWNING PREVENTION: Health | Maritime Safety | Disaster Risk Reduction | Environment / Climate

| Sport and Leisure | Education | Tourism | Military / Coastguard

NON-GOVERNMENT SECTORS CONTRIBUTING TO DROWNING **PREVENTION:**

Lifesaving organizations | Swimming associations | Research organizations

| POLICY AND LEGISLATION | |
|---|----------|
| Policy for disaster risk management which specifies drowning | NO |
| Legislation for fencing around private swimming pools | NO |
| Legislation for fencing around public swimming pools | NO |
| Legislation to ensure safety of domestic passenger water transport | NATIONAL |
| Legislation mandating lifejacket use when boating | NATIONAL |
| Regulations preventing alcohol consumption and/or sales near public waterbodies | NO |

POPULATION^b 35 126 298

INCOME GROUP^c Upper middle income

GROSS NATIONAL INCOME PER CAPITA 11 970

^b UN World Population Prospects (2023)

^c World Bank Income Groups

DATA

255 (2022)

2.8 (2021)

DROWNING DEATHS CAPTURED IN VITAL REGISTRY SYSTEM MOST DETAILED NATIONAL DATA SOURCE CAPTURES:

| Age of victim | Sex of victim | \checkmark |
|--------------------|------------------------------|--------------|
| Type of water body | Activity at time of drowning | \checkmark |

INTERVENTIONS المعالة.

| Daycare services provided for pre-school children |
|---|
| Swimming and water safety included in school curriculum |
| Barriers installed to limit access to water |
| Lifeguards present at public swimming venues |
| Rescue and resuscitation training programmes available |
| Operational search and rescue service present |
| Free weather alerts available |
| Operational disaster warning systems |
| Community resilience for managing flood risk exists |
| |

Community disaster resilience programs exist which specify drowning

AWARENESS RAISING

Drowning prevention mass media campaigns

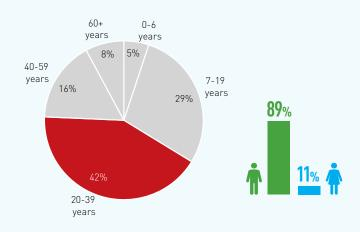
Campaigns on child safety

Campaigns highlighting the dangers of consuming alcohol before or during aquatic activities

National coverage Sub-national with extensive coverage Sub-national levels with limited coverage Not implemented

Don't know / did not provide

SHARE OF DROWNING DEATHS BY AGE GROUP AND SEX



RATE OF DROWNING DEATHS OVER TIME



* Rate = age standardized death rate

MALDIVES

23 (2022) **REPORTED FATALITIES (YEAR)^a:**

WHO ESTIMATED DROWNING FATALITIES (YEAR)*: 11 (2021)

WHO ESTIMATED DEATH RATE PER 100 000 POPULATION (YEAR)^b:

^a Data from Maldives Police Service

Data from WHO Global Health Estimates. Numbers of deaths have been rounded according to the following scheme: < 100 rounded to nearest 1; 100–999 rounded to nearest 10; 1000–9999 rounded to nearest 100; and > 10 000 rounded to nearest 1000.

GOVERNANCE AND COORDINATION

| NATIONAL FOCAL POINT FOR DROWNING PREVENTION | \checkmark |
|--|--------------|
| NATIONAL DROWNING PREVENTION STRATEGY | X |
| NATIONAL COORDINATION MECHANISM FOR DROWNING PREVENTION | X |

GOVERNMENT SECTORS CONTRIBUTING TO DROWNING PREVENTION:

Health | Police | Transport | Maritime Safety | Disaster Risk Reduction | Sport and Leisure | Education | Tourism | Military / Coastguard | Fisheries | Local councils

NON-GOVERNMENT SECTORS CONTRIBUTING TO DROWNING **PREVENTION:**

Lifesaving organizations | Swimming associations

POLICY AND LEGISLATION

| Policy for disaster risk management which specifies drowning | NO |
|---|----------|
| Legislation for fencing around private swimming pools | NO |
| Legislation for fencing around public swimming pools | NO |
| Legislation to ensure safety of domestic passenger water transport | NATIONAL |
| Legislation mandating lifejacket use when boating | NATIONAL |
| Regulations preventing alcohol consumption and/or sales near public waterbodies | NO |

RATE OF DROWNING DEATHS OVER TIME



* Rate = age standardized death rate

Source: Global Health Estimates Data, 2000-2021

POPULATION^c **INCOME GROUP**^d 525 994 Upper middle income

GROSS NATIONAL INCOME PER CAPITA 11 030

UN World Population Prospects (2023)

^d World Bank Income Groups

DATA

2.2 (2021)

DROWNING DEATHS CAPTURED IN VITAL REGISTRY SYSTEM MOST DETAILED NATIONAL DATA SOURCE CAPTURES:

| Age of victim | \checkmark | Sex of victim | \checkmark |
|--------------------|--------------|------------------------------|--------------|
| Type of water body | ✓ | Activity at time of drowning | \checkmark |

INTERVENTIONS

| Daycare services provided for pre-school children | |
|---|--|
| Swimming and water safety included in school curriculum | |
| Barriers installed to limit access to water | |
| Lifeguards present at public swimming venues | |
| Rescue and resuscitation training programmes available | |
| Operational search and rescue service present | |
| Free weather alerts available | |
| Operational disaster warning systems | |
| Community resilience for managing flood risk exists | |
| Community disaster resilience programs exist which specify drowning | |

AWARENESS RAISING

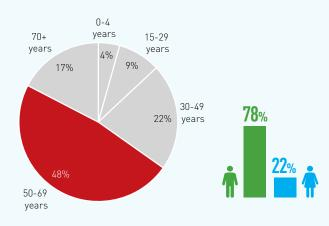
Drowning prevention mass media campaigns

Campaigns on child safety

Campaigns highlighting the dangers of consuming alcohol before or during aquatic activities

National coverage Sub-national with extensive coverage Sub-national levels with limited coverage Not implemented

Don't know / did not provide



REPORTED FATALITIES (YEAR)^a:

82 (2022)

9.1 (2021)

NATIONAL

NO

NO

NO

NO

SUB-NATIONAL

WHO ESTIMATED DROWNING FATALITIES (YEAR)^b: 2 100 (2021)

WHO ESTIMATED DEATH RATE PER 100 000 POPULATION (YEAR)^b:

^a Data from General Directorate of Civil Protection

^b Data from WHO Global Health Estimates. Numbers of deaths have been rounded according to the following scheme: < 100 rounded to nearest 1; 100–999 rounded to nearest 10; 1000–9999 rounded to nearest 100; and > 10 000 rounded to nearest 1000.

GOVERNANCE AND COORDINATION

| NATIONAL FOCAL POINT FOR DROWNING PREVENTION | X |
|--|--------------|
| NATIONAL DROWNING PREVENTION STRATEGY | × |
| NATIONAL COORDINATION MECHANISM FOR DROWNING PREVENTION | \checkmark |

GOVERNMENT SECTORS CONTRIBUTING TO DROWNING PREVENTION: Disaster Risk Reduction | Education

NON-GOVERNMENT SECTORS CONTRIBUTING TO DROWNING PREVENTION:

Search and rescue organizations | Fisher associations

Policy for disaster risk management which specifies

Legislation for fencing around private swimming pools

Legislation for fencing around **public** swimming pools

Legislation to ensure safety of domestic passenger

Legislation mandating lifejacket use when boating

Regulations preventing alcohol consumption and/or sales

POLICY AND LEGISLATION

drowning

water transport

near public waterbodies

| POPULATION ^c | INCOME GROUP |
|--------------------------------|--------------|
| 23 769 127 | Low income |

GROSS NATIONAL INCOME PER CAPITA 860

^c UN World Population Prospects (2023)

^d World Bank Income Groups

DATA

DROWNING DEATHS CAPTURED IN VITAL REGISTRY SYSTEM MOST DETAILED NATIONAL DATA SOURCE CAPTURES:

| Age of victim | \checkmark | Sex of victim | \checkmark |
|--------------------|--------------|------------------------------|--------------|
| Type of water body | | Activity at time of drowning | \checkmark |

INTERVENTIONS

| Daycare services provided for pre-school children |
|---|
| Swimming and water safety included in school curriculum |
| Barriers installed to limit access to water |
| Lifeguards present at public swimming venues |
| Rescue and resuscitation training programmes available |
| Operational search and rescue service present |
| Free weather alerts available |
| Operational disaster warning systems |
| Community resilience for managing flood risk exists |
| |

Community disaster resilience programs exist which specify drowning

AWARENESS RAISING

Drowning prevention mass media campaigns

Campaigns on child safety

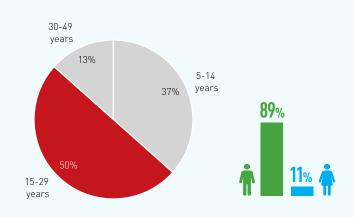
Campaigns highlighting the dangers of consuming alcohol before or during aquatic activities

National coverage Sub-national with extensive coverage Sub-national levels with limited coverage

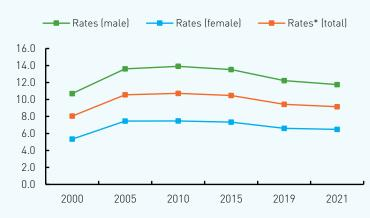
Not implemented

Don't know / did not provide

SHARE OF DROWNING DEATHS BY AGE GROUP AND SEX



RATE OF DROWNING DEATHS OVER TIME



* Rate = age standardized death rate

MALTA

REPORTED FATALITIES (YEAR)^a: 9 (2021)

WHO ESTIMATED DROWNING FATALITIES (YEAR)^b: 5 (2021)

WHO ESTIMATED DEATH RATE PER 100 000 POPULATION (YEAR)^b:

^a Data from National Mortality Register

^b Data from WHO Global Health Estimates. Numbers of deaths have been rounded according to the following scheme: < 100 rounded to nearest 1; 100–999 rounded to nearest 10; 1000–9999 rounded to nearest 100; and > 10 000 rounded to nearest 1000.

GOVERNANCE AND COORDINATION

| NATIONAL FOCAL POINT FOR DROWNING PREVENTION | X |
|--|---|
| NATIONAL DROWNING PREVENTION STRATEGY | X |
| NATIONAL COORDINATION MECHANISM FOR DROWNING PREVENTION | X |

GOVERNMENT SECTORS CONTRIBUTING TO DROWNING PREVENTION: Health | Police | Transport | Maritime Safety | Sport and Leisure | Education | Tourism | Military / Coastguard

NON-GOVERNMENT SECTORS CONTRIBUTING TO DROWNING PREVENTION:

Lifesaving organizations \mid Swimming associations \mid Search and rescue organizations

| POPULATION ^c | INCOME GROUP |
|--------------------------------|--------------|
| 532 956 | High income |
| | |

GROSS NATIONAL INCOME PER CAPITA 34 240

UN World Population Prospects (2023)

^d World Bank Income Groups

DATA

1.0 (2021)

DROWNING DEATHS CAPTURED IN VITAL REGISTRY SYSTEM MOST DETAILED NATIONAL DATA SOURCE CAPTURES:

| Age of victim | \checkmark | Sex of victim | \checkmark |
|--------------------|--------------|------------------------------|--------------|
| Type of water body | ✓ | Activity at time of drowning | \checkmark |

INTERVENTIONS Daycare services provided for pre-school children Swimming and water safety included in school cu

 Swimming and water safety included in school curriculum

 Barriers installed to limit access to water

 Lifeguards present at public swimming venues

 Rescue and resuscitation training programmes available

 Operational search and rescue service present

 Free weather alerts available

 Operational disaster warning systems

 Community resilience for managing flood risk exists

Community disaster resilience programs exist which specify drowning

POLICY AND LEGISLATION

| Policy for disaster risk management which specifies drowning | DON'T KNOW |
|---|------------|
| Legislation for fencing around private swimming pools | NO |
| Legislation for fencing around public swimming pools | NO |
| Legislation to ensure safety of domestic passenger water transport | NATIONAL |
| Legislation mandating lifejacket use when boating | NATIONAL |
| Regulations preventing alcohol consumption and/or sales near public waterbodies | NO |

RATE OF DROWNING DEATHS OVER TIME



* Rate = age standardized death rate

Source: Global Health Estimates Data, 2000–2021

AWARENESS RAISING

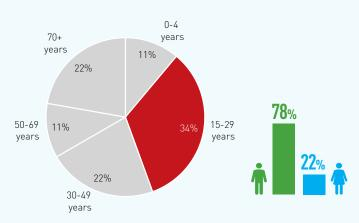
Drowning prevention mass media campaigns

Campaigns on child safety

Campaigns highlighting the dangers of consuming alcohol before or during aquatic activities

National coverage Sub-national with extensive coverage Sub-national levels with limited coverage Not implemented

Don't know / did not provide



MAURITIUS

REPORTED FATALITIES (YEAR)^a:

WHO ESTIMATED DROWNING FATALITIES (YEAR)*: 33 (2021)

WHO ESTIMATED DEATH RATE PER 100 000 POPULATION (YEAR)^b:

Data from National Coast Guard

Data from WHO Global Health Estimates. Numbers of deaths have been rounded according to the following scheme: < 100 rounded to nearest 1; 100–999 rounded to nearest 10; 1000–9999 rounded to nearest 100; and > 10 000 rounded to nearest 1000.

GOVERNANCE AND COORDINATION

NATIONAL FOCAL POINT FOR DROWNING PREVENTION \checkmark NATIONAL DROWNING PREVENTION STRATEGY NATIONAL COORDINATION MECHANISM FOR **DROWNING PREVENTION**

GOVERNMENT SECTORS CONTRIBUTING TO DROWNING PREVENTION: Police | Tourism | Military / Coastguard | Beach Authority

NON-GOVERNMENT SECTORS CONTRIBUTING TO DROWNING **PREVENTION:**

Lifesaving organizations

POLICY AND LEGISLATION Policy for disaster risk management which specifies SUB-NATIONAL drowning Legislation for fencing around **private** swimming pools NO NO Legislation for fencing around **public** swimming pools Legislation to ensure safety of domestic passenger NATIONAL water transport NATIONAL Legislation mandating lifejacket use when boating Regulations preventing alcohol consumption and/or sales NATIONAL near public waterbodies

RATE OF DROWNING DEATHS OVER TIME



* Rate = age standardized death rate

Source: Global Health Estimates Data, 2000-2021

POPULATION^c **INCOME GROUP**^d 1 273 588

GROSS NATIONAL INCOME PER CAPITA 11 530

UN World Population Prospects (2023)

^d World Bank Income Groups

DATA

20 (2023)

2.6 (2021)

DROWNING DEATHS CAPTURED IN VITAL REGISTRY SYSTEM MOST DETAILED NATIONAL DATA SOURCE CAPTURES:

| Age of victim | \checkmark | Sex of victim | \checkmark |
|--------------------|--------------|------------------------------|--------------|
| Type of water body | ✓ | Activity at time of drowning | \checkmark |

INTERVENTIONS

| Daycare services provided for pre-school children |
|---|
| Swimming and water safety included in school curriculum |
| Barriers installed to limit access to water |
| Lifeguards present at public swimming venues |
| Rescue and resuscitation training programmes available |
| Operational search and rescue service present |
| Free weather alerts available |
| Operational disaster warning systems |
| Community resilience for managing flood risk exists |
| |

Community disaster resilience programs exist which specify drowning

AWARENESS RAISING

Drowning prevention mass media campaigns

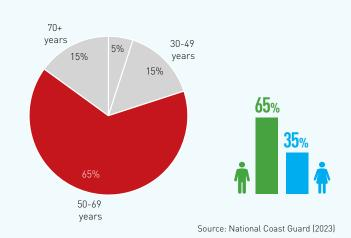
Campaigns on child safety

Campaigns highlighting the dangers of consuming alcohol before or during aquatic activities

National coverage Sub-national with extensive coverage Sub-national levels with limited coverage Not implemented

Don't know / did not provide

SHARE OF DROWNING DEATHS BY AGE GROUP AND SEX



Upper middle income

MEXICO

REPORTED FATALITIES (YEAR)^a:

1 747 (2021)

1.4 (2021)

WHO ESTIMATED DROWNING FATALITIES (YEAR)^b: 1800 (2021)

WHO ESTIMATED DEATH RATE PER 100 000 POPULATION (YEAR)^b:

^a Data from Statistics on Registered Deaths

^b Data from WHO Global Health Estimates. Numbers of deaths have been rounded according to the following scheme: < 100 rounded to nearest 1; 100–999 rounded to nearest 10; 1000–9999 rounded to nearest 100; and > 10 000 rounded to nearest 1000.

GOVERNANCE AND COORDINATION

| NATIONAL FOCAL POINT FOR DROWNING PREVENTION | \checkmark |
|--|--------------|
| NATIONAL DROWNING PREVENTION STRATEGY | \checkmark |
| NATIONAL COORDINATION MECHANISM FOR DROWNING PREVENTION | × |

GOVERNMENT SECTORS CONTRIBUTING TO DROWNING PREVENTION:

Health | Police | Maritime Safety | Disaster Risk Reduction | Environment / Climate | Sport and Leisure | Tourism | Military / Coastguard | Fisheries | Civil Protection / Defense | Firefighters

NON-GOVERNMENT SECTORS CONTRIBUTING TO DROWNING PREVENTION:

Lifesaving organizations \mid Swimming associations \mid Search and rescue organizations

1) ^c UN World Population Prospects (2023) ^d World Bank Income Groups

POPULATION^c

129 739 759

DATA

DROWNING DEATHS CAPTURED IN VITAL REGISTRY SYSTEM MOST DETAILED NATIONAL DATA SOURCE CAPTURES:

INCOME GROUP^d

Upper middle income

| Age of victim | Sex of victim | \checkmark |
|--------------------|------------------------------|--------------|
| Type of water body | Activity at time of drowning | \checkmark |

12 100

INTERVENTIONS

| Daycare services provided for pre-school children |
|---|
| Swimming and water safety included in school curriculum |
| Barriers installed to limit access to water |
| Lifeguards present at public swimming venues |
| Rescue and resuscitation training programmes available |
| Operational search and rescue service present |
| Free weather alerts available |
| Operational disaster warning systems |
| Community resilience for managing flood risk exists |
| |

Community disaster resilience programs exist which specify drowning

POLICY AND LEGISLATION

| Policy for disaster risk management which specifies drowning | NO |
|---|--------------|
| Legislation for fencing around private swimming pools | NO |
| Legislation for fencing around public swimming pools | SUB-NATIONAL |
| Legislation to ensure safety of domestic passenger water transport | NATIONAL |
| Legislation mandating lifejacket use when boating | NATIONAL |
| Regulations preventing alcohol consumption and/or sales near public waterbodies | SUB-NATIONAL |

RATE OF DROWNING DEATHS OVER TIME



* Rate = age standardized death rate

Source: Global Health Estimates Data, 2000–2021

AWARENESS RAISING

Drowning prevention mass media campaigns

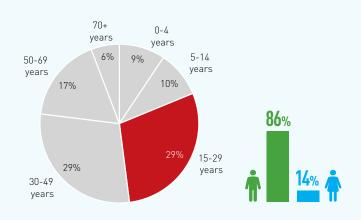
Campaigns on child safety

Campaigns highlighting the dangers of consuming alcohol before or during aquatic activities

National coverage Sub-national with extensive coverage Sub-national levels with limited coverage Not implemented

Don't know / did not provide

SHARE OF DROWNING DEATHS BY AGE GROUP AND SEX



GROSS NATIONAL INCOME PER CAPITA

MONGOLIA

REPORTED FATALITIES (YEAR)^a:

WHO ESTIMATED DROWNING FATALITIES (YEAR)^b: 140 (2021)

WHO ESTIMATED DEATH RATE PER 100 000 POPULATION (YEAR)^b:

- ^a Data from National Emergency Management Agency
- Data from WHO Global Health Estimates. Numbers of deaths have been rounded according to the following scheme: < 100 rounded to nearest 1; 100–999 rounded to nearest 10; 1000–9999 rounded to nearest 100; and > 10 000 rounded to nearest 1000.

GOVERNANCE AND COORDINATION

| NATIONAL FOCAL POINT FOR DROWNING PREVENTION | \checkmark |
|--|--------------|
| NATIONAL DROWNING PREVENTION STRATEGY | \checkmark |
| NATIONAL COORDINATION MECHANISM FOR DROWNING PREVENTION | \checkmark |

GOVERNMENT SECTORS CONTRIBUTING TO DROWNING PREVENTION:

Health | Police | Maritime Safety | Environment / Climate | Education | Tourism | Military / Coastguard | Family, Child and Youth Center | National Emergency Management Agency | National Institute of Disaster Research

NON-GOVERNMENT SECTORS CONTRIBUTING TO DROWNING **PREVENTION:**

Swimming associations | Research organizations | Search and rescue organizations | Mongolian Red Cross Society | World Vision Mongolia | Holiday and tour providers

| POLICY AND LEGISLATION | |
|---|--------------|
| Policy for disaster risk management which specifies drowning | NATIONAL |
| Legislation for fencing around private swimming pools | NO |
| Legislation for fencing around public swimming pools | NO |
| Legislation to ensure safety of domestic passenger water transport | NATIONAL |
| Legislation mandating lifejacket use when boating | SUB-NATIONAL |
| Regulations preventing alcohol consumption and/or sales near public waterbodies | SUB-NATIONAL |

RATE OF DROWNING DEATHS OVER TIME



* Rate = age standardized death rate

Source: Global Health Estimates Data, 2000-2021

POPULATION^c **INCOME GROUP**^d 3 431 932

Lower middle income

GROSS NATIONAL INCOME PER CAPITA 4 950

UN World Population Prospects (2023)

^d World Bank Income Groups

DATA

47 (2023)

4.1 (2021)

DROWNING DEATHS CAPTURED IN VITAL REGISTRY SYSTEM X MOST DETAILED NATIONAL DATA SOURCE CAPTURES:

| Age of victim | \checkmark | Sex of victim | \checkmark |
|--------------------|--------------|------------------------------|--------------|
| Type of water body | | Activity at time of drowning | \checkmark |

INTERVENTIONS

| Daycare services provided for pre-school children |
|---|
| Swimming and water safety included in school curriculum |
| Barriers installed to limit access to water |
| Lifeguards present at public swimming venues |
| Rescue and resuscitation training programmes available |
| Operational search and rescue service present |
| Free weather alerts available |
| Operational disaster warning systems |
| Community resilience for managing flood risk exists |
| |

Community disaster resilience programs exist which specify drowning

AWARENESS RAISING

Drowning prevention mass media campaigns

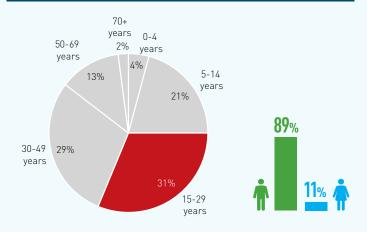
Campaigns on child safety

Campaigns highlighting the dangers of consuming alcohol before or during aquatic activities

National coverage Sub-national with extensive coverage Sub-national levels with limited coverage

Not implemented

Don't know / did not provide



MONTENEGRO

REPORTED FATALITIES (YEAR)^a: 7 (2020)

WHO ESTIMATED DROWNING FATALITIES (YEAR)^b: 6 (2021)

WHO ESTIMATED DEATH RATE PER 100 000 POPULATION (YEAR)^b:

The observer of search (read) :

Data from Institute for Public Health
 Data from WHO Global Health Estimates. Numbers of deaths have been rounded

according to the following scheme: < 100 rounded to nearest 1; 100–999 rounded to nearest 10; 1000–9999 rounded to nearest 100; and > 10 000 rounded to nearest 1000.

GOVERNANCE AND COORDINATION

NATIONAL FOCAL POINT FOR DROWNING PREVENTION

NATIONAL DROWNING PREVENTION STRATEGY

NATIONAL COORDINATION MECHANISM FOR DROWNING PREVENTION

GOVERNMENT SECTORS CONTRIBUTING TO DROWNING PREVENTION:

Health | Police | Maritime Safety | Disaster Risk Reduction | Tourism | Military / Coastguard | Fisheries | Municipal Protection and Rescue Unit | Maritime Border Police

NON-GOVERNMENT SECTORS CONTRIBUTING TO DROWNING PREVENTION:

Lifesaving organizations \mid Swimming associations \mid Search and rescue organizations \mid Fisher associations

| ć | 533 552 | Upper middle income |
|---|---------------------------------|-----------------------------------|
| | UN World Popu World Bank Inc | ion Prospects (2023) le Groups |

POPULATION^c INCOME GROUP^d

DATA

1.1 (2021)

DROWNING DEATHS CAPTURED IN VITAL REGISTRY SYSTEM XOST DETAILED NATIONAL DATA SOURCE CAPTURES:

11 500

| Age of victim | \checkmark | Sex of victim | \checkmark |
|--------------------|--------------|------------------------------|--------------|
| Type of water body | ✓ | Activity at time of drowning | \checkmark |

INTERVENTIONS

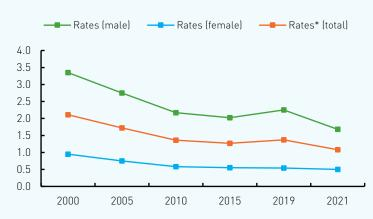
| Daycare services provided for pre-school children |
|---|
| Swimming and water safety included in school curriculum |
| Barriers installed to limit access to water |
| Lifeguards present at public swimming venues |
| Rescue and resuscitation training programmes available |
| Operational search and rescue service present |
| Free weather alerts available |
| Operational disaster warning systems |
| Community resilience for managing flood risk exists |
| |

Community disaster resilience programs exist which specify drowning

POLICY AND LEGISLATION

| Policy for disaster risk management which specifies drowning | NATIONAL |
|---|--------------|
| Legislation for fencing around private swimming pools | NO |
| Legislation for fencing around public swimming pools | NATIONAL |
| Legislation to ensure safety of domestic passenger water transport | NATIONAL |
| Legislation mandating lifejacket use when boating | NATIONAL |
| Regulations preventing alcohol consumption and/or sales near public waterbodies | SUB-NATIONAL |

RATE OF DROWNING DEATHS OVER TIME



* Rate = age standardized death rate

Source: Global Health Estimates Data, 2000–2021

AWARENESS RAISING

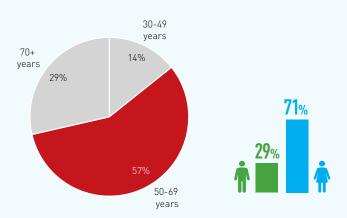
Drowning prevention mass media campaigns

Campaigns on child safety

Campaigns highlighting the dangers of consuming alcohol before or during aquatic activities

National coverage
Sub-national with extensive coverage
Sub-national levels with limited coverage
Not implemented
Don't know / did not provide

SHARE OF DROWNING DEATHS BY AGE GROUP AND SEX



GROSS NATIONAL INCOME PER CAPITA

Source: Institute for Public Health (2020)

MOROCCO

REPORTED FATALITIES (YEAR)^a:

WHO ESTIMATED DROWNING FATALITIES (YEAR)^b: 390 (2021)

WHO ESTIMATED DEATH RATE PER 100 000 POPULATION (YEAR)^b:

^a Data from Directorate General of Civil Protection

^b Data from WHO Global Health Estimates. Numbers of deaths have been rounded according to the following scheme: < 100 rounded to nearest 1; 100–999 rounded to nearest 10; 1000–9999 rounded to nearest 100; and > 10 000 rounded to nearest 1000.

GOVERNANCE AND COORDINATION

NATIONAL FOCAL POINT FOR DROWNING PREVENTION NATIONAL DROWNING PREVENTION STRATEGY

NATIONAL COORDINATION MECHANISM FOR DROWNING PREVENTION

GOVERNMENT SECTORS CONTRIBUTING TO DROWNING PREVENTION:

Health | Police | Transport | Maritime Safety | Disaster Risk Reduction | Environment / Climate | Sport and Leisure | Education | Tourism | Military / Coastguard | Fisheries | Ministry of the Interior | Ministry of Equipment and Water | Ministry of Agriculture, Maritime Fisheries, Rural Development, Water and Forests | Directorate of Meteorology

NON-GOVERNMENT SECTORS CONTRIBUTING TO DROWNING PREVENTION:

Lifesaving organizations | Swimming associations | Search and rescue organizations | Fisher associations $% \left({\left[{{{\rm{S}}_{\rm{s}}} \right]_{\rm{s}}} \right)$

POLICY AND LEGISLATION Policy for disaster risk management which specifies NATIONAL drowning Legislation for fencing around private swimming pools NO NO Legislation for fencing around **public** swimming pools Legislation to ensure safety of domestic passenger NATIONAL water transport Legislation mandating lifejacket use when boating NATIONAL Regulations preventing alcohol consumption and/or sales NATIONAL near public waterbodies

RATE OF DROWNING DEATHS OVER TIME



* Rate = age standardized death rate Source: Global Health Estimates Data, 2000–2021

POPULATIONINCOME GROUPd37 712 505Lower middle
income

GROSS NATIONAL INCOME PER CAPITA 3 700

UN World Population Prospects (2023)

^d World Bank Income Groups

DATA

92 (2022)

1.1 (2021)

DROWNING DEATHS CAPTURED IN VITAL REGISTRY SYSTEM MOST DETAILED NATIONAL DATA SOURCE CAPTURES:

| Age of victim | Sex of victim | \checkmark |
|--------------------|------------------------------|--------------|
| Type of water body | Activity at time of drowning | \checkmark |

INTERVENTIONS

| Daycare services provided for pre-school children | |
|---|--|
| Swimming and water safety included in school curriculum | |
| Barriers installed to limit access to water | |
| Lifeguards present at public swimming venues | |
| Rescue and resuscitation training programmes available | |
| Operational search and rescue service present | |
| Free weather alerts available | |
| Operational disaster warning systems | |
| Community resilience for managing flood risk exists | |
| Community disaster resilience programs exist which specify drowning | |

AWARENESS RAISING

Drowning prevention mass media campaigns

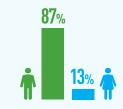
Campaigns on child safety

Campaigns highlighting the dangers of consuming alcohol before or during aquatic activities

National coverage Sub-national with extensive coverage Sub-national levels with limited coverage Not implemented

Don't know / did not provide

No data by age



MYANMAR

REPORTED FATALITIES (YEAR)^a:

1 381 (2021)

WHO ESTIMATED DROWNING FATALITIES (YEAR)^b: 2800 (2021)

WHO ESTIMATED DEATH RATE PER 100 000 POPULATION (YEAR)^b:

- ^a Data from Central Statistical Organization
- Data from WHO Global Health Estimates. Numbers of deaths have been rounded according to the following scheme: < 100 rounded to nearest 1; 100–999 rounded to nearest 10; 1000–9999 rounded to nearest 100; and > 10 000 rounded to nearest 1000.

GOVERNANCE AND COORDINATION

| NATIONAL FOCAL POINT FOR DROWNING PREVENTION | \checkmark |
|--|--------------|
| NATIONAL DROWNING PREVENTION STRATEGY | × |
| NATIONAL COORDINATION MECHANISM FOR DROWNING PREVENTION | × |

GOVERNMENT SECTORS CONTRIBUTING TO DROWNING PREVENTION:

Health | Police | Transport | Maritime Safety | Disaster Risk Reduction | Sport and Leisure | Education | Tourism | Military / Coastguard | Fisheries | Myanmar Port Authority | Myanmar Fire Service Department

NON-GOVERNMENT SECTORS CONTRIBUTING TO DROWNING **PREVENTION:**

Lifesaving organizations | Search and rescue organizations | Fisher associations

DATA

5.2 (2021)

| | MOST DETAILED N | ATIONAL DATA SOU | JRCE CAPTURES: |
|-----|-----------------|------------------|----------------|
| 10. | Age of victim | \checkmark | Sex of victim |

^d World Bank Income Groups

INCOME GROUP^d

Lower middle income UN World Population Prospects (2023)

POPULATION^c

54 133 798

| Age of victim | | Sex of victim | \checkmark |
|--------------------|---|------------------------------|--------------|
| Type of water body | × | Activity at time of drowning | X |

DROWNING DEATHS CAPTURED IN VITAL REGISTRY SYSTEM

1 2 1 0

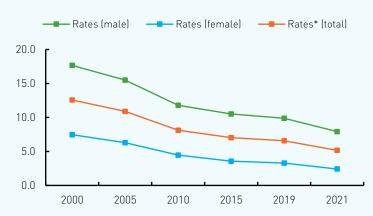
INTERVENTIONS

| Daycare services provided for pre-school children | |
|---|--|
| Swimming and water safety included in school curriculum | |
| Barriers installed to limit access to water | |
| Lifeguards present at public swimming venues | |
| Rescue and resuscitation training programmes available | |
| Operational search and rescue service present | |
| Free weather alerts available | |
| Operational disaster warning systems | |
| Community resilience for managing flood risk exists | |
| Community disaster resilience programs exist which specify drowning | |

POLICY AND LEGISLATION

| Policy for disaster risk management which specifies drowning | NATIONAL |
|---|------------|
| Legislation for fencing around private swimming pools | DON'T KNOW |
| Legislation for fencing around public swimming pools | DON'T KNOW |
| Legislation to ensure safety of domestic passenger water transport | NATIONAL |
| Legislation mandating lifejacket use when boating | NATIONAL |
| Regulations preventing alcohol consumption and/or sales near public waterbodies | NO |

RATE OF DROWNING DEATHS OVER TIME



* Rate = age standardized death rate

Source: Global Health Estimates Data, 2000-2021

AWARENESS RAISING

Drowning prevention mass media campaigns

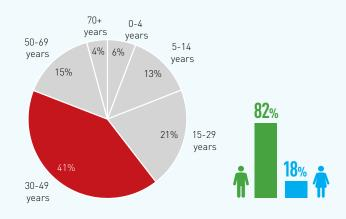
Campaigns on child safety

Campaigns highlighting the dangers of consuming alcohol before or during aquatic activities

National coverage Sub-national with extensive coverage Sub-national levels with limited coverage Not implemented

Don't know / did not provide

SHARE OF DROWNING DEATHS BY AGE GROUP AND SEX



GROSS NATIONAL INCOME PER CAPITA

NAMIBIA

REPORTED FATALITIES (YEAR)^a:

WHO ESTIMATED DROWNING FATALITIES (YEAR)^b: 140 (2021)

WHO ESTIMATED DEATH RATE PER 100 000 POPULATION (YEAR)^b:

a No data

^b Data from WHO Global Health Estimates. Numbers of deaths have been rounded according to the following scheme: < 100 rounded to nearest 1; 100–999 rounded to nearest 10; 1000–9999 rounded to nearest 100; and > 10 000 rounded to nearest 1000.

GOVERNANCE AND COORDINATION

| NATIONAL FOCAL POINT FOR DROWNING PREVENTION | X |
|--|---|
| NATIONAL DROWNING PREVENTION STRATEGY | X |
| NATIONAL COORDINATION MECHANISM FOR DROWNING PREVENTION | X |

GOVERNMENT SECTORS CONTRIBUTING TO DROWNING PREVENTION:

Health | Police | Transport | Maritime Safety | Disaster Risk Reduction | Sport and Leisure | Education | Military / Coastguard | Fisheries | Sea Rescue | Namibia Marshal | Monarch Lifeguard | Municipalities

NON-GOVERNMENT SECTORS CONTRIBUTING TO DROWNING PREVENTION:

Lifesaving organizations \mid Swimming associations \mid Search and rescue organizations \mid Fisher associations

No data World Bank Ind

5.0 (2021)

DATA

DROWNING DEATHS CAPTURED IN VITAL REGISTRY SYSTEM MOST DETAILED NATIONAL DATA SOURCE CAPTURES:

| Age of victim | \checkmark | Sex of victim | \checkmark |
|--------------------|--------------|------------------------------|--------------|
| Type of water body | ✓ | Activity at time of drowning | \checkmark |

INTERVENTIONS

AWARENESS RAISING

Campaigns on child safety

National coverage

Not implemented Don't know / did not provide

before or during aquatic activities

Drowning prevention mass media campaigns

Sub-national with extensive coverage Sub-national levels with limited coverage

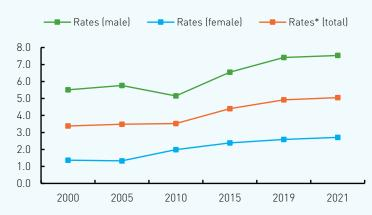
Campaigns highlighting the dangers of consuming alcohol

| Daycare services provided for pre-school children | |
|---|--|
| Swimming and water safety included in school curriculum | |
| Barriers installed to limit access to water | |
| Lifeguards present at public swimming venues | |
| Rescue and resuscitation training programmes available | |
| Operational search and rescue service present | |
| Free weather alerts available | |
| Operational disaster warning systems | |
| Community resilience for managing flood risk exists | |
| Community disaster resilience programs exist which specify drowning | |

POLICY AND LEGISLATION

| Policy for disaster risk management which specifies drowning | DON'T KNOW |
|---|--------------|
| Legislation for fencing around private swimming pools | DON'T KNOW |
| Legislation for fencing around public swimming pools | DON'T KNOW |
| Legislation to ensure safety of domestic passenger water transport | NATIONAL |
| Legislation mandating lifejacket use when boating | NATIONAL |
| Regulations preventing alcohol consumption and/or sales near public waterbodies | SUB-NATIONAL |

RATE OF DROWNING DEATHS OVER TIME



* Rate = age standardized death rate

Source: Global Health Estimates Data, 2000–2021

GROSS NATIONAL INCOME PER CAPITA 4 870

SHARE OF DROWNING DEATHS BY AGE GROUP AND SEX

No data

2 963 095

POPULATION^c

^c UN World Population Prospects (2023)
 ^d World Bank Income Groups

INCOME GROUP^d

Upper middle income

NEPAL

REPORTED FATALITIES (YEAR)^a:

857 (2022)

5.4 (2021)

WHO ESTIMATED DROWNING FATALITIES (YEAR)^b: 1 600 (2021)

WHO ESTIMATED DEATH RATE PER 100 000 POPULATION (YEAR)^b:

- ^a Data from Nepal Police
- Data from WHO (according to the nearest 10; 100 to 000.

GOVERNANCE AND COORDINATION

NATIONAL FOCAL POINT FOR DROWNING PREVENTION

NATIONAL DROWNING PREVENTION STRATEGY

NATIONAL COORDINATION MECHANISM FOR **DROWNING PREVENTION**

GOVERNMENT SECTORS CONTRIBUTING TO DROWNING PREVENTION: Health | Police | Disaster Risk Reduction | Sport and Leisure | Education | Tourism | Military / Coastguard | Fisheries | National Emergency Operation Center

NON-GOVERNMENT SECTORS CONTRIBUTING TO DROWNING **PREVENTION:**

Swimming associations | Research organizations | Search and rescue organizations

| UU | lopal r | lealth | Estima | ites. IN | umper | 'S 01 a | ieatns | nave | been | rouna | ea |
|------|---------|---------|----------|----------|--------|---------|---------|-------|-------|--------|-------|
| ne f | ollowir | ng sche | eme: < | 100 ro | unded | to ne | arest | 1;100 | -999 | round | ed t |
| 00- | -9999 r | ounde | d to nea | arest 1 | 00; an | d ≥ 10 | 1 000 (| ounde | ed to | neares | st 10 |
| | | | | | | | | | | | |
| | | | | | | | | | | | |

POPULATION^c 29 694 614

INCOME GROUP^d Lower middle income

GROSS NATIONAL INCOME PER CAPITA 1370

^c UN World Population Prospects (2023)

^d World Bank Income Groups

DATA

DROWNING DEATHS CAPTURED IN VITAL REGISTRY SYSTEM X MOST DETAILED NATIONAL DATA SOURCE CAPTURES:

| Age of victim | \checkmark | Sex of victim | \checkmark |
|--------------------|--------------|------------------------------|--------------|
| Type of water body | ✓ | Activity at time of drowning | \checkmark |

INTERVENTIONS

| Daycare services provided for pre-school children |
|---|
| Swimming and water safety included in school curriculum |
| Barriers installed to limit access to water |
| Lifeguards present at public swimming venues |
| Rescue and resuscitation training programmes available |
| Operational search and rescue service present |
| Free weather alerts available |
| Operational disaster warning systems |
| Community resilience for managing flood risk exists |
| |

Community disaster resilience programs exist which specify drowning

POLICY AND LEGISLATION

| Policy for disaster risk management which specifies drowning | NO |
|---|--------------|
| Legislation for fencing around private swimming pools | NO |
| Legislation for fencing around public swimming pools | NO |
| Legislation to ensure safety of domestic passenger water transport | NO |
| Legislation mandating lifejacket use when boating | SUB-NATIONAL |
| Regulations preventing alcohol consumption and/or sales near public waterbodies | NO |

Drowning prevention mass media campaigns

Campaigns on child safety

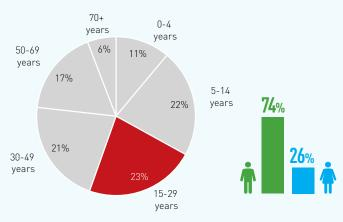
AWARENESS RAISING

Campaigns highlighting the dangers of consuming alcohol before or during aquatic activities

National coverage Sub-national with extensive coverage Sub-national levels with limited coverage Not implemented

Don't know / did not provide

SHARE OF DROWNING DEATHS BY AGE GROUP AND SEX



RATE OF DROWNING DEATHS OVER TIME



* Rate = age standardized death rate

NETHERLANDS (KINGDOM OF THE)

REPORTED FATALITIES (YEAR)^a: 73 (2022)

WHO ESTIMATED DROWNING FATALITIES (YEAR)^b: 84 (2021)

WHO ESTIMATED DEATH RATE PER 100 000 POPULATION (YEAR)^b:

^a Data from Central Bureau of Statistics

POLICY AND LEGISLATION

drowning

water transport

near public waterbodies

Policy for disaster risk management which specifies

Legislation for fencing around private swimming pools

Legislation for fencing around **public** swimming pools

Legislation to ensure safety of domestic passenger

Legislation mandating lifejacket use when boating

Regulations preventing alcohol consumption and/or sales

 ^b Data from WHO Global Health Estimates. Numbers of deaths have been rounded according to the following scheme: < 100 rounded to nearest 1; 100–999 rounded to nearest 10; 1000–9999 rounded to nearest 100; and > 10 000 rounded to nearest 1000.

GOVERNANCE AND COORDINATION

| NATIONAL FOCAL POINT FOR DROWNING PREVENTION | × |
|--|--------------|
| NATIONAL DROWNING PREVENTION STRATEGY | \checkmark |
| NATIONAL COORDINATION MECHANISM FOR DROWNING PREVENTION | ~ |

GOVERNMENT SECTORS CONTRIBUTING TO DROWNING PREVENTION: Health | Transport

NON-GOVERNMENT SECTORS CONTRIBUTING TO DROWNING PREVENTION:

Lifesaving organizations \mid Research organizations \mid Search and rescue organizations

| POPULATION ^c | 1 | INCOME GROUP ^d |
|--------------------------------|---|---------------------------|
| 18 092 524 | | High income |

GROSS NATIONAL INCOME PER CAPITA 60 670

UN World Population Prospects (2023)

^d World Bank Income Groups

DATA

0.5 (2021)

SUB-NATIONAL

NO

NO

NATIONAL

NO

SUB-NATIONAL

DROWNING DEATHS CAPTURED IN VITAL REGISTRY SYSTEM MOST DETAILED NATIONAL DATA SOURCE CAPTURES:

| Age of victim | Sex of victim | \checkmark |
|--------------------|------------------------------|--------------|
| Type of water body | Activity at time of drowning | \checkmark |

INTERVENTIONS Daycare services provided for pre-school children Swimming and water safety included in school cui

 Swimming and water safety included in school curriculum

 Barriers installed to limit access to water

 Lifeguards present at public swimming venues

 Rescue and resuscitation training programmes available

 Operational search and rescue service present

 Free weather alerts available

 Operational disaster warning systems

 Community resilience for managing flood risk exists

Community disaster resilience programs exist which specify drowning

AWARENESS RAISING

Drowning prevention mass media campaigns

Campaigns on child safety

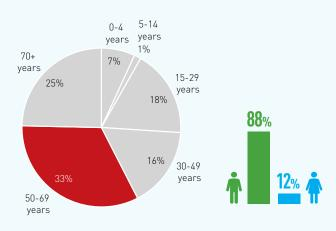
Campaigns highlighting the dangers of consuming alcohol before or during aquatic activities

National coverage Sub-national with extensive coverage Sub-national levels with limited coverage

Not implemented

Don't know / did not provide

SHARE OF DROWNING DEATHS BY AGE GROUP AND SEX



RATE OF DROWNING DEATHS OVER TIME



* Rate = age standardized death rate

NEW ZEALAND

REPORTED FATALITIES (YEAR)^a: 94 (2022)

WHO ESTIMATED DROWNING FATALITIES (YEAR)^b: 62 (2021)

WHO ESTIMATED DEATH RATE PER 100 000 POPULATION (YEAR)^b:

^a Data from Water Safety New Zealand

^b Data from WHO Global Health Estimates. Numbers of deaths have been rounded according to the following scheme: < 100 rounded to nearest 1; 100–999 rounded to nearest 10; 1000–9999 rounded to nearest 100; and > 10 000 rounded to nearest 1000.

GOVERNANCE AND COORDINATION

| NATIONAL FOCAL POINT FOR DROWNING PREVENTION | |
|--|--|
| NATIONAL DROWNING PREVENTION STRATEGY | |
| NATIONAL COORDINATION MECHANISM FOR DROWNING PREVENTION | |

GOVERNMENT SECTORS CONTRIBUTING TO DROWNING PREVENTION:

Health | Police | Transport | Maritime Safety | Disaster Risk Reduction | Education | Accident Compensation Corporation | Local / Regional Government Councils

NON-GOVERNMENT SECTORS CONTRIBUTING TO DROWNING PREVENTION:

Lifesaving organizations | Swimming associations | Research organizations | Search and rescue organizations | Fisher associations

| POPULATION ^c | 1 | INCOME GROUP |
|--------------------------------|---|--------------|
| 5 172 836 | | High income |

GROSS NATIONAL INCOME PER CAPITA 48 610

^c UN World Population Prospects (2023)

^d World Bank Income Groups

DATA

1.2 (2021)

✓ ✓

DROWNING DEATHS CAPTURED IN VITAL REGISTRY SYSTEM XOST DETAILED NATIONAL DATA SOURCE CAPTURES:

| Age of victim | \checkmark | Sex of victim | \checkmark |
|--------------------|--------------|------------------------------|--------------|
| Type of water body | ✓ | Activity at time of drowning | \checkmark |

INTERVENTIONS

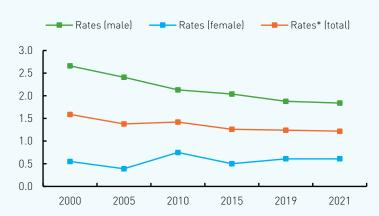
| Daycare services provided for pre-school children |
|---|
| Swimming and water safety included in school curriculum |
| Barriers installed to limit access to water |
| Lifeguards present at public swimming venues |
| Rescue and resuscitation training programmes available |
| Operational search and rescue service present |
| Free weather alerts available |
| Operational disaster warning systems |
| Community resilience for managing flood risk exists |
| |

Community disaster resilience programs exist which specify drowning

POLICY AND LEGISLATION

| Policy for disaster risk management which specifies drowning | NO |
|---|--------------|
| Legislation for fencing around private swimming pools | NATIONAL |
| Legislation for fencing around public swimming pools | NATIONAL |
| Legislation to ensure safety of domestic passenger water transport | NATIONAL |
| Legislation mandating lifejacket use when boating | SUB-NATIONAL |
| Regulations preventing alcohol consumption and/or sales near public waterbodies | NO |

RATE OF DROWNING DEATHS OVER TIME



* Rate = age standardized death rate

Source: Global Health Estimates Data, 2000–2021

AWARENESS RAISING

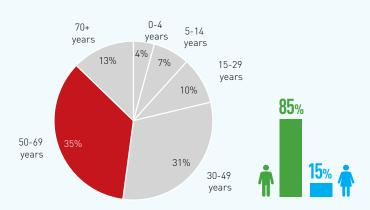
Drowning prevention mass media campaigns

Campaigns on child safety

Campaigns highlighting the dangers of consuming alcohol before or during aquatic activities

National coverage Sub-national with extensive coverage Sub-national levels with limited coverage Not implemented

Don't know / did not provide



NIGER

REPORTED FATALITIES (YEAR)^a:

WHO ESTIMATED DROWNING FATALITIES (YEAR)^b: 2800 (2021)

WHO ESTIMATED DEATH RATE PER 100 000 POPULATION (YEAR)^b:

^a Data from River Gendarmerie

^b Data from WHO Global Health Estimates. Numbers of deaths have been rounded according to the following scheme: < 100 rounded to nearest 1; 100–999 rounded to nearest 10; 1000–9999 rounded to nearest 100; and > 10 000 rounded to nearest 1000.

GOVERNANCE AND COORDINATION

NATIONAL FOCAL POINT FOR DROWNING PREVENTION NATIONAL DROWNING PREVENTION STRATEGY

NATIONAL COORDINATION MECHANISM FOR DROWNING PREVENTION

GOVERNMENT SECTORS CONTRIBUTING TO DROWNING PREVENTION: Health | Police | Transport | Disaster Risk Reduction | Environment / Climate | Education | Military / Coastguard | Fisheries

NON-GOVERNMENT SECTORS CONTRIBUTING TO DROWNING PREVENTION:

Lifesaving organizations | Swimming associations | Fisher associations

| POPULATION ^c | 1 | INCOME GROUP ^d |
|--------------------------------|---|---------------------------|
| 26 159 867 | | Low income |

GROSS NATIONAL INCOME PER CAPITA

UN World Population Prospects (2023)

^d World Bank Income Groups

DATA

8 (2013)

11.3 (2021)

 \checkmark

X

DROWNING DEATHS CAPTURED IN VITAL REGISTRY SYSTEM MOST DETAILED NATIONAL DATA SOURCE CAPTURES:

| Age of victim | Sex of victim | \checkmark |
|--------------------|------------------------------|--------------|
| Type of water body | Activity at time of drowning | \checkmark |

INTERVENTIONS Daycare services provided for pre-school children Swimming and water safety included in school curriculum Barriers installed to limit access to water Lifeguards present at public swimming venues Rescue and resuscitation training programmes available Operational search and rescue service present Free weather alerts available Operational disaster warning systems Community resilience for managing flood risk exists

Community disaster resilience programs exist which specify drowning

POLICY AND LEGISLATION

| Policy for disaster risk management which specifies drowning | NATIONAL |
|---|------------|
| Legislation for fencing around private swimming pools | DON'T KNOW |
| Legislation for fencing around public swimming pools | DON'T KNOW |
| Legislation to ensure safety of domestic passenger water transport | DON'T KNOW |
| Legislation mandating lifejacket use when boating | NATIONAL |
| Regulations preventing alcohol consumption and/or sales near public waterbodies | NATIONAL |

AWARENESS RAISING

Drowning prevention mass media campaigns

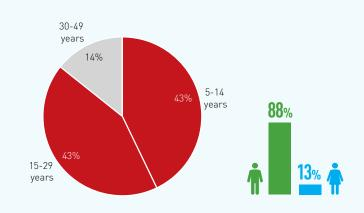
Campaigns on child safety

Campaigns highlighting the dangers of consuming alcohol before or during aquatic activities

National coverage Sub-national with extensive coverage Sub-national levels with limited coverage Not implemented

- Not implemented
- Don't know / did not provide

SHARE OF DROWNING DEATHS BY AGE GROUP AND SEX



RATE OF DROWNING DEATHS OVER TIME



* Rate = age standardized death rate

NIGERIA

REPORTED FATALITIES (YEAR)^a:

WHO ESTIMATED DROWNING FATALITIES (YEAR)^b: 14 000 (2021)

WHO ESTIMATED DEATH RATE PER 100 000 POPULATION (YEAR)^b:

^a No data

Data from WHO Global Health Estimates. Numbers of deaths have been rounded according to the following scheme: < 100 rounded to nearest 1; 100–999 rounded to nearest 10; 1000–9999 rounded to nearest 100; and > 10 000 rounded to nearest 1000.

GOVERNANCE AND COORDINATION

POLICY AND LEGISLATION

drowning

water transport

near public waterbodies

| NATIONAL FOCAL POINT FOR DROWNING PREVENTION | \checkmark |
|--|--------------|
| NATIONAL DROWNING PREVENTION STRATEGY | X |
| NATIONAL COORDINATION MECHANISM FOR DROWNING PREVENTION | X |

GOVERNMENT SECTORS CONTRIBUTING TO DROWNING PREVENTION: Health | Police | Transport | Maritime Safety | Disaster Risk Reduction | Environment / Climate | Sport and Leisure | Education

NON-GOVERNMENT SECTORS CONTRIBUTING TO DROWNING **PREVENTION:**

Lifesaving organizations | Swimming associations | Research organizations | Search and rescue organizations | Fisher associations

DATA

DON'T KNOW

NO

NO

NATIONAL

NATIONAL

NATIONAL

DROWNING DEATHS CAPTURED IN VITAL REGISTRY SYSTEM MOST DETAILED NATIONAL DATA SOURCE CAPTURES:

INCOME GROUP^d

Lower middle income

^c UN World Population Prospects (2023)

^d World Bank Income Groups

| Age of victim | \checkmark | Sex of victim | \checkmark |
|--------------------|--------------|------------------------------|--------------|
| Type of water body | | Activity at time of drowning | \checkmark |

1 930

INTERVENTIONS

POPULATION^c

227 882 945

| Daycare services provided for pre-school children |
|---|
| Swimming and water safety included in school curriculum |
| Barriers installed to limit access to water |
| Lifeguards present at public swimming venues |
| Rescue and resuscitation training programmes available |
| Operational search and rescue service present |
| Free weather alerts available |
| Operational disaster warning systems |
| Community resilience for managing flood risk exists |
| |

Community disaster resilience programs exist which specify drowning

AWARENESS RAISING

Drowning prevention mass media campaigns

Campaigns on child safety

Campaigns highlighting the dangers of consuming alcohol before or during aquatic activities

National coverage Sub-national with extensive coverage Sub-national levels with limited coverage

Not implemented

Don't know / did not provide

SHARE OF DROWNING DEATHS BY AGE GROUP AND SEX

No data

RATE OF DROWNING DEATHS OVER TIME

Policy for disaster risk management which specifies

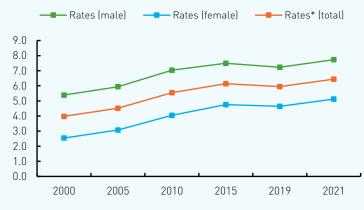
Legislation for fencing around private swimming pools

Legislation for fencing around **public** swimming pools

Legislation to ensure safety of domestic passenger

Legislation mandating lifejacket use when boating

Regulations preventing alcohol consumption and/or sales



* Rate = age standardized death rate

Source: Global Health Estimates Data, 2000-2021

GROSS NATIONAL INCOME PER CAPITA

No data

6.4 (2021)

NORTH MACEDONIA

13 (2022) **REPORTED FATALITIES (YEAR)^a:**

WHO ESTIMATED DROWNING FATALITIES (YEAR)*: 16 (2021)

WHO ESTIMATED DEATH RATE PER 100 000 POPULATION (YEAR)^b:

a Data from State Statistics Office

b Data from WHO Global Health Estimates. Numbers of deaths have been rounded according to the following scheme: < 100 rounded to nearest 1; 100–999 rounded to nearest 10; 1000–9999 rounded to nearest 100; and > 10 000 rounded to nearest 1000.

GOVERNANCE AND COORDINATION

| NATIONAL FOCAL POINT FOR DROWNING PREVENTION | X |
|--|---|
| NATIONAL DROWNING PREVENTION STRATEGY | X |
| NATIONAL COORDINATION MECHANISM FOR DROWNING PREVENTION | X |

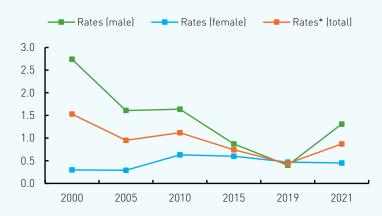
GOVERNMENT SECTORS CONTRIBUTING TO DROWNING PREVENTION: Health | Police | Disaster Risk Reduction | Tourism | Military / Coastguard

NON-GOVERNMENT SECTORS CONTRIBUTING TO DROWNING PREVENTION:

Swimming associations | Search and rescue organizations

| POLICY AND LEGISLATION | |
|--|----------|
| Policy for disaster risk management which specifies drowning | NATIONAL |
| Legislation for fencing around private swimming pools | NO |
| Legislation for fencing around public swimming pools | NO |
| Legislation to ensure safety of domestic passenger water transport | NATIONAL |
| Legislation mandating lifejacket use when boating | NATIONAL |
| Regulations preventing alcohol consumption and/or sales near public waterbodies | NO |

RATE OF DROWNING DEATHS OVER TIME



POPULATION^c **INCOME GROUP^d** 1 831 802 Upper middle income UN World Population Prospects (2023) ^d World Bank Income Groups

GROSS NATIONAL INCOME PER CAPITA 7 660

DATA

0.9 (2021)

DROWNING DEATHS CAPTURED IN VITAL REGISTRY SYSTEM MOST DETAILED NATIONAL DATA SOURCE CAPTURES:

| Age of victim | \checkmark | Sex of victim | \checkmark |
|--------------------|--------------|------------------------------|--------------|
| Type of water body | ✓ | Activity at time of drowning | \checkmark |

INTERVENTIONS

| Daycare services provided for pre-school children |
|---|
| Swimming and water safety included in school curriculum |
| Barriers installed to limit access to water |
| Lifeguards present at public swimming venues |
| Rescue and resuscitation training programmes available |
| Operational search and rescue service present |
| Free weather alerts available |
| Operational disaster warning systems |
| Community resilience for managing flood risk exists |
| |

Community disaster resilience programs exist which specify drowning

AWARENESS RAISING

Drowning prevention mass media campaigns

Campaigns on child safety

Campaigns highlighting the dangers of consuming alcohol before or during aquatic activities

National coverage Sub-national with extensive coverage Sub-national levels with limited coverage Not implemented

- Don't know / did not provide

SHARE OF DROWNING DEATHS BY AGE GROUP AND SEX

No data

* Rate = age standardized death rate Source: Global Health Estimates Data, 2000-2021

NORWAY

89 (2022) **REPORTED FATALITIES (YEAR)^a:**

WHO ESTIMATED DROWNING FATALITIES (YEAR)*: 75 (2021)

WHO ESTIMATED DEATH RATE PER 100 000 POPULATION (YEAR)^b:

- ^a Data from Norwegian Society for Sea Rescue
- Data from WHO Global Health Estimates. Numbers of deaths have been rounded according to the following scheme: < 100 rounded to nearest 1; 100–999 rounded to nearest 10; 1000–9999 rounded to nearest 100; and > 10 000 rounded to nearest 1000.

GOVERNANCE AND COORDINATION

| NATIONAL FOCAL POINT FOR DROWNING PREVENTION | \checkmark |
|--|--------------|
| NATIONAL DROWNING PREVENTION STRATEGY | \checkmark |
| NATIONAL COORDINATION MECHANISM FOR DROWNING PREVENTION | \checkmark |

GOVERNMENT SECTORS CONTRIBUTING TO DROWNING PREVENTION: Health | Police | Maritime Safety | Sport and Leisure | Education | Fisheries

NON-GOVERNMENT SECTORS CONTRIBUTING TO DROWNING **PREVENTION:**

Lifesaving organizations | Swimming associations | Research organizations | Search and rescue organizations

| POLICY AND LEGISLATION | |
|---|----------|
| Policy for disaster risk management which specifies drowning | NO |
| Legislation for fencing around private swimming pools | NO |
| Legislation for fencing around public swimming pools | NO |
| Legislation to ensure safety of domestic passenger water transport | NATIONAL |
| Legislation mandating lifejacket use when boating | NATIONAL |
| Regulations preventing alcohol consumption and/or sales near public waterbodies | NO |

| POPULATION ^c | 1 | INCOME GROUP |
|--------------------------------|---|--------------|
| 5 519 167 | | High income |

GROSS NATIONAL INCOME PER CAPITA 102 460

UN World Population Prospects (2023)

^d World Bank Income Groups

DATA

1.4 (2021)

DROWNING DEATHS CAPTURED IN VITAL REGISTRY SYSTEM MOST DETAILED NATIONAL DATA SOURCE CAPTURES:

| Age of victim | \checkmark | Sex of victim | \checkmark |
|--------------------|--------------|------------------------------|--------------|
| Type of water body | ✓ | Activity at time of drowning | \checkmark |

INTERVENTIONS

| Daycare services provided for pre-school children |
|---|
| Swimming and water safety included in school curriculum |
| Barriers installed to limit access to water |
| Lifeguards present at public swimming venues |
| Rescue and resuscitation training programmes available |
| Operational search and rescue service present |
| Free weather alerts available |
| Operational disaster warning systems |
| Community resilience for managing flood risk exists |
| |

Community disaster resilience programs exist which specify drowning

AWARENESS RAISING

Drowning prevention mass media campaigns

Campaigns on child safety

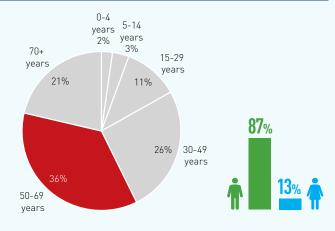
Campaigns highlighting the dangers of consuming alcohol before or during aquatic activities

National coverage Sub-national with extensive coverage Sub-national levels with limited coverage

Not implemented

Don't know / did not provide

SHARE OF DROWNING DEATHS BY AGE GROUP AND SEX



RATE OF DROWNING DEATHS OVER TIME



* Rate = age standardized death rate

PAKISTAN

1 232 (2022-2023) **REPORTED FATALITIES (YEAR)^a:**

WHO ESTIMATED DROWNING FATALITIES (YEAR)^b: 23 000 (2021)

WHO ESTIMATED DEATH RATE PER 100 000 POPULATION (YEAR)^b:

^a Data from Provincial Disaster Managent Authority

Data from WHO Global Health Estimates. Numbers of deaths have been rounded according to the following scheme: < 100 rounded to nearest 1; 100–999 rounded to nearest 10; 1000–9999 rounded to nearest 100; and > 10 000 rounded to nearest 1000.

GOVERNANCE AND COORDINATION

NATIONAL FOCAL POINT FOR DROWNING PREVENTION X NATIONAL DROWNING PREVENTION STRATEGY NATIONAL COORDINATION MECHANISM FOR X **DROWNING PREVENTION**

GOVERNMENT SECTORS CONTRIBUTING TO DROWNING PREVENTION: Health | Police | Transport | Maritime Safety | Disaster Risk Reduction

NON-GOVERNMENT SECTORS CONTRIBUTING TO DROWNING **PREVENTION:**

Lifesaving organizations | Search and rescue organizations

POLICY AND LEGISLATION Policy for disaster risk management which specifies SUB-NATIONAL drowning Legislation for fencing around **private** swimming pools NO NO Legislation for fencing around **public** swimming pools Legislation to ensure safety of domestic passenger SUB-NATIONAL water transport NATIONAL Legislation mandating lifejacket use when boating

Regulations preventing alcohol consumption and/or sales SUB-NATIONAL near public waterbodies

RATE OF DROWNING DEATHS OVER TIME



* Rate = age standardized death rate

Source: Global Health Estimates Data, 2000-2021

POPULATION^c 247 504 495

INCOME GROUP^d Lower middle income

GROSS NATIONAL INCOME PER CAPITA 1 500

UN World Population Prospects (2023)

^d World Bank Income Groups

DATA

9.6 (2021)

DROWNING DEATHS CAPTURED IN VITAL REGISTRY SYSTEM MOST DETAILED NATIONAL DATA SOURCE CAPTURES:

| Age of victim | \checkmark | Sex of victim | \checkmark |
|--------------------|--------------|------------------------------|--------------|
| Type of water body | ✓ | Activity at time of drowning | \checkmark |

INTERVENTIONS

| Daycare services provided for pre-school children |
|---|
| Swimming and water safety included in school curriculum |
| Barriers installed to limit access to water |
| Lifeguards present at public swimming venues |
| Rescue and resuscitation training programmes available |
| Operational search and rescue service present |
| Free weather alerts available |
| Operational disaster warning systems |
| Community resilience for managing flood risk exists |
| |

Community disaster resilience programs exist which specify drowning

AWARENESS RAISING

Drowning prevention mass media campaigns

Campaigns on child safety

Campaigns highlighting the dangers of consuming alcohol before or during aquatic activities

National coverage Sub-national with extensive coverage Sub-national levels with limited coverage Not implemented

- Don't know / did not provide

SHARE OF DROWNING DEATHS BY AGE GROUP AND SEX

No data

ΡΑΝΑΜΑ

REPORTED FATALITIES (YEAR)^a:

WHO ESTIMATED DROWNING FATALITIES (YEAR)^b: 140 (2021)

WHO ESTIMATED DEATH RATE PER 100 000 POPULATION (YEAR)^b:

- ^a Data from National Institute of Statistics and Census
- Data from WHO Global Health Estimates. Numbers of deaths have been rounded according to the following scheme: < 100 rounded to nearest 1; 100–999 rounded to nearest 10; 1000–9999 rounded to nearest 100; and > 10 000 rounded to nearest 1000.

GOVERNANCE AND COORDINATION

| NATIONAL FOCAL POINT FOR DROWNING PREVENTION | × |
|--|--------------|
| NATIONAL DROWNING PREVENTION STRATEGY | \checkmark |
| NATIONAL COORDINATION MECHANISM FOR DROWNING PREVENTION | \checkmark |

GOVERNMENT SECTORS CONTRIBUTING TO DROWNING PREVENTION: Health | Police | Maritime Safety | Disaster Risk Reduction | Sport and Leisure | Education | Military / Coastguard | Fisheries

NON-GOVERNMENT SECTORS CONTRIBUTING TO DROWNING **PREVENTION:**

Lifesaving organizations | Swimming associations | Search and rescue organizations

| I OI OLAHON | inte |
|-------------|-------------|
| 4 458 759 | Upp inco |
| | |

POPULATION^c INCOME GROUP^d 18 010 per middle ome

GROSS NATIONAL INCOME PER CAPITA

UN World Population Prospects (2023)

^d World Bank Income Groups

DATA

137 (2021)

3.2 (2021)

DROWNING DEATHS CAPTURED IN VITAL REGISTRY SYSTEM MOST DETAILED NATIONAL DATA SOURCE CAPTURES:

| Age of victim | \checkmark | Sex of victim | \checkmark |
|--------------------|--------------|------------------------------|--------------|
| Type of water body | ✓ | Activity at time of drowning | \checkmark |

INTERVENTIONS Daycare services provided for pre-school children

| Swimming and water safety included in school curriculum |
|---|
| Barriers installed to limit access to water |
| Lifeguards present at public swimming venues |
| Rescue and resuscitation training programmes available |
| Operational search and rescue service present |
| Free weather alerts available |
| Operational disaster warning systems |
| Community resilience for managing flood risk exists |
| |

Community disaster resilience programs exist which specify drowning

POLICY AND LEGISLATION

| Policy for disaster risk management which specifies drowning | NATIONAL |
|---|----------|
| Legislation for fencing around private swimming pools | NO |
| Legislation for fencing around public swimming pools | NO |
| Legislation to ensure safety of domestic passenger water transport | NATIONAL |
| Legislation mandating lifejacket use when boating | NATIONAL |
| Regulations preventing alcohol consumption and/or sales near public waterbodies | NO |

AWARENESS RAISING

Drowning prevention mass media campaigns

Campaigns on child safety

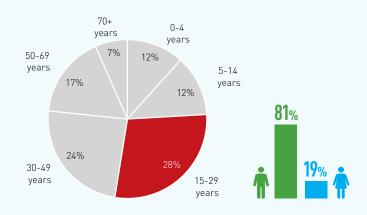
Campaigns highlighting the dangers of consuming alcohol before or during aquatic activities

National coverage Sub-national with extensive coverage Sub-national levels with limited coverage

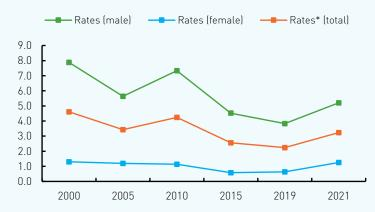
Not implemented

Don't know / did not provide

SHARE OF DROWNING DEATHS BY AGE GROUP AND SEX



RATE OF DROWNING DEATHS OVER TIME



* Rate = age standardized death rate

PAPUA NEW GUINEA

REPORTED FATALITIES (YEAR)^a: 14 (2021–2023)

WHO ESTIMATED DROWNING FATALITIES (YEAR)^b: 650 (2021)

WHO ESTIMATED DEATH RATE PER 100 000 POPULATION (YEAR)^b:

^a Data from St John Ambulance

^b Data from WHO Global Health Estimates. Numbers of deaths have been rounded according to the following scheme: < 100 rounded to nearest 1; 100–999 rounded to nearest 10; 1000–9999 rounded to nearest 100; and > 10 000 rounded to nearest 1000.

GOVERNANCE AND COORDINATION

POLICY AND LEGISLATION

drowning

water transport

near public waterbodies

Policy for disaster risk management which specifies

Legislation for fencing around **private** swimming pools

Legislation for fencing around **public** swimming pools

Legislation to ensure safety of domestic passenger

Legislation mandating lifejacket use when boating

| NATIONAL FOCAL POINT FOR DROWNING PREVENTION | X |
|--|---|
| NATIONAL DROWNING PREVENTION STRATEGY | × |
| NATIONAL COORDINATION MECHANISM FOR DROWNING PREVENTION | × |

GOVERNMENT SECTORS CONTRIBUTING TO DROWNING PREVENTION: Police | Transport | Maritime Safety

NON-GOVERNMENT SECTORS CONTRIBUTING TO DROWNING PREVENTION:

10 389 635 Lower middle income

POPULATION^c

UN World Population Prospects (2023)

INCOME GROUP^d

^d World Bank Income Groups

DATA

DROWNING DEATHS CAPTURED IN VITAL REGISTRY SYSTEM MOST DETAILED NATIONAL DATA SOURCE CAPTURES:

2 840

| Age of victim | \checkmark | Sex of victim | \checkmark |
|--------------------|--------------|------------------------------|--------------|
| Type of water body | ✓ | Activity at time of drowning | \checkmark |

INTERVENTIONS Daycare services provided for pre-school children

 Swimming and water safety included in school curriculum

 Barriers installed to limit access to water

 Lifeguards present at public swimming venues

 Rescue and resuscitation training programmes available

 Operational search and rescue service present

 Free weather alerts available

 Operational disaster warning systems

 Community resilience for managing flood risk exists

Community disaster resilience programs exist which specify drowning

AWARENESS RAISING

Drowning prevention mass media campaigns

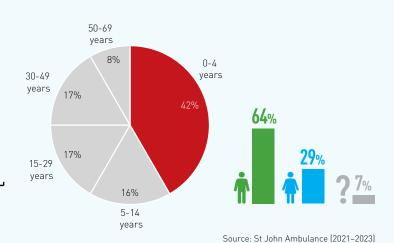
Campaigns on child safety

Campaigns highlighting the dangers of consuming alcohol before or during aquatic activities

National coverage Sub-national with extensive coverage Sub-national levels with limited coverage Not implemented

Don't know / did not provide

SHARE OF DROWNING DEATHS BY AGE GROUP AND SEX



RATE OF DROWNING DEATHS OVER TIME

Regulations preventing alcohol consumption and/or sales



* Rate = age standardized death rate

Source: Global Health Estimates Data, 2000-2021

GROSS NATIONAL INCOME PER CAPITA

•: 650 (2021)

6.5 (2021)

DON'T KNOW

NO

NO

SUB-NATIONAL

NATIONAL

NO

PARAGUAY

112 (2022) **REPORTED FATALITIES (YEAR)^a:**

WHO ESTIMATED DROWNING FATALITIES (YEAR)*: 93 (2021)

WHO ESTIMATED DEATH RATE PER 100 000 POPULATION (YEAR)^b:

Data from Ministry of Public Health and Social Welfare

Data from WHO Global Health Estimates. Numbers of deaths have been rounded according to the following scheme: < 100 rounded to nearest 1; 100–999 rounded to nearest 10; 1000–9999 rounded to nearest 100; and \geq 10 000 rounded to nearest 1000.

GOVERNANCE AND COORDINATION

POLICY AND LEGISLATION

drowning

water transport

near public waterbodies

Policy for disaster risk management which specifies

Legislation for fencing around private swimming pools

Legislation for fencing around **public** swimming pools

Legislation to ensure safety of domestic passenger

Legislation mandating lifejacket use when boating

Regulations preventing alcohol consumption and/or sales

| NATIONAL FOCAL POINT FOR DROWNING PREVENTION | X |
|--|---|
| NATIONAL DROWNING PREVENTION STRATEGY | X |
| NATIONAL COORDINATION MECHANISM FOR DROWNING PREVENTION | X |

GOVERNMENT SECTORS CONTRIBUTING TO DROWNING PREVENTION: Environment / Climate | Tourism | Military / Coastguard | Fisheries

NON-GOVERNMENT SECTORS CONTRIBUTING TO DROWNING **PREVENTION:**

Swimming associations | Search and rescue organizations | Fisher associations

| POPULATION ^c | | INCOME GROUP |
|--------------------------------|---|------------------------|
| 6 844 146 | - | Upper middle income |

GROSS NATIONAL INCOME PER CAPITA 6 200

UN World Population Prospects (2023)

^d World Bank Income Groups

DATA

1.4 (2021)

DON'T KNOW

NO

NO

NATIONAL

NATIONAL

NO

DROWNING DEATHS CAPTURED IN VITAL REGISTRY SYSTEM MOST DETAILED NATIONAL DATA SOURCE CAPTURES:

| Age of victim | \checkmark | Sex of victim | \checkmark |
|--------------------|--------------|------------------------------|--------------|
| Type of water body | ✓ | Activity at time of drowning | \checkmark |

INTERVENTIONS idad far pro, school childra

| Daycare services provided for pre-school children |
|---|
| Swimming and water safety included in school curriculum |
| Barriers installed to limit access to water |
| Lifeguards present at public swimming venues |
| Rescue and resuscitation training programmes available |
| Operational search and rescue service present |
| Free weather alerts available |
| Operational disaster warning systems |
| Community resilience for managing flood risk exists |
| |

Community disaster resilience programs exist which specify drowning

AWARENESS RAISING

Drowning prevention mass media campaigns

Campaigns on child safety

Campaigns highlighting the dangers of consuming alcohol before or during aquatic activities

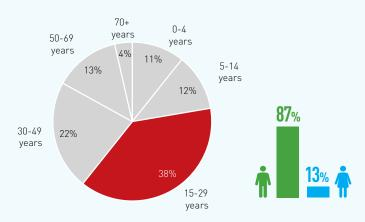
National coverage Sub-national with extensive coverage

Sub-national levels with limited coverage

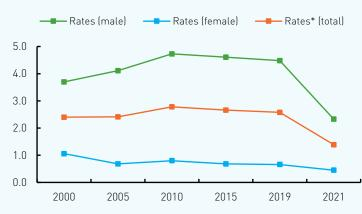
Not implemented

Don't know / did not provide

SHARE OF DROWNING DEATHS BY AGE GROUP AND SEX



RATE OF DROWNING DEATHS OVER TIME



* Rate = age standardized death rate

Source: Global Health Estimates Data, 2000-2021

Source: Ministry of Public Health and Social Welfare (2022)

REPORTED FATALITIES (YEAR)^a:

178 (2021)

1.5 (2021)

NO

NO

NO

WHO ESTIMATED DROWNING FATALITIES (YEAR)*: 500 (2021)

WHO ESTIMATED DEATH RATE PER 100 000 POPULATION (YEAR)^b:

- ^a Data from Ministry of Health
- Data from WHO Global Health Estimates. Numbers of deaths have been rounded according to the following scheme: < 100 rounded to nearest 1; 100–999 rounded to nearest 10; 1000–9999 rounded to nearest 100; and > 10 000 rounded to nearest 1000.

GOVERNANCE AND COORDINATION

| NATIONAL FOCAL POINT FOR DROWNING PREVENTION | X |
|--|---|
| NATIONAL DROWNING PREVENTION STRATEGY | X |
| NATIONAL COORDINATION MECHANISM FOR DROWNING PREVENTION | X |

GOVERNMENT SECTORS CONTRIBUTING TO DROWNING PREVENTION: Health | Police | Disaster Risk Reduction | Sport and Leisure | Education |

Military / Coastguard | District and Provincial Municipalities

NON-GOVERNMENT SECTORS CONTRIBUTING TO DROWNING **PREVENTION:**

Search and rescue organizations

POLICY AND LEGISLATION Policy for disaster risk management which specifies drowning Legislation for fencing around private swimming pools Legislation for fencing around **public** swimming pools Legislation to ensure safety of domestic passenger NATIONAL

| water transport | |
|---|--------------|
| Legislation mandating lifejacket use when boating | SUB-NATIONAL |
| Regulations preventing alcohol consumption and/or sales near public waterbodies | NATIONAL |

POPULATION^c **INCOME GROUP**^d 33 845 617

Upper middle income

GROSS NATIONAL INCOME PER CAPITA 6 9 9 0

UN World Population Prospects (2023)

^d World Bank Income Groups

DATA

DROWNING DEATHS CAPTURED IN VITAL REGISTRY SYSTEM MOST DETAILED NATIONAL DATA SOURCE CAPTURES:

| Age of victim | \checkmark | Sex of victim | \checkmark |
|--------------------|--------------|------------------------------|--------------|
| Type of water body | ✓ | Activity at time of drowning | \checkmark |

INTERVENTIONS Daycare services provided for pre-school children

| Swimming and water safety included in school curriculum | |
|---|--|
| Barriers installed to limit access to water | |
| Lifeguards present at public swimming venues | |
| Rescue and resuscitation training programmes available | |
| Operational search and rescue service present | |
| Free weather alerts available | |
| Operational disaster warning systems | |
| Community resilience for managing flood risk exists | |
| | |

Community disaster resilience programs exist which specify drowning

AWARENESS RAISING

Drowning prevention mass media campaigns

Campaigns on child safety

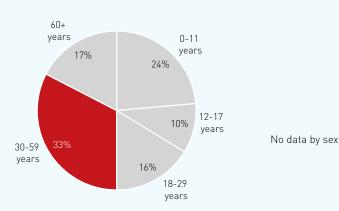
Campaigns highlighting the dangers of consuming alcohol before or during aquatic activities

National coverage Sub-national with extensive coverage Sub-national levels with limited coverage

Not implemented

Don't know / did not provide

SHARE OF DROWNING DEATHS BY AGE GROUP AND SEX



RATE OF DROWNING DEATHS OVER TIME



* Rate = age standardized death rate

PHILIPPINES

REPORTED FATALITIES (YEAR)^a:

3 582 (2022)

5.9 (2021)

WHO ESTIMATED DROWNING FATALITIES (YEAR)^b: 67 00 (2021)

WHO ESTIMATED DEATH RATE PER 100 000 POPULATION (YEAR)^b:

- Data from Philippine Statistics Authority
- Data from WHO Global Health Estimates. Numbers of deaths have been rounded according to the following scheme: < 100 rounded to nearest 1; 100–999 rounded to nearest 10; 1000–9999 rounded to nearest 100; and \geq 10 000 rounded to nearest 1000.

GOVERNANCE AND COORDINATION

NATIONAL FOCAL POINT FOR DROWNING PREVENTION

NATIONAL DROWNING PREVENTION STRATEGY

NATIONAL COORDINATION MECHANISM FOR **DROWNING PREVENTION**

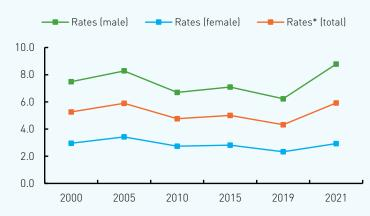
GOVERNMENT SECTORS CONTRIBUTING TO DROWNING PREVENTION: Health | Police | Transport | Maritime Safety | Disaster Risk Reduction | Environment / Climate | Sport and Leisure | Education | Tourism | Military / Coastguard | Fisheries

NON-GOVERNMENT SECTORS CONTRIBUTING TO DROWNING **PREVENTION:**

Lifesaving organizations | Swimming associations | Research organizations | Search and rescue organizations | Fisher associations

| POLICY AND LEGISLATION | | | |
|---|----------|--|--|
| Policy for disaster risk management which specifies drowning | NATIONAL | | |
| Legislation for fencing around private swimming pools | NO | | |
| Legislation for fencing around public swimming pools | NO | | |
| Legislation to ensure safety of domestic passenger water transport | NATIONAL | | |
| Legislation mandating lifejacket use when boating | NATIONAL | | |
| Regulations preventing alcohol consumption and/or sales near public waterbodies | NO | | |

RATE OF DROWNING DEATHS OVER TIME



* Rate = age standardized death rate

Source: Global Health Estimates Data, 2000-2021

POPULATION^c **INCOME GROUP**^d 114 891 199

Lower middle income

GROSS NATIONAL INCOME PER CAPITA 4 2 3 0

UN World Population Prospects (2023)

^d World Bank Income Groups

DATA

DROWNING DEATHS CAPTURED IN VITAL REGISTRY SYSTEM MOST DETAILED NATIONAL DATA SOURCE CAPTURES:

| Age of victim | \checkmark | Sex of victim | \checkmark |
|--------------------|--------------|------------------------------|--------------|
| Type of water body | \checkmark | Activity at time of drowning | \checkmark |

INTERVENTIONS

| Daycare services provided for pre-school children | |
|---|--|
| Swimming and water safety included in school curriculum | |
| Barriers installed to limit access to water | |
| Lifeguards present at public swimming venues | |
| Rescue and resuscitation training programmes available | |
| Operational search and rescue service present | |
| Free weather alerts available | |
| Operational disaster warning systems | |
| Community resilience for managing flood risk exists | |
| Community disaster resilience programs exist which specify drowning | |

AWARENESS RAISING

Drowning prevention mass media campaigns

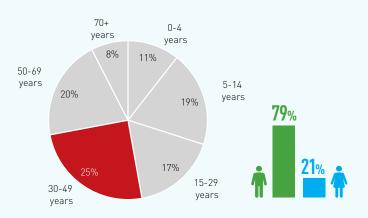
Campaigns on child safety

Campaigns highlighting the dangers of consuming alcohol before or during aquatic activities

National coverage Sub-national with extensive coverage Sub-national levels with limited coverage

Not implemented

Don't know / did not provide



POLAND

REPORTED FATALITIES (YEAR)^a:

695 (2022)

1.3 (2021)

WHO ESTIMATED DROWNING FATALITIES (YEAR)*: 490 (2021)

WHO ESTIMATED DEATH RATE PER 100 000 POPULATION (YEAR)^b:

^a Data from Statistics Poland

Data from WHO Global Health Estimates. Numbers of deaths have been rounded according to the following scheme: < 100 rounded to nearest 1; 100–999 rounded to nearest 10; 1000–9999 rounded to nearest 100; and > 10 000 rounded to nearest 1000.

GOVERNANCE AND COORDINATION

| NATIONAL FOCAL POINT FOR DROWNING PREVENTION | X |
|--|---|
| NATIONAL DROWNING PREVENTION STRATEGY | X |
| NATIONAL COORDINATION MECHANISM FOR DROWNING PREVENTION | X |

GOVERNMENT SECTORS CONTRIBUTING TO DROWNING PREVENTION: Police | Maritime Safety | Education | Local Government

NON-GOVERNMENT SECTORS CONTRIBUTING TO DROWNING **PREVENTION:**

Lifesaving organizations | Swimming associations

| POLICY AND LEGISLATION | |
|--|----------|
| Policy for disaster risk management which specifies drowning | NO |
| Legislation for fencing around private swimming pools | NO |
| Legislation for fencing around public swimming pools | NO |
| Legislation to ensure safety of domestic passenger water transport | NATIONAL |
| Legislation mandating lifejacket use when boating | NATIONAL |
| Regulations preventing alcohol consumption and/or sales | NO |

RATE OF DROWNING DEATHS OVER TIME

near public waterbodies



* Rate = age standardized death rate Source: Global Health Estimates Data, 2000-2021

POPULATION^c **INCOME GROUP**^d 38 762 844 High income

GROSS NATIONAL INCOME PER CAPITA 19 730

^c UN World Population Prospects (2023)

^d World Bank Income Groups

DATA

DROWNING DEATHS CAPTURED IN VITAL REGISTRY SYSTEM MOST DETAILED NATIONAL DATA SOURCE CAPTURES:

| Age of victim | Sex of victim | \checkmark |
|--------------------|------------------------------|--------------|
| Type of water body | Activity at time of drowning | \checkmark |

INTERVENTIONS

| Daycare services provided for pre-school children |
|---|
| Swimming and water safety included in school curriculum |
| Barriers installed to limit access to water |
| Lifeguards present at public swimming venues |
| Rescue and resuscitation training programmes available |
| Operational search and rescue service present |
| Free weather alerts available |
| Operational disaster warning systems |
| Community resilience for managing flood risk exists |
| |

Community disaster resilience programs exist which specify drowning

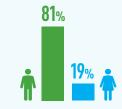
AWARENESS RAISING

Drowning prevention mass media campaigns

Campaigns on child safety

Campaigns highlighting the dangers of consuming alcohol before or during aquatic activities

National coverage Sub-national with extensive coverage Sub-national levels with limited coverage Not implemented Don't know / did not provide





PORTUGAL

REPORTED FATALITIES (YEAR)^a: 174 (2021)

WHO ESTIMATED DROWNING FATALITIES (YEAR)^b: 83 (2021)

WHO ESTIMATED DEATH RATE PER 100 000 POPULATION (YEAR)^b:

^a Data from Statistics Portugal

^b Data from WHO Global Health Estimates. Numbers of deaths have been rounded according to the following scheme: < 100 rounded to nearest 1; 100–999 rounded to nearest 10; 1000–9999 rounded to nearest 100; and > 10 000 rounded to nearest 1000.

GOVERNANCE AND COORDINATION

| NATIONAL FOCAL POINT FOR DROWNING PREVENTION | |
|--|--|
| NATIONAL DROWNING PREVENTION STRATEGY | |
| NATIONAL COORDINATION MECHANISM FOR DROWNING PREVENTION | |

GOVERNMENT SECTORS CONTRIBUTING TO DROWNING PREVENTION:

Health | Police | Maritime Safety | Sport and Leisure | Education | Tourism | Fisheries | Defesa do Consumidor | Autoridade Marítima Nacional | Guarda Nacional Republicana | Forças Armadas

NON-GOVERNMENT SECTORS CONTRIBUTING TO DROWNING PREVENTION:

Lifesaving organizations | Swimming associations | Research organizations | Fisher associations

| POPULATION ^c | INCOME GROUP ^d |
|--------------------------------|---------------------------|
| 10 430 738 | High income |

GROSS NATIONAL INCOME PER CAPITA 26 270

^c UN World Population Prospects (2023)

^d World Bank Income Groups

DATA

0.8 (2021)

✓ ✓

DROWNING DEATHS CAPTURED IN VITAL REGISTRY SYSTEM XOST DETAILED NATIONAL DATA SOURCE CAPTURES:

| Age of victim | \checkmark | Sex of victim | \checkmark |
|--------------------|--------------|------------------------------|--------------|
| Type of water body | ✓ | Activity at time of drowning | \checkmark |

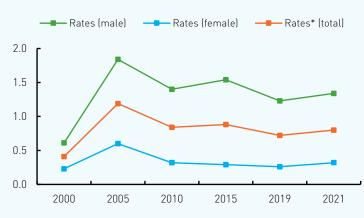
INTERVENTIONS

| Daycare services provided for pre-school children | |
|---|--|
| Swimming and water safety included in school curriculum | |
| Barriers installed to limit access to water | |
| Lifeguards present at public swimming venues | |
| Rescue and resuscitation training programmes available | |
| Operational search and rescue service present | |
| Free weather alerts available | |
| Operational disaster warning systems | |
| Community resilience for managing flood risk exists | |
| Community disaster resilience programs exist which specify drowning | |

POLICY AND LEGISLATION

| Policy for disaster risk management which specifies drowning | NO |
|---|--------------|
| Legislation for fencing around private swimming pools | NO |
| Legislation for fencing around public swimming pools | NO |
| Legislation to ensure safety of domestic passenger water transport | NATIONAL |
| Legislation mandating lifejacket use when boating | NATIONAL |
| Regulations preventing alcohol consumption and/or sales near public waterbodies | SUB-NATIONAL |

RATE OF DROWNING DEATHS OVER TIME



* Rate = age standardized death rate

Source: Global Health Estimates Data, 2000-2021

AWARENESS RAISING

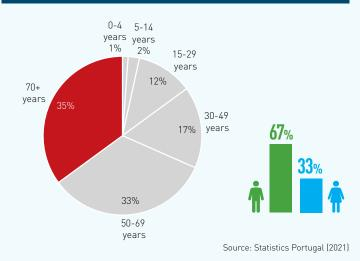
Drowning prevention mass media campaigns

Campaigns on child safety

Campaigns highlighting the dangers of consuming alcohol before or during aquatic activities

National coverage Sub-national with extensive coverage Sub-national levels with limited coverage Not implemented

Don't know / did not provide



QATAR

REPORTED FATALITIES (YEAR)^a: 19 (2022)

WHO ESTIMATED DROWNING FATALITIES (YEAR)^b: 40 (2021)

WHO ESTIMATED DEATH RATE PER 100 000 POPULATION (YEAR)^b:

- ^a Data from Ministry of Health Information Department
- ^b Data from WHO Global Health Estimates. Numbers of deaths have been rounded according to the following scheme: < 100 rounded to nearest 1; 100–999 rounded to nearest 10; 1000–9999 rounded to nearest 100; and > 10 000 rounded to nearest 1000.

GOVERNANCE AND COORDINATION

| NATIONAL FOCAL POINT FOR DROWNING PREVENTION | X |
|--|---|
| NATIONAL DROWNING PREVENTION STRATEGY | X |
| NATIONAL COORDINATION MECHANISM FOR DROWNING PREVENTION | X |

GOVERNMENT SECTORS CONTRIBUTING TO DROWNING PREVENTION:

Health | Police | Transport | Maritime Safety | Sport and Leisure | Education | Tourism | Military / Coastguard | Fisheries | Council of Civil Defence | Metrological Authority

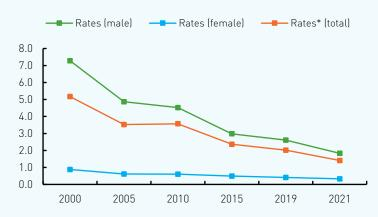
NON-GOVERNMENT SECTORS CONTRIBUTING TO DROWNING PREVENTION:

Swimming associations | Research organizations | Qatar Red Crescent

POLICY AND LEGISLATION

| Policy for disaster risk management which specifies drowning | NO |
|---|----------|
| Legislation for fencing around private swimming pools | NO |
| Legislation for fencing around public swimming pools | NO |
| Legislation to ensure safety of domestic passenger water transport | NATIONAL |
| Legislation mandating lifejacket use when boating | NATIONAL |
| Regulations preventing alcohol consumption and/or sales near public waterbodies | NO |

RATE OF DROWNING DEATHS OVER TIME



* Rate = age standardized death rate

Source: Global Health Estimates Data, 2000-2021

| POPULATION ^c | 1 | INCOME GROUP |
|--------------------------------|---|--------------|
| 2 979 082 | | High income |

GROSS NATIONAL INCOME PER CAPITA 70 070

UN World Population Prospects (2023)

^d World Bank Income Groups

DATA

1.4 (2021)

DROWNING DEATHS CAPTURED IN VITAL REGISTRY SYSTEM MOST DETAILED NATIONAL DATA SOURCE CAPTURES:

| Age of victim | \checkmark | Sex of victim | \checkmark |
|--------------------|--------------|------------------------------|--------------|
| Type of water body | ✓ | Activity at time of drowning | \checkmark |

INTERVENTIONS

| Daycare services provided for pre-school children |
|---|
| Swimming and water safety included in school curriculum |
| Barriers installed to limit access to water |
| Lifeguards present at public swimming venues |
| Rescue and resuscitation training programmes available |
| Operational search and rescue service present |
| Free weather alerts available |
| Operational disaster warning systems |
| Community resilience for managing flood risk exists |
| |

Community disaster resilience programs exist which specify drowning

AWARENESS RAISING

Drowning prevention mass media campaigns

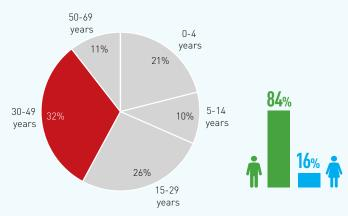
Campaigns on child safety

Campaigns highlighting the dangers of consuming alcohol before or during aquatic activities

National coverage
Sub-national with extensive coverage
Sub-national levels with limited coverage
Not implemented

Don't know / did not provide

SHARE OF DROWNING DEATHS BY AGE GROUP AND SEX



Source: Ministry of Health Information Department (2022)

REPUBLIC OF KOREA

REPORTED FATALITIES (YEAR)^a:

WHO ESTIMATED DROWNING FATALITIES (YEAR)^b: 500 (2021)

WHO ESTIMATED DEATH RATE PER 100 000 POPULATION (YEAR)^b:

^a Data from Vital Statistics

^b Data from WHO Global Health Estimates. Numbers of deaths have been rounded according to the following scheme: < 100 rounded to nearest 1; 100–999 rounded to nearest 10; 1000–9999 rounded to nearest 100; and > 10 000 rounded to nearest 1000.

GOVERNANCE AND COORDINATION

| NATIONAL FOCAL POINT FOR DROWNING PREVENTION | X |
|--|--------------|
| NATIONAL DROWNING PREVENTION STRATEGY | \checkmark |
| NATIONAL COORDINATION MECHANISM FOR DROWNING PREVENTION | X |

GOVERNMENT SECTORS CONTRIBUTING TO DROWNING PREVENTION: Maritime Safety | Disaster Risk Reduction | Environment / Climate | Sport and Leisure | Education | Military / Coastquard

NON-GOVERNMENT SECTORS CONTRIBUTING TO DROWNING PREVENTION:

Lifesaving organizations \mid Swimming associations \mid Search and rescue organizations

| POPULATION ^c | INCOME GROUP |
|--------------------------------|--------------|
| 51 748 739 | High income |

GROSS NATIONAL INCOME PER CAPITA 35 490

UN World Population Prospects (2023)

^d World Bank Income Groups

DATA

473 (2022)

1.0 (2021)

DROWNING DEATHS CAPTURED IN VITAL REGISTRY SYSTEM MOST DETAILED NATIONAL DATA SOURCE CAPTURES:

| Age of victim | | Sex of victim | \checkmark |
|--------------------|---|------------------------------|--------------|
| Type of water body | ✓ | Activity at time of drowning | \checkmark |

INTERVENTIONS Daycare services provided for pre-school children Swimming and water safety included in school curriculum

Barriers installed to limit access to water

 Lifeguards present at public swimming venues

 Rescue and resuscitation training programmes available

 Operational search and rescue service present

 Free weather alerts available

 Operational disaster warning systems

 Community resilience for managing flood risk exists

Community disaster resilience programs exist which specify drowning

POLICY AND LEGISLATION

| Policy for disaster risk management which specifies drowning | NATIONAL |
|---|----------|
| Legislation for fencing around private swimming pools | NO |
| Legislation for fencing around public swimming pools | NO |
| Legislation to ensure safety of domestic passenger water transport | NATIONAL |
| Legislation mandating lifejacket use when boating | NATIONAL |
| Regulations preventing alcohol consumption and/or sales near public waterbodies | NATIONAL |

AWARENESS RAISING

Drowning prevention mass media campaigns

Campaigns on child safety

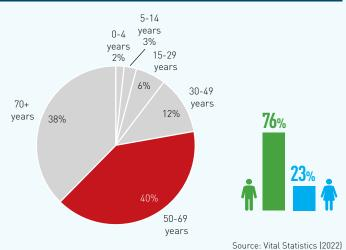
Campaigns highlighting the dangers of consuming alcohol before or during aquatic activities

National coverage Sub-national with extensive coverage Sub-national levels with limited coverage

Not implemented

Don't know / did not provide

SHARE OF DROWNING DEATHS BY AGE GROUP AND SEX



RATE OF DROWNING DEATHS OVER TIME



* Rate = age standardized death rate

REPUBLIC OF MOLDOVA

REPORTED FATALITIES (YEAR)*: 92 (2022)

WHO ESTIMATED DROWNING FATALITIES (YEAR)^b: 110 (2021)

WHO ESTIMATED DEATH RATE PER 100 000 POPULATION (YEAR)^b:

^a Data from National Bureau of Statistics

^b Data from WHO Global Health Estimates. Numbers of deaths have been rounded according to the following scheme: < 100 rounded to nearest 1; 100–999 rounded to nearest 10; 1000–9999 rounded to nearest 100; and > 10 000 rounded to nearest 1000.

GOVERNANCE AND COORDINATION

NATIONAL FOCAL POINT FOR DROWNING PREVENTIONImage: Constraint of the second second

GOVERNMENT SECTORS CONTRIBUTING TO DROWNING PREVENTION: Police | Disaster Risk Reduction | Local Public Administration

NON-GOVERNMENT SECTORS CONTRIBUTING TO DROWNING PREVENTION:

Lifesaving organizations | Search and rescue organizations

| POLICY AND LEGISLATION | |
|---|----------|
| Policy for disaster risk management which specifies drowning | NO |
| Legislation for fencing around private swimming pools | NO |
| Legislation for fencing around public swimming pools | NO |
| Legislation to ensure safety of domestic passenger water transport | NATIONAL |
| Legislation mandating lifejacket use when boating | NATIONAL |
| Regulations preventing alcohol consumption and/or sales near public waterbodies | NO |

POPULATIONINCOME GROUP3 067 070Upper middle
income

GROSS NATIONAL INCOME PER CAPITA 6 110

UN World Population Prospects (2023)

^d World Bank Income Groups

DATA

3.6 (2021)

DROWNING DEATHS CAPTURED IN VITAL REGISTRY SYSTEM MOST DETAILED NATIONAL DATA SOURCE CAPTURES:

| Age of victim | \checkmark | Sex of victim | \checkmark |
|--------------------|--------------|------------------------------|--------------|
| Type of water body | ✓ | Activity at time of drowning | \checkmark |

INTERVENTIONS

| Daycare services provided for pre-school children |
|---|
| Swimming and water safety included in school curriculum |
| Barriers installed to limit access to water |
| Lifeguards present at public swimming venues |
| Rescue and resuscitation training programmes available |
| Operational search and rescue service present |
| Free weather alerts available |
| Operational disaster warning systems |
| Community resilience for managing flood risk exists |
| |

Community disaster resilience programs exist which specify drowning

AWARENESS RAISING

Drowning prevention mass media campaigns

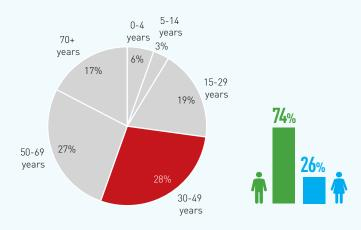
Campaigns on child safety

Campaigns highlighting the dangers of consuming alcohol before or during aquatic activities

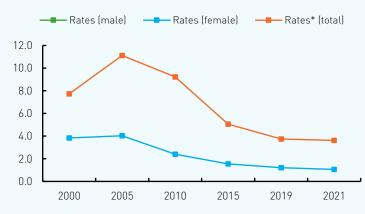
National coverage Sub-national with extensive coverage Sub-national levels with limited coverage Not implemented

Don't know / did not provide

SHARE OF DROWNING DEATHS BY AGE GROUP AND SEX



RATE OF DROWNING DEATHS OVER TIME



* Rate = age standardized death rate

ROMANIA

REPORTED FATALITIES (YEAR)^a:

457 (2022)

3.2 (2021)

WHO ESTIMATED DROWNING FATALITIES (YEAR)^b: 620 (2021)

WHO ESTIMATED DEATH RATE PER 100 000 POPULATION (YEAR)^b:

^a Data from National Institute of Statistics

Data from WHO Global Health Estimates. Numbers of deaths have been rounded according to the following scheme: < 100 rounded to nearest 1; 100–999 rounded to nearest 10; 1000–9999 rounded to nearest 100; and > 10 000 rounded to nearest 1000. b

GOVERNANCE AND COORDINATION

| NATIONAL FOCAL POINT FOR DROWNING PREVENTION | \checkmark |
|--|--------------|
| NATIONAL DROWNING PREVENTION STRATEGY | X |
| NATIONAL COORDINATION MECHANISM FOR DROWNING PREVENTION | X |

GOVERNMENT SECTORS CONTRIBUTING TO DROWNING PREVENTION: Health | Maritime Safety | Disaster Risk Reduction

NON-GOVERNMENT SECTORS CONTRIBUTING TO DROWNING **PREVENTION:**

Lifesaving organizations | Swimming associations

| POLICY AND LEGISLATION | |
|---|------------|
| Policy for disaster risk management which specifies drowning | DON'T KNOW |
| Legislation for fencing around private swimming pools | NO |
| Legislation for fencing around public swimming pools | NO |
| Legislation to ensure safety of domestic passenger water transport | NATIONAL |
| Legislation mandating lifejacket use when boating | NATIONAL |
| Regulations preventing alcohol consumption and/or sales near public waterbodies | NO |

RATE OF DROWNING DEATHS OVER TIME



* Rate = age standardized death rate

Source: Global Health Estimates Data, 2000-2021

| POPULATION ^c | 1 | INCOME GROUP |
|--------------------------------|---|--------------|
| 19 118 479 | | High income |

GROSS NATIONAL INCOME PER CAPITA 16 670

UN World Population Prospects (2023)

^d World Bank Income Groups

DATA

DROWNING DEATHS CAPTURED IN VITAL REGISTRY SYSTEM MOST DETAILED NATIONAL DATA SOURCE CAPTURES:

| Age of victim | \checkmark | Sex of victim | \checkmark |
|--------------------|--------------|------------------------------|--------------|
| Type of water body | \checkmark | Activity at time of drowning | X |

INTERVENTIONS

| Daycare services provided for pre-school children |
|---|
| Swimming and water safety included in school curriculum |
| Barriers installed to limit access to water |
| Lifeguards present at public swimming venues |
| Rescue and resuscitation training programmes available |
| Operational search and rescue service present |
| Free weather alerts available |
| Operational disaster warning systems |
| Community resilience for managing flood risk exists |
| |

Community disaster resilience programs exist which specify drowning

AWARENESS RAISING

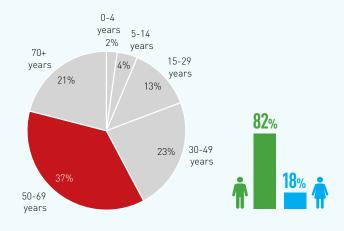
Drowning prevention mass media campaigns

Campaigns on child safety

Campaigns highlighting the dangers of consuming alcohol before or during aquatic activities

National coverage Sub-national with extensive coverage Sub-national levels with limited coverage Not implemented

Don't know / did not provide



RUSSIAN FEDERATION

REPORTED FATALITIES (YEAR)^a:

4 534 (2021)

3.0 (2021)

WHO ESTIMATED DROWNING FATALITIES (YEAR)^b: 4 300 (2021)

WHO ESTIMATED DEATH RATE PER 100 000 POPULATION (YEAR)^b:

^a Data from Statistical Office of Russia

^b Data from WHO Global Health Estimates. Numbers of deaths have been rounded according to the following scheme: < 100 rounded to nearest 1; 100–999 rounded to nearest 10; 1000–9999 rounded to nearest 100; and > 10 000 rounded to nearest 1000.

GOVERNANCE AND COORDINATION

NATIONAL FOCAL POINT FOR DROWNING PREVENTION

GOVERNMENT SECTORS CONTRIBUTING TO DROWNING PREVENTION: Environment / Climate | Sport and Leisure | Education

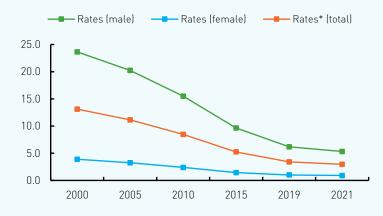
NON-GOVERNMENT SECTORS CONTRIBUTING TO DROWNING PREVENTION:

Lifesaving organizations | Search and rescue organizations

POLICY AND LEGISLATION Policy for disaster risk management which specifies drowning NATIONAL Legislation for fencing around private swimming pools NO Legislation for fencing around public swimming pools NO Legislation to ensure safety of domestic passenger water transport NATIONAL Legislation mandating lifejacket use when boating NATIONAL

Regulations preventing alcohol consumption and/or sales sub-national near public waterbodies

RATE OF DROWNING DEATHS OVER TIME



POPULATION^c 145 440 500 LINUWarld Devider Come GROSS NATIONAL INCOME PER CAPITA 14 250

^c UN World Population Prospects (2023)

^d World Bank Income Groups

DATA

DROWNING DEATHS CAPTURED IN VITAL REGISTRY SYSTEM MOST DETAILED NATIONAL DATA SOURCE CAPTURES:

| Age of victim | \checkmark | Sex of victim | \checkmark |
|--------------------|--------------|------------------------------|--------------|
| Type of water body | \checkmark | Activity at time of drowning | \checkmark |

INTERVENTIONS

| Daycare services provided for pre-school children |
|---|
| Swimming and water safety included in school curriculum |
| Barriers installed to limit access to water |
| Lifeguards present at public swimming venues |
| Rescue and resuscitation training programmes available |
| Operational search and rescue service present |
| Free weather alerts available |
| Operational disaster warning systems |
| Community resilience for managing flood risk exists |
| |

Community disaster resilience programs exist which specify drowning

AWARENESS RAISING

Drowning prevention mass media campaigns

Campaigns on child safety

Campaigns highlighting the dangers of consuming alcohol before or during aquatic activities

National coverage Sub-national with extensive coverage Sub-national levels with limited coverage

Not implemented

Don't know / did not provide

SHARE OF DROWNING DEATHS BY AGE GROUP AND SEX

No data

* Rate = age standardized death rate

RWANDA

REPORTED FATALITIES (YEAR)^a:

3 (2022)

5.9 (2021)

WHO ESTIMATED DROWNING FATALITIES (YEAR)^b: 800 (2021)

WHO ESTIMATED DEATH RATE PER 100 000 POPULATION (YEAR)^b:

- ^a Data from Medical Certificates of Cause of Death
- ^b Data from WHO Global Health Estimates. Numbers of deaths have been rounded according to the following scheme: < 100 rounded to nearest 1; 100–999 rounded to nearest 10; 1000–9999 rounded to nearest 100; and > 10 000 rounded to nearest 1000.

GOVERNANCE AND COORDINATION

| NATIONAL FOCAL POINT FOR DROWNING PREVENTION | \checkmark |
|--|--------------|
| NATIONAL DROWNING PREVENTION STRATEGY | X |
| NATIONAL COORDINATION MECHANISM FOR DROWNING PREVENTION | X |

GOVERNMENT SECTORS CONTRIBUTING TO DROWNING PREVENTION: Health | Police | Disaster Risk Reduction | Environment / Climate | Sport and Leisure | Education | Military / Coastguard

NON-GOVERNMENT SECTORS CONTRIBUTING TO DROWNING PREVENTION:

Swimming associations | Research organizations

| POLICY AND LEGISLATION | |
|---|--------------|
| Policy for disaster risk management which specifies drowning | NO |
| Legislation for fencing around private swimming pools | NATIONAL |
| Legislation for fencing around public swimming pools | NATIONAL |
| Legislation to ensure safety of domestic passenger water transport | NATIONAL |
| Legislation mandating lifejacket use when boating | SUB-NATIONAL |
| Regulations preventing alcohol consumption and/or sales near public waterbodies | NATIONAL |

POPULATION:INCOME GROUP*13 954 471Low income

GROSS NATIONAL INCOME PER CAPITA 980

^c UN World Population Prospects (2023)

^d World Bank Income Groups

DATA

DROWNING DEATHS CAPTURED IN VITAL REGISTRY SYSTEM MOST DETAILED NATIONAL DATA SOURCE CAPTURES:

| Age of victim | \checkmark | Sex of victim | \checkmark |
|--------------------|--------------|------------------------------|--------------|
| Type of water body | ✓ | Activity at time of drowning | \checkmark |

INTERVENTIONS Daycare services provided for pre-school childrer

| Daycare services provided for pre-school children |
|---|
| Swimming and water safety included in school curriculum |
| Barriers installed to limit access to water |
| Lifeguards present at public swimming venues |
| Rescue and resuscitation training programmes available |
| Operational search and rescue service present |
| Free weather alerts available |
| Operational disaster warning systems |
| Community resilience for managing flood risk exists |
| |

Community disaster resilience programs exist which specify drowning

AWARENESS RAISING

Drowning prevention mass media campaigns

Campaigns on child safety

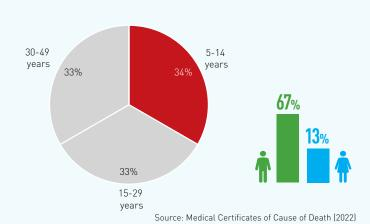
Campaigns highlighting the dangers of consuming alcohol before or during aquatic activities

National coverage Sub-national with extensive coverage Sub-national levels with limited coverage

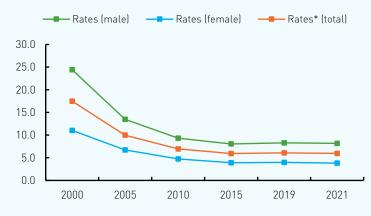
Not implemented

Don't know / did not provide

SHARE OF DROWNING DEATHS BY AGE GROUP AND SEX



RATE OF DROWNING DEATHS OVER TIME



* Rate = age standardized death rate

SAN MARINO

0 (2022) **REPORTED FATALITIES (YEAR)^a:**

WHO ESTIMATED DROWNING FATALITIES (YEAR)*: 0 (2021)

WHO ESTIMATED DEATH RATE PER

100 000 POPULATION (YEAR)^b:

a Data from Office of Statistics

^b Data from WHO Global Health Estimates. Numbers of deaths have been rounded according to the following scheme: < 100 rounded to nearest 1; 100–999 rounded to nearest 10; 1000–9999 rounded to nearest 100; and > 10 000 rounded to nearest 1000.

GOVERNANCE AND COORDINATION

| NATIONAL FOCAL POINT FOR DROWNING PREVENTION | \checkmark |
|--|--------------|
| NATIONAL DROWNING PREVENTION STRATEGY | X |
| NATIONAL COORDINATION MECHANISM FOR DROWNING PREVENTION | × |

GOVERNMENT SECTORS CONTRIBUTING TO DROWNING PREVENTION: Health | Sport and Leisure

NON-GOVERNMENT SECTORS CONTRIBUTING TO DROWNING PREVENTION:

Swimming associations

| POLICY AND LEGISLATION | |
|---|----|
| Policy for disaster risk management which specifies drowning | NO |
| Legislation for fencing around private swimming pools | NO |
| Legislation for fencing around public swimming pools | NO |
| Legislation to ensure safety of domestic passenger water transport | NO |
| Legislation mandating lifejacket use when boating | NO |
| Regulations preventing alcohol consumption and/or sales near public waterbodies | NO |

RATE OF DROWNING DEATHS OVER TIME

Global Health Estimate data not available

| POPULATION ^c | INCOME GROUP |
|--------------------------------|--------------|
| 33 733 | High income |

GROSS NATIONAL INCOME PER CAPITA 47 120

UN World Population Prospects (2023)

^d World Bank Income Groups

DATA

0.0 (2021)

DROWNING DEATHS CAPTURED IN VITAL REGISTRY SYSTEM \checkmark MOST DETAILED NATIONAL DATA SOURCE CAPTURES:

| Age of victim | \checkmark | Sex of victim | \checkmark |
|--------------------|--------------|------------------------------|--------------|
| Type of water body | X | Activity at time of drowning | X |

INTERVENTIONS

| Daycare services provided for pre-school children |
|---|
| Swimming and water safety included in school curriculum |
| Barriers installed to limit access to water |
| Lifeguards present at public swimming venues |
| Rescue and resuscitation training programmes available |
| Operational search and rescue service present |
| Free weather alerts available |
| Operational disaster warning systems |
| Community resilience for managing flood risk exists |
| |

Community disaster resilience programs exist which specify drowning

AWARENESS RAISING

Drowning prevention mass media campaigns

Campaigns on child safety

Campaigns highlighting the dangers of consuming alcohol before or during aquatic activities

National coverage Sub-national with extensive coverage Sub-national levels with limited coverage Not implemented

Don't know / did not provide

SHARE OF DROWNING DEATHS BY AGE GROUP AND SEX

No drowning deaths reported for 2022

SAUDI ARABIA

REPORTED FATALITIES (YEAR)^a:

WHO ESTIMATED DROWNING FATALITIES (YEAR)*: 470 (2021)

WHO ESTIMATED DEATH RATE PER 100 000 POPULATION (YEAR)^b:

- ^a Data from Ministry of Health
- Data from WHO Global Health Estimates. Numbers of deaths have been rounded according to the following scheme: < 100 rounded to nearest 1; 100–999 rounded to nearest 10; 1000–9999 rounded to nearest 100; and > 10 000 rounded to nearest 1000.

GOVERNANCE AND COORDINATION

| NATIONAL FOCAL POINT FOR DROWNING PREVENTION | \checkmark |
|--|--------------|
| NATIONAL DROWNING PREVENTION STRATEGY | \checkmark |
| NATIONAL COORDINATION MECHANISM FOR DROWNING PREVENTION | \checkmark |

GOVERNMENT SECTORS CONTRIBUTING TO DROWNING PREVENTION:

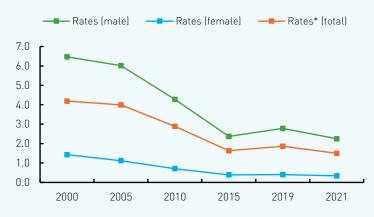
Health | Police | Transport | Maritime Safety | Disaster Risk Reduction | Environment / Climate | Sport and Leisure | Education | Tourism | Military / Coastguard | Fisheries | Rescue and Water Safety Union | Public Health Authority | Civil Defense

NON-GOVERNMENT SECTORS CONTRIBUTING TO DROWNING **PREVENTION:**

Lifesaving organizations | Research organizations | Search and rescue organizations | Fisher associations

| POLICY AND LEGISLATION | |
|---|----------|
| Policy for disaster risk management which specifies drowning | NATIONAL |
| Legislation for fencing around private swimming pools | NATIONAL |
| Legislation for fencing around public swimming pools | NATIONAL |
| Legislation to ensure safety of domestic passenger water transport | NATIONAL |
| Legislation mandating lifejacket use when boating | NATIONAL |
| Regulations preventing alcohol consumption and/or sales near public waterbodies | NATIONAL |

RATE OF DROWNING DEATHS OVER TIME



* Rate = age standardized death rate

Source: Global Health Estimates Data, 2000-2021

POPULATION^c **INCOME GROUP**^d 33 264 292 High income

GROSS NATIONAL INCOME PER CAPITA 28 690

- UN World Population Prospects (2023)
- ^d World Bank Income Groups

DATA

387 (2022)

1.5 (2021)

DROWNING DEATHS CAPTURED IN VITAL REGISTRY SYSTEM MOST DETAILED NATIONAL DATA SOURCE CAPTURES:

| Age of victim | Sex of victim | \checkmark |
|--------------------|------------------------------|--------------|
| Type of water body | Activity at time of drowning | \checkmark |

INTERVENTIONS

| Daycare services provided for pre-school children | |
|---|--|
| Swimming and water safety included in school curriculum | |
| Barriers installed to limit access to water | |
| Lifeguards present at public swimming venues | |
| Rescue and resuscitation training programmes available | |
| Operational search and rescue service present | |
| Free weather alerts available | |
| Operational disaster warning systems | |
| Community resilience for managing flood risk exists | |
| Community disaster resilience programs exist which specify drowning | |

AWARENESS RAISING

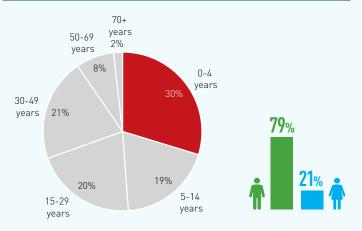
Drowning prevention mass media campaigns

Campaigns on child safety

Campaigns highlighting the dangers of consuming alcohol before or during aquatic activities

National coverage Sub-national with extensive coverage Sub-national levels with limited coverage Not implemented

Don't know / did not provide



SENEGAL

REPORTED FATALITIES (YEAR)^a:

244 (2022)

4.6 (2021)

WHO ESTIMATED DROWNING FATALITIES (YEAR)^b: 790 (2021)

WHO ESTIMATED DEATH RATE PER 100 000 POPULATION (YEAR)^b:

- ^a Data from National Fire Brigade
- Data from WHO Global Health Estimates. Numbers of deaths have been rounded according to the following scheme: < 100 rounded to nearest 1; 100–999 rounded to nearest 10; 1000–9999 rounded to nearest 100; and > 10 000 rounded to nearest 1000.

GOVERNANCE AND COORDINATION

| NATIONAL FOCAL POINT FOR DROWNING PREVENTION | \checkmark |
|--|--------------|
| NATIONAL DROWNING PREVENTION STRATEGY | \checkmark |
| NATIONAL COORDINATION MECHANISM FOR DROWNING PREVENTION | \checkmark |

GOVERNMENT SECTORS CONTRIBUTING TO DROWNING PREVENTION:

Health | Police | Transport | Maritime Safety | Disaster Risk Reduction | Environment / Climate | Sport and Leisure | Education | Military / Coastguard | Fisheries | Hygiène publique | Assainissement

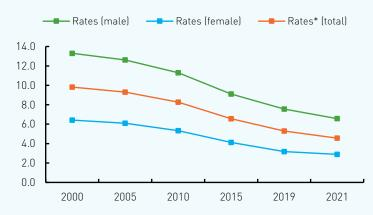
NON-GOVERNMENT SECTORS CONTRIBUTING TO DROWNING **PREVENTION:**

Lifesaving organizations | Swimming associations | Fisher associations

POLICY AND LEGISLATION

| Policy for disaster risk management which specifies drowning | NO |
|---|----------|
| Legislation for fencing around private swimming pools | NO |
| Legislation for fencing around public swimming pools | NO |
| Legislation to ensure safety of domestic passenger water transport | NATIONAL |
| Legislation mandating lifejacket use when boating | NATIONAL |
| Regulations preventing alcohol consumption and/or sales near public waterbodies | NATIONAL |

RATE OF DROWNING DEATHS OVER TIME



* Rate = age standardized death rate

Source: Global Health Estimates Data, 2000-2021

POPULATION^c **INCOME GROUP**^d 18 077 573

Lower middle income

GROSS NATIONAL INCOME PER CAPITA 1 660

UN World Population Prospects (2023)

^d World Bank Income Groups

DATA

DROWNING DEATHS CAPTURED IN VITAL REGISTRY SYSTEM X MOST DETAILED NATIONAL DATA SOURCE CAPTURES:

| Age of victim | × | Sex of victim | X |
|--------------------|---|------------------------------|---|
| Type of water body | × | Activity at time of drowning | X |

INTERVENTIONS

| Daycare services provided for pre-school children | |
|---|--|
| Swimming and water safety included in school curriculum | |
| Barriers installed to limit access to water | |
| Lifeguards present at public swimming venues | |
| Rescue and resuscitation training programmes available | |
| Operational search and rescue service present | |
| Free weather alerts available | |
| Operational disaster warning systems | |
| Community resilience for managing flood risk exists | |
| Community disaster resilience programs exist which specify drowning | |

AWARENESS RAISING

Drowning prevention mass media campaigns

Campaigns on child safety

Campaigns highlighting the dangers of consuming alcohol before or during aquatic activities

National coverage Sub-national with extensive coverage Sub-national levels with limited coverage Not implemented

- Don't know / did not provide

SHARE OF DROWNING DEATHS BY AGE GROUP AND SEX

SERBIA

REPORTED FATALITIES (YEAR)^a:

WHO ESTIMATED DROWNING FATALITIES (YEAR)*: 69 (2021)

WHO ESTIMATED DEATH RATE PER 100 000 POPULATION (YEAR) :

- ^a Data from Republic of Serbia Vital Statistic Registry Database
- Data from WHO Global Health Estimates. Numbers of deaths have been rounded according to the following scheme: < 100 rounded to nearest 1; 100–999 rounded to nearest 10; 1000–9999 rounded to nearest 100; and > 10 000 rounded to nearest 1000.

GOVERNANCE AND COORDINATION

| NATIONAL FOCAL POINT FOR DROWNING PREVENTION | X |
|--|---|
| NATIONAL DROWNING PREVENTION STRATEGY | × |
| NATIONAL COORDINATION MECHANISM FOR DROWNING PREVENTION | X |

GOVERNMENT SECTORS CONTRIBUTING TO DROWNING PREVENTION: Health | Police | Transport | Sport and Leisure | Education | Military / Coastguard | Occupational Safety | Social Service Institutions

NON-GOVERNMENT SECTORS CONTRIBUTING TO DROWNING **PREVENTION:**

Lifesaving organizations | Swimming associations | Search and rescue organizations

6 773 201

POPULATION^c **INCOME GROUP**^d Upper middle income

GROSS NATIONAL INCOME PER CAPITA 10 030

UN World Population Prospects (2023)

^d World Bank Income Groups

DATA

72 (2022)

1.0 (2021)

DROWNING DEATHS CAPTURED IN VITAL REGISTRY SYSTEM MOST DETAILED NATIONAL DATA SOURCE CAPTURES:

| Age of victim | \checkmark | Sex of victim | \checkmark |
|--------------------|--------------|------------------------------|--------------|
| Type of water body | ✓ | Activity at time of drowning | \checkmark |

INTERVENTIONS vided for pro-school childre

| Daycare services provided for pre-school children |
|---|
| Swimming and water safety included in school curriculum |
| Barriers installed to limit access to water |
| Lifeguards present at public swimming venues |
| Rescue and resuscitation training programmes available |
| Operational search and rescue service present |
| Free weather alerts available |
| Operational disaster warning systems |
| Community resilience for managing flood risk exists |
| |

Community disaster resilience programs exist which specify drowning

POLICY AND LEGISLATION

| Policy for disaster risk management which specifies drowning | NO |
|---|--------------|
| Legislation for fencing around private swimming pools | NO |
| Legislation for fencing around public swimming pools | NO |
| Legislation to ensure safety of domestic passenger water transport | NATIONAL |
| Legislation mandating lifejacket use when boating | SUB-NATIONAL |
| Regulations preventing alcohol consumption and/or sales near public waterbodies | NO |

AWARENESS RAISING

Drowning prevention mass media campaigns

Campaigns on child safety

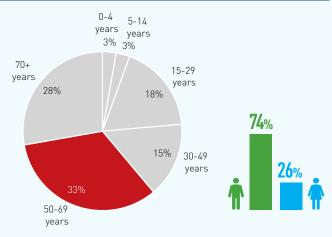
Campaigns highlighting the dangers of consuming alcohol before or during aquatic activities

National coverage Sub-national with extensive coverage Sub-national levels with limited coverage

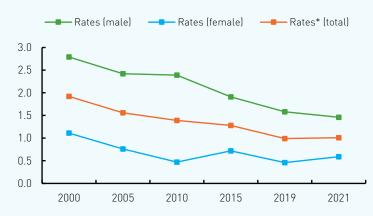
Not implemented

Don't know / did not provide

SHARE OF DROWNING DEATHS BY AGE GROUP AND SEX



RATE OF DROWNING DEATHS OVER TIME



* Rate = age standardized death rate

Source: Global Health Estimates Data, 2000-2021

Source: Republic of Serbia Vital Statistic Registry Database (2022)

SEYCHELLES

REPORTED FATALITIES (YEAR)^a: 16 (2022)

WHO ESTIMATED DROWNING FATALITIES (YEAR)^b: 8 (2021)

WHO ESTIMATED DEATH RATE PER

100 000 POPULATION (YEAR)^b: 6.6 (2021)

- ^a Data from Ministry of Health
- ^b Data from WHO Global Health Estimates. Numbers of deaths have been rounded according to the following scheme: < 100 rounded to nearest 1; 100–999 rounded to nearest 10; 1000–9999 rounded to nearest 100; and > 10 000 rounded to nearest 1000.

GOVERNANCE AND COORDINATION

| NATIONAL FOCAL POINT FOR DROWNING PREVENTION | X |
|--|---|
| NATIONAL DROWNING PREVENTION STRATEGY | X |
| NATIONAL COORDINATION MECHANISM FOR DROWNING PREVENTION | × |

GOVERNMENT SECTORS CONTRIBUTING TO DROWNING PREVENTION: Police | Maritime Safety | Disaster Risk Reduction | Education | Tourism | Military / Coastguard | Lifeguard services

NON-GOVERNMENT SECTORS CONTRIBUTING TO DROWNING PREVENTION:

Swimming associations

| POLICY AND LEGISLATION | |
|---|----------|
| Policy for disaster risk management which specifies drowning | NO |
| Legislation for fencing around private swimming pools | NO |
| Legislation for fencing around public swimming pools | NO |
| Legislation to ensure safety of domestic passenger water transport | NATIONAL |
| Legislation mandating lifejacket use when boating | NATIONAL |
| Regulations preventing alcohol consumption and/or sales near public waterbodies | NO |

RATE OF DROWNING DEATHS OVER TIME



* Rate = age standardized death rate

Source: Global Health Estimates Data, 2000-2021

| POPULATION ^c | 1 | INCOME GROUP ^d | 1 |
|--------------------------------|---|---------------------------|---|
| 127 951 | | High income | |

GROSS NATIONAL INCOME PER CAPITA 16 940

^c UN World Population Prospects (2023)
 ^d World Bank Income Groups

DATA

DROWNING DEATHS CAPTURED IN VITAL REGISTRY SYSTEM MOST DETAILED NATIONAL DATA SOURCE CAPTURES:

| Age of victim | \checkmark | Sex of victim | \checkmark |
|--------------------|--------------|------------------------------|--------------|
| Type of water body | ✓ | Activity at time of drowning | \checkmark |

INTERVENTIONS Daycare services provided for pre-school children Swimming and water safety included in school curriculum

Barriers installed to limit access to water
Lifeguards present at public swimming venues
Rescue and resuscitation training programmes available
Operational search and rescue service present
Free weather alerts available
Operational disaster warning systems
Community resilience for managing flood risk exists

Community disaster resilience programs exist which specify drowning

AWARENESS RAISING

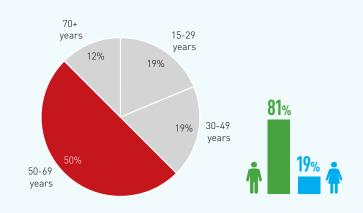
Drowning prevention mass media campaigns

Campaigns on child safety

Campaigns highlighting the dangers of consuming alcohol before or during aquatic activities

National coverage Sub-national with extensive coverage Sub-national levels with limited coverage Not implemented

Don't know / did not provide



SIERRA LEONE

REPORTED FATALITIES (YEAR)^a:

WHO ESTIMATED DROWNING FATALITIES (YEAR)^b: 670 (2021)

WHO ESTIMATED DEATH RATE PER 100 000 POPULATION (YEAR)^b:

^a Data from Sierra Leone Maritime Administration

^b Data from WHO Global Health Estimates. Numbers of deaths have been rounded according to the following scheme: < 100 rounded to nearest 1; 100–999 rounded to nearest 10; 1000–9999 rounded to nearest 100; and > 10 000 rounded to nearest 1000.

GOVERNANCE AND COORDINATION

| NATIONAL FOCAL POINT FOR DROWNING PREVENTION | \checkmark |
|--|--------------|
| NATIONAL DROWNING PREVENTION STRATEGY | X |
| NATIONAL COORDINATION MECHANISM FOR DROWNING PREVENTION | X |

GOVERNMENT SECTORS CONTRIBUTING TO DROWNING PREVENTION:

Police | Maritime Safety | Disaster Risk Reduction | Environment / Climate | Military / Coastguard | Ministry of Local Government

NON-GOVERNMENT SECTORS CONTRIBUTING TO DROWNING PREVENTION:

Lifesaving organizations | Fisher associations

| POLICY AND LEGISLATION | |
|---|----------|
| Policy for disaster risk management which specifies drowning | NO |
| Legislation for fencing around private swimming pools | NO |
| Legislation for fencing around public swimming pools | NO |
| Legislation to ensure safety of domestic passenger water transport | NO |
| Legislation mandating lifejacket use when boating | NATIONAL |
| Regulations preventing alcohol consumption and/or sales near public waterbodies | NO |

POPULATION*INCOME GROUP*8 460 512Low income

GROSS NATIONAL INCOME PER CAPITA

UN World Population Prospects (2023)

^d World Bank Income Groups

DATA

21 (2022)

8.3 (2021)

DROWNING DEATHS CAPTURED IN VITAL REGISTRY SYSTEM MOST DETAILED NATIONAL DATA SOURCE CAPTURES:

| Age of victim | \checkmark | Sex of victim | \checkmark |
|--------------------|--------------|------------------------------|--------------|
| Type of water body | ✓ | Activity at time of drowning | \checkmark |

INTERVENTIONS Daycare services provided for pre-school children

| Swimming and water safety included in school curriculum |
|---|
| Barriers installed to limit access to water |
| Lifeguards present at public swimming venues |
| Rescue and resuscitation training programmes available |
| Operational search and rescue service present |
| Free weather alerts available |
| Operational disaster warning systems |
| Community resilience for managing flood risk exists |
| |

Community disaster resilience programs exist which specify drowning

AWARENESS RAISING

Drowning prevention mass media campaigns

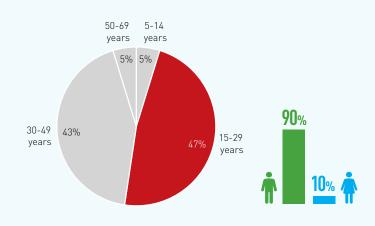
Campaigns on child safety

Campaigns highlighting the dangers of consuming alcohol before or during aquatic activities

National coverage Sub-national with extensive coverage Sub-national levels with limited coverage Not implemented

Don't know / did not provide

SHARE OF DROWNING DEATHS BY AGE GROUP AND SEX



RATE OF DROWNING DEATHS OVER TIME



* Rate = age standardized death rate

Source: Global Health Estimates Data, 2000-2021

SOLOMON ISLANDS

No data **REPORTED FATALITIES (YEAR)^a:**

WHO ESTIMATED DROWNING FATALITIES (YEAR)*: 87 (2021) WHO ESTIMATED DEATH RATE PER

100 000 POPULATION (YEAR)^b:

^a No data

Data from WHO Global Health Estimates. Numbers of deaths have been rounded according to the following scheme: < 100 rounded to nearest 1; 100–999 rounded to nearest 10; 1000–9999 rounded to nearest 100; and > 10 000 rounded to nearest 1000.

GOVERNANCE AND COORDINATION

| NATIONAL FOCAL POINT FOR DROWNING PREVENTION | X |
|--|---|
| NATIONAL DROWNING PREVENTION STRATEGY | X |
| NATIONAL COORDINATION MECHANISM FOR DROWNING PREVENTION | X |

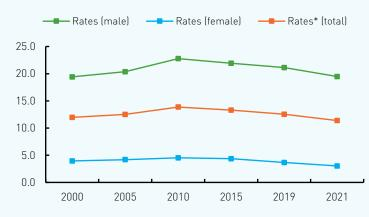
GOVERNMENT SECTORS CONTRIBUTING TO DROWNING PREVENTION: Health | Police | Maritime Safety | Disaster Risk Reduction | Education | Fisheries | Meteorology Department | Maritime Rescue Co-ordination Centre

NON-GOVERNMENT SECTORS CONTRIBUTING TO DROWNING **PREVENTION:**

Search and rescue organizations

POLICY AND LEGISLATION Policy for disaster risk management which specifies NO drowning Legislation for fencing around private swimming pools NO Legislation for fencing around **public** swimming pools NO Legislation to ensure safety of domestic passenger NATIONAL water transport NATIONAL Legislation mandating lifejacket use when boating Regulations preventing alcohol consumption and/or sales NO near public waterbodies

RATE OF DROWNING DEATHS OVER TIME



* Rate = age standardized death rate

Source: Global Health Estimates Data, 2000-2021

POPULATION^c **INCOME GROUP**^d 800 005 Lower middle income UN World Population Prospects (2023) ^d World Bank Income Groups

GROSS NATIONAL INCOME PER CAPITA 2 2 7 0

DATA

11.4 (2021)

DROWNING DEATHS CAPTURED IN VITAL REGISTRY SYSTEM MOST DETAILED NATIONAL DATA SOURCE CAPTURES:

| Age of victim | \checkmark | Sex of victim | \checkmark |
|--------------------|--------------|------------------------------|--------------|
| Type of water body | \checkmark | Activity at time of drowning | X |

INTERVENTIONS Davcare services provided for pre-school children

| Daycare services provided for pre-school children |
|---|
| Swimming and water safety included in school curriculum |
| Barriers installed to limit access to water |
| Lifeguards present at public swimming venues |
| Rescue and resuscitation training programmes available |
| Operational search and rescue service present |
| Free weather alerts available |
| Operational disaster warning systems |
| Community resilience for managing flood risk exists |
| |

Community disaster resilience programs exist which specify drowning

AWARENESS RAISING

Drowning prevention mass media campaigns

Campaigns on child safety

Campaigns highlighting the dangers of consuming alcohol before or during aquatic activities

National coverage Sub-national with extensive coverage Sub-national levels with limited coverage Not implemented

- Don't know / did not provide

SHARE OF DROWNING DEATHS BY AGE GROUP AND SEX

SOMALIA

REPORTED FATALITIES (YEAR)^a:

WHO ESTIMATED DROWNING FATALITIES (YEAR)^b: 1 900 (2021)

WHO ESTIMATED DEATH RATE PER 100 000 POPULATION (YEAR)^b:

^a No data

Data from WHO Global Health Estimates. Numbers of deaths have been rounded according to the following scheme: < 100 rounded to nearest 1; 100–999 rounded to nearest 10; 1000–9999 rounded to nearest 100; and > 10 000 rounded to nearest 1000.

GOVERNANCE AND COORDINATION

| NATIONAL FOCAL POINT FOR DROWNING PREVENTION | \checkmark |
|--|--------------|
| NATIONAL DROWNING PREVENTION STRATEGY | X |
| NATIONAL COORDINATION MECHANISM FOR DROWNING PREVENTION | × |

GOVERNMENT SECTORS CONTRIBUTING TO DROWNING PREVENTION:

Health | Disaster Risk Reduction | Environment / Climate | Education | Military / Coastguard | Fisheries | Somalia National Burrau of Statistics | Ministry of Energy and Water Resources

NON-GOVERNMENT SECTORS CONTRIBUTING TO DROWNING **PREVENTION:**

Research organizations | Search and rescue organizations

| POLICY AND LEGISLATION | |
|---|----|
| Policy for disaster risk management which specifies drowning | NO |
| Legislation for fencing around private swimming pools | NO |
| Legislation for fencing around public swimming pools | NO |
| Legislation to ensure safety of domestic passenger water transport | NO |
| Legislation mandating lifejacket use when boating | NO |
| Regulations preventing alcohol consumption and/or sales near public waterbodies | NO |

RATE OF DROWNING DEATHS OVER TIME



* Rate = age standardized death rate

Source: Global Health Estimates Data, 2000-2021

POPULATION^c **INCOME GROUP**^d 18 358 615 Low income

GROSS NATIONAL INCOME PER CAPITA 610

^c UN World Population Prospects (2023)

^d World Bank Income Groups

DATA

No data

11.1 (2021)

DROWNING DEATHS CAPTURED IN VITAL REGISTRY SYSTEM X MOST DETAILED NATIONAL DATA SOURCE CAPTURES:

| Age of victim | × | Sex of victim | X |
|--------------------|---|------------------------------|---|
| Type of water body | | Activity at time of drowning | X |

INTERVENTIONS

| Daycare services provided for pre-school children | |
|---|--|
| Swimming and water safety included in school curriculum | |
| Barriers installed to limit access to water | |
| Lifeguards present at public swimming venues | |
| Rescue and resuscitation training programmes available | |
| Operational search and rescue service present | |
| Free weather alerts available | |
| Operational disaster warning systems | |
| Community resilience for managing flood risk exists | |
| Community disaster resilience programs exist which specify drowning | |

AWARENESS RAISING

Drowning prevention mass media campaigns

Campaigns on child safety

Campaigns highlighting the dangers of consuming alcohol before or during aquatic activities

National coverage Sub-national with extensive coverage Sub-national levels with limited coverage Not implemented

- Don't know / did not provide

SHARE OF DROWNING DEATHS BY AGE GROUP AND SEX

SOUTH AFRICA

REPORTED FATALITIES (YEAR)^a:

WHO ESTIMATED DROWNING FATALITIES (YEAR)^b: 2700 (2021)

WHO ESTIMATED DEATH RATE PER 100 000 POPULATION (YEAR)^b:

^a Data from Statistics South Africa

Data fron unded accordin unded to nearest 10; 1000-9999 rounded to nearest 100; and > 10 000 rounded to nearest 1000.

GOVERNANCE AND COORDINATION

| NATIONAL FOCAL POINT FOR DROWNING PREVENTION | X |
|--|---|
| NATIONAL DROWNING PREVENTION STRATEGY | × |
| NATIONAL COORDINATION MECHANISM FOR DROWNING PREVENTION | × |

GOVERNMENT SECTORS CONTRIBUTING TO DROWNING PREVENTION: Health | Police | Transport | Maritime Safety | Disaster Risk Reduction | Environment / Climate | Sport and Leisure | Education | Tourism | Fisheries

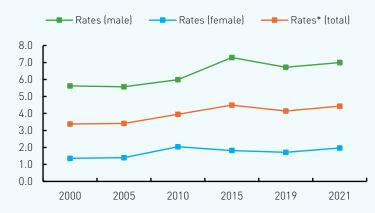
NON-GOVERNMENT SECTORS CONTRIBUTING TO DROWNING **PREVENTION:**

Lifesaving organizations | Swimming associations | Research organizations | Search and rescue organizations

| m | WHO | Global | Health | Estima | tes. Nur | nbers o | f deaths | have | been | rou |
|----|-----------|--------|--|--------|----------|-----------|----------|-------|------|-----|
| g | to the | follow | ing sche | eme: < | 100 rour | nded to i | nearest | 1;100 | -999 | rou |
| 10 | 1 1 0 0 0 | 0000 | and the state of t | | | | 10 000 | | | |

| POLICY AND LEGISLATION | |
|---|----------|
| Policy for disaster risk management which specifies drowning | NO |
| Legislation for fencing around private swimming pools | NO |
| Legislation for fencing around public swimming pools | NO |
| Legislation to ensure safety of domestic passenger water transport | NATIONAL |
| Legislation mandating lifejacket use when boating | NO |
| Regulations preventing alcohol consumption and/or sales near public waterbodies | NATIONAL |

RATE OF DROWNING DEATHS OVER TIME



* Rate = age standardized death rate

Source: Global Health Estimates Data, 2000-2021

POPULATION^c **INCOME GROUP**^d 63 212 384

Upper middle income

GROSS NATIONAL INCOME PER CAPITA 6 750

UN World Population Prospects (2023)

^d World Bank Income Groups

DATA

1 505 (2019)

4.4 (2021)

DROWNING DEATHS CAPTURED IN VITAL REGISTRY SYSTEM MOST DETAILED NATIONAL DATA SOURCE CAPTURES:

| Age of victim | Sex of victim | \checkmark |
|--------------------|------------------------------|--------------|
| Type of water body | Activity at time of drowning | X |

INTERVENTIONS

| Daycare services provided for pre-school children |
|---|
| Swimming and water safety included in school curriculum |
| Barriers installed to limit access to water |
| Lifeguards present at public swimming venues |
| Rescue and resuscitation training programmes available |
| Operational search and rescue service present |
| Free weather alerts available |
| Operational disaster warning systems |
| Community resilience for managing flood risk exists |
| |

Community disaster resilience programs exist which specify drowning

AWARENESS RAISING

Drowning prevention mass media campaigns

Campaigns on child safety

Campaigns highlighting the dangers of consuming alcohol before or during aquatic activities

National coverage Sub-national with extensive coverage Sub-national levels with limited coverage

Not implemented

Don't know / did not provide

SHARE OF DROWNING DEATHS BY AGE GROUP AND SEX

SOUTH SUDAN

REPORTED FATALITIES (YEAR)^a: 61 (2022)

WHO ESTIMATED DROWNING FATALITIES (YEAR)^b: 760 (2021)

WHO ESTIMATED DEATH RATE PER 100 000 POPULATION (YEAR)^b:

^a Data from South Sudan Police Service

^b Data from WHO Global Health Estimates. Numbers of deaths have been rounded according to the following scheme: < 100 rounded to nearest 1; 100–999 rounded to nearest 10; 1000–9999 rounded to nearest 100; and > 10 000 rounded to nearest 1000.

GOVERNANCE AND COORDINATION

| NATIONAL FOCAL POINT FOR DROWNING PREVENTION | \checkmark |
|--|--------------|
| NATIONAL DROWNING PREVENTION STRATEGY | X |
| NATIONAL COORDINATION MECHANISM FOR DROWNING PREVENTION | X |

GOVERNMENT SECTORS CONTRIBUTING TO DROWNING PREVENTION: Health | Police | Transport | Disaster Risk Reduction | Environment / Climate | Sport and Leisure | Tourism | Fisheries

NON-GOVERNMENT SECTORS CONTRIBUTING TO DROWNING PREVENTION:

Fisher associations

| POLICY AND LEGISLATION | |
|---|--------------|
| Policy for disaster risk management which specifies drowning | NO |
| Legislation for fencing around private swimming pools | NO |
| Legislation for fencing around public swimming pools | NO |
| Legislation to ensure safety of domestic passenger water transport | NO |
| Legislation mandating lifejacket use when boating | SUB-NATIONAL |
| Regulations preventing alcohol consumption and/or sales near public waterbodies | NO |

| POPULATION ^c | 1 | INCOME GROUP |
|--------------------------------|---|--------------|
| 11 483 374 | | Low income |

GROSS NATIONAL INCOME PER CAPITA 1 040

^c UN World Population Prospects (2023)

^d World Bank Income Groups

DATA

7.0 (2021)

DROWNING DEATHS CAPTURED IN VITAL REGISTRY SYSTEM XOST DETAILED NATIONAL DATA SOURCE CAPTURES:

| Age of victim | \checkmark | Sex of victim | \checkmark |
|--------------------|--------------|------------------------------|--------------|
| Type of water body | ✓ | Activity at time of drowning | \checkmark |

INTERVENTIONS Daycare services provided for pre-school children Swimming and water safety included in school cur

 Swimming and water safety included in school curriculum

 Barriers installed to limit access to water

 Lifeguards present at public swimming venues

 Rescue and resuscitation training programmes available

 Operational search and rescue service present

 Free weather alerts available

 Operational disaster warning systems

 Community resilience for managing flood risk exists

Community disaster resilience programs exist which specify drowning

AWARENESS RAISING

Drowning prevention mass media campaigns

Campaigns on child safety

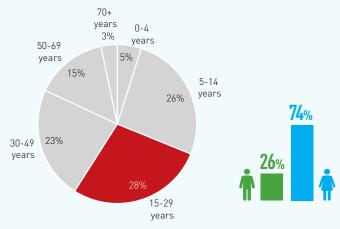
Campaigns highlighting the dangers of consuming alcohol before or during aquatic activities

National coverage Sub-national with extensive coverage Sub-national levels with limited coverage

Not implemented

Don't know / did not provide

SHARE OF DROWNING DEATHS BY AGE GROUP AND SEX



RATE OF DROWNING DEATHS OVER TIME



* Rate = age standardized death rate

Source: Global Health Estimates Data, 2000-2021

Source: South Sudan Police Service (2022)

REPORTED FATALITIES (YEAR)^a:

510 (2021)

1.1 (2021)

WHO ESTIMATED DROWNING FATALITIES (YEAR)^b: 510 (2021)

WHO ESTIMATED DEATH RATE PER 100 000 POPULATION (YEAR)^b:

^a Data from Spanish Statistical Office

^b Data from WHO Global Health Estimates. Numbers of deaths have been rounded according to the following scheme: < 100 rounded to nearest 1; 100–999 rounded to nearest 10; 1000–9999 rounded to nearest 100; and > 10 000 rounded to nearest 1000.

GOVERNANCE AND COORDINATION

| NATIONAL FOCAL POINT FOR DROWNING PREVENTION | × |
|--|--------------|
| NATIONAL DROWNING PREVENTION STRATEGY | \checkmark |
| NATIONAL COORDINATION MECHANISM FOR DROWNING PREVENTION | \checkmark |

GOVERNMENT SECTORS CONTRIBUTING TO DROWNING PREVENTION:

Health | Police | Transport | Maritime Safety | Disaster Risk Reduction | Environment / Climate | Sport and Leisure | Education | Tourism | Military / Coastguard | Fisheries | Social Institute of the Navy

NON-GOVERNMENT SECTORS CONTRIBUTING TO DROWNING PREVENTION:

Lifesaving organizations | Swimming associations | Research organizations | Search and rescue organizations | Fisher associations

| POPULATION ^c | INCOME GROUP |
|--------------------------------|--------------|
| 47 911 579 | High income |

GROSS NATIONAL INCOME PER CAPITA 32 180

UN World Population Prospects (2023)

^d World Bank Income Groups

DATA

DROWNING DEATHS CAPTURED IN VITAL REGISTRY SYSTEM MOST DETAILED NATIONAL DATA SOURCE CAPTURES:

| Age of victim | \checkmark | Sex of victim | \checkmark |
|--------------------|--------------|------------------------------|--------------|
| Type of water body | ✓ | Activity at time of drowning | \checkmark |

INTERVENTIONS

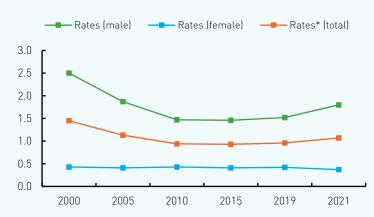
| Daycare services provided for pre-school children |
|---|
| Swimming and water safety included in school curriculum |
| Barriers installed to limit access to water |
| Lifeguards present at public swimming venues |
| Rescue and resuscitation training programmes available |
| Operational search and rescue service present |
| Free weather alerts available |
| Operational disaster warning systems |
| Community resilience for managing flood risk exists |
| |

Community disaster resilience programs exist which specify drowning

POLICY AND LEGISLATION

| Policy for disaster risk management which specifies drowning | SUB-NATIONAL |
|---|--------------|
| Legislation for fencing around private swimming pools | NATIONAL |
| Legislation for fencing around public swimming pools | NATIONAL |
| Legislation to ensure safety of domestic passenger water transport | NATIONAL |
| Legislation mandating lifejacket use when boating | NATIONAL |
| Regulations preventing alcohol consumption and/or sales near public waterbodies | NO |

RATE OF DROWNING DEATHS OVER TIME



* Rate = age standardized death rate

Source: Global Health Estimates Data, 2000-2021

AWARENESS RAISING

Drowning prevention mass media campaigns

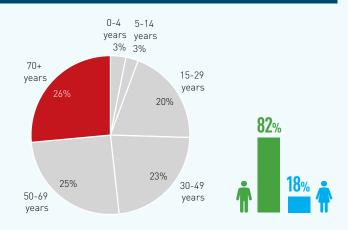
Campaigns on child safety

Campaigns highlighting the dangers of consuming alcohol before or during aquatic activities

National coverage
Sub-national with extensive coverage
Sub-national levels with limited coverage
Not implemented

Don't know / did not provide

-



SRI LANKA

REPORTED FATALITIES (YEAR)^a:

WHO ESTIMATED DROWNING FATALITIES (YEAR)^b: 750 (2021)

WHO ESTIMATED DEATH RATE PER

100 000 POPULATION (YEAR)^b:

^a Data from Sri Lanka Police

^b Data from WHO Global Health Estimates. Numbers of deaths have been rounded according to the following scheme: < 100 rounded to nearest 1; 100–999 rounded to nearest 10; 1000–9999 rounded to nearest 100; and > 10 000 rounded to nearest 1000.

GOVERNANCE AND COORDINATION

| NATIONAL FOCAL POINT FOR DROWNING PREVENTION | |
|--|--|
| NATIONAL DROWNING PREVENTION STRATEGY | |
| NATIONAL COORDINATION MECHANISM FOR DROWNING PREVENTION | |

GOVERNMENT SECTORS CONTRIBUTING TO DROWNING PREVENTION: Health | Police | Transport | Disaster Risk Reduction | Environment / Climate | Sport and Leisure | Education | Tourism | Military / Coastguard | Fisheries | Suwaseriya - Toll-free ambulance service

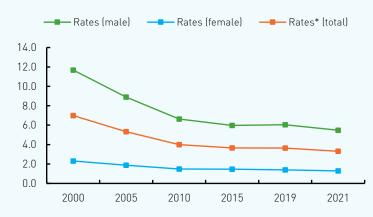
NON-GOVERNMENT SECTORS CONTRIBUTING TO DROWNING PREVENTION:

Lifesaving organizations | Swimming associations | Research organizations | Search and rescue organizations | Fisher associations

POLICY AND LEGISLATION Policy for disaster risk management which specifies drowning Legislation for fencing around private swimming pools Legislation for fencing around public swimming pools

| Legislation to ensure safety of domestic passenger water transport | NATIONAL |
|---|--------------|
| Legislation mandating lifejacket use when boating | NATIONAL |
| Regulations preventing alcohol consumption and/or sales near public waterbodies | SUB-NATIONAL |

RATE OF DROWNING DEATHS OVER TIME



* Rate = age standardized death rate

Source: Global Health Estimates Data, 2000-2021

POPULATION*INCOME GROUP*22 971 617Lower middle
income

GROSS NATIONAL INCOME PER CAPITA 3 540

UN World Population Prospects (2023)

^d World Bank Income Groups

DATA

691 (2022)

3.3 (2021)

 \checkmark

NO

NO

NO

DROWNING DEATHS CAPTURED IN VITAL REGISTRY SYSTEM MOST DETAILED NATIONAL DATA SOURCE CAPTURES:

| Age of victim | \checkmark | Sex of victim | \checkmark |
|--------------------|--------------|------------------------------|--------------|
| Type of water body | | Activity at time of drowning | \checkmark |

INTERVENTIONS

| Daycare services provided for pre-school children | |
|---|--|
| Swimming and water safety included in school curriculum | |
| Barriers installed to limit access to water | |
| Lifeguards present at public swimming venues | |
| Rescue and resuscitation training programmes available | |
| Operational search and rescue service present | |
| Free weather alerts available | |
| Operational disaster warning systems | |
| Community resilience for managing flood risk exists | |
| Community disaster resilience programs exist which specify drowning | |

AWARENESS RAISING

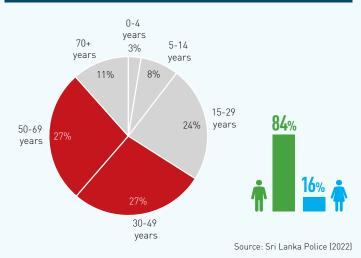
Drowning prevention mass media campaigns

Campaigns on child safety

Campaigns highlighting the dangers of consuming alcohol before or during aquatic activities

National coverage Sub-national with extensive coverage Sub-national levels with limited coverage Not implemented

Don't know / did not provide



SURINAME

REPORTED FATALITIES (YEAR)^a:

WHO ESTIMATED DROWNING FATALITIES (YEAR)^b: 28 (2021)

WHO ESTIMATED DEATH RATE PER 100 000 POPULATION (YEAR)^b:

- ^a Data from Ministry of Health
- ^b Data from WHO Global Health Estimates. Numbers of deaths have been rounded according to the following scheme: < 100 rounded to nearest 1; 100–999 rounded to nearest 10; 1000–9999 rounded to nearest 100; and > 10 000 rounded to nearest 1000.

GOVERNANCE AND COORDINATION

NATIONAL FOCAL POINT FOR DROWNING PREVENTION

NATIONAL DROWNING PREVENTION STRATEGY

NATIONAL COORDINATION MECHANISM FOR DROWNING PREVENTION

GOVERNMENT SECTORS CONTRIBUTING TO DROWNING PREVENTION: Health | Police | Transport | Maritime Safety | Environment / Climate

NON-GOVERNMENT SECTORS CONTRIBUTING TO DROWNING PREVENTION:

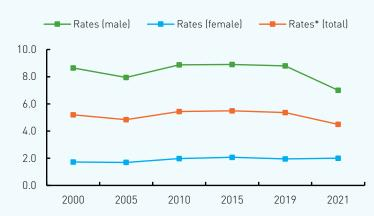
Lifesaving organizations | Swimming associations

POLICY AND LEGISLATION Policy for disaster risk management which specifies drowning DON'T KNOW Legislation for fencing around private swimming pools NO Legislation for fencing around public swimming pools NO Legislation to ensure safety of domestic passenger water transport NATIONAL Legislation mandating lifejacket use when boating NATIONAL

RATE OF DROWNING DEATHS OVER TIME

Regulations preventing alcohol consumption and/or sales

near public waterbodies



* Rate = age standardized death rate

Source: Global Health Estimates Data, 2000-2021

POPULATION^cINCOME GROUP^d628 886Upper middle
income

GROSS NATIONAL INCOME PER CAPITA 5 360

UN World Population Prospects (2023)

^d World Bank Income Groups

DATA

30 (2022)

4.5 (2021)

X

NO

DROWNING DEATHS CAPTURED IN VITAL REGISTRY SYSTEM MOST DETAILED NATIONAL DATA SOURCE CAPTURES:

| Age of victim | | Sex of victim | \checkmark |
|--------------------|---|------------------------------|--------------|
| Type of water body | × | Activity at time of drowning | X |

INTERVENTIONS

| Daycare services provided for pre-school children |
|---|
| Swimming and water safety included in school curriculum |
| Barriers installed to limit access to water |
| Lifeguards present at public swimming venues |
| Rescue and resuscitation training programmes available |
| Operational search and rescue service present |
| Free weather alerts available |
| Operational disaster warning systems |
| Community resilience for managing flood risk exists |
| |

Community disaster resilience programs exist which specify drowning

AWARENESS RAISING

Drowning prevention mass media campaigns

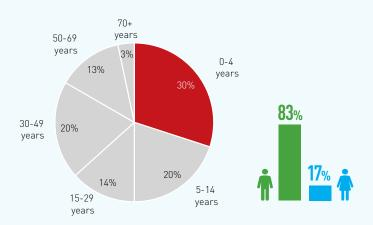
Campaigns on child safety

Campaigns highlighting the dangers of consuming alcohol before or during aquatic activities

National coverage Sub-national with extensive coverage Sub-national levels with limited coverage

Not implemented

Don't know / did not provide



SWEDEN

98 (2022) REPORTED FATALITIES (YEAR)^a:

WHO ESTIMATED DROWNING FATALITIES (YEAR)*: 97 (2021)

WHO ESTIMATED DEATH RATE PER 100 000 POPULATION (YEAR)^b:

- ^a Data from National Cause of Death Register
- Data from WHO Global Health Estimates. Numbers of deaths have been rounded according to the following scheme: < 100 rounded to nearest 1; 100–999 rounded to nearest 10; 1000–9999 rounded to nearest 100; and > 10 000 rounded to nearest 1000.

GOVERNANCE AND COORDINATION

| NATIONAL FOCAL POINT FOR DROWNING PREVENTION | |
|--|--|
| NATIONAL DROWNING PREVENTION STRATEGY | |
| NATIONAL COORDINATION MECHANISM FOR DROWNING PREVENTION | |

GOVERNMENT SECTORS CONTRIBUTING TO DROWNING PREVENTION: Transport | Disaster Risk Reduction | Education

NON-GOVERNMENT SECTORS CONTRIBUTING TO DROWNING **PREVENTION:**

Lifesaving organizations | Swimming associations | Research organizations | Search and rescue organizations

| POLICY AND LEGISLATION | |
|---|----------|
| Policy for disaster risk management which specifies drowning | NO |
| Legislation for fencing around private swimming pools | NO |
| Legislation for fencing around public swimming pools | NO |
| Legislation to ensure safety of domestic passenger water transport | NATIONAL |
| Legislation mandating lifejacket use when boating | NO |
| Regulations preventing alcohol consumption and/or sales near public waterbodies | NO |

POPULATION^c 10 551 494

INCOME GROUP^d High income

GROSS NATIONAL INCOME PER CAPITA 61 650

^c UN World Population Prospects (2023)

^d World Bank Income Groups

DATA

0.9 (2021)

DROWNING DEATHS CAPTURED IN VITAL REGISTRY SYSTEM MOST DETAILED NATIONAL DATA SOURCE CAPTURES:

| Age of victim | \checkmark | Sex of victim | \checkmark |
|--------------------|--------------|------------------------------|--------------|
| Type of water body | ✓ | Activity at time of drowning | \checkmark |

INTERVENTIONS

| Daycare services provided for pre-school children | |
|---|--|
| Swimming and water safety included in school curriculum | |
| Barriers installed to limit access to water | |
| Lifeguards present at public swimming venues | |
| Rescue and resuscitation training programmes available | |
| Operational search and rescue service present | |
| Free weather alerts available | |
| Operational disaster warning systems | |
| Community resilience for managing flood risk exists | |
| Community disaster resilience programs exist which specify drowning | |

AWARENESS RAISING

Drowning prevention mass media campaigns

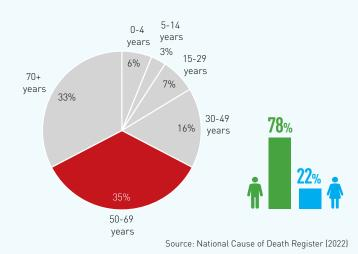
Campaigns on child safety

Campaigns highlighting the dangers of consuming alcohol before or during aquatic activities

National coverage Sub-national with extensive coverage Sub-national levels with limited coverage Not implemented

- Don't know / did not provide

SHARE OF DROWNING DEATHS BY AGE GROUP AND SEX



RATE OF DROWNING DEATHS OVER TIME



* Rate = age standardized death rate

Source: Global Health Estimates Data, 2000-2021

SWITZERLAND

REPORTED FATALITIES (YEAR)^a: 66 (2022)

WHO ESTIMATED DROWNING FATALITIES (YEAR)^b: 45 (2021)

WHO ESTIMATED DEATH RATE PER 100 000 POPULATION (YEAR)^b:

^a Data from Swiss Lifesaving Society / Swiss Council for Accident Prevention
 ^b Data from WHO Global Health Estimates. Numbers of deaths have been rounded according to the following scheme: < 100 rounded to nearest 1; 100–999 rounded to nearest 10; 1000–9999 rounded to nearest 100; and > 10 000 rounded to nearest 1000.

GOVERNANCE AND COORDINATION

| NATIONAL FOCAL POINT FOR DROWNING PREVENTION | \checkmark |
|--|--------------|
| NATIONAL DROWNING PREVENTION STRATEGY | \checkmark |
| NATIONAL COORDINATION MECHANISM FOR DROWNING PREVENTION | \checkmark |
| GOVERNMENT SECTORS CONTRIBUTING TO DROWNING PREVI | ENTION: |
| Police Maritime Safety Disaster Risk Reduction Sport and L | _eisure |

NON-GOVERNMENT SECTORS CONTRIBUTING TO DROWNING PREVENTION:

Lifesaving organizations | Swimming associations | Search and rescue organizations

| POPULATION ^c | 1 | INCOME GROUP |
|--------------------------------|---|--------------|
| 8 870 561 | | High income |

GROSS NATIONAL INCOME PER CAPITA 95 160

^c UN World Population Prospects (2023)

^d World Bank Income Groups

DATA

0.5 (2021)

DROWNING DEATHS CAPTURED IN VITAL REGISTRY SYSTEM MOST DETAILED NATIONAL DATA SOURCE CAPTURES:

| Age of victim | \checkmark | Sex of victim | \checkmark |
|--------------------|--------------|------------------------------|--------------|
| Type of water body | ✓ | Activity at time of drowning | \checkmark |

INTERVENTIONS Daycare services provided for pre-school children

 Swimming and water safety included in school curriculum

 Barriers installed to limit access to water

 Lifeguards present at public swimming venues

 Rescue and resuscitation training programmes available

 Operational search and rescue service present

 Free weather alerts available

 Operational disaster warning systems

 Community resilience for managing flood risk exists

Community disaster resilience programs exist which specify drowning

AWARENESS RAISING

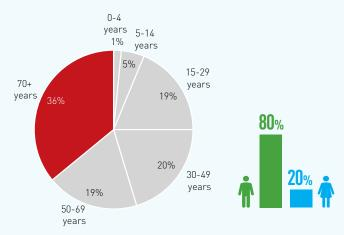
Drowning prevention mass media campaigns

Campaigns on child safety

Campaigns highlighting the dangers of consuming alcohol before or during aquatic activities

National coverage
Sub-national with extensive coverage
Sub-national levels with limited coverage
Not implemented
Don't know / did not provide

SHARE OF DROWNING DEATHS BY AGE GROUP AND SEX



POLICY AND LEGISLATION

Education

| Policy for disaster risk management which specifies drowning | NO |
|---|----------|
| Legislation for fencing around private swimming pools | NO |
| Legislation for fencing around public swimming pools | NO |
| Legislation to ensure safety of domestic passenger water transport | NATIONAL |
| Legislation mandating lifejacket use when boating | NATIONAL |
| Regulations preventing alcohol consumption and/or sales near public waterbodies | NO |

RATE OF DROWNING DEATHS OVER TIME



* Rate = age standardized death rate

Source: Global Health Estimates Data, 2000-2021

Source: Swiss Lifesaving Society / Swiss Council for Accident Prevention (2022)

TAJIKISTAN

REPORTED FATALITIES (YEAR)^a:

WHO ESTIMATED DROWNING FATALITIES (YEAR)^b: 430 (2021)

WHO ESTIMATED DEATH RATE PER 100 000 POPULATION (YEAR)^b:

^a No data

Data from WHO Global Health Estimates. Numbers of deaths have been rounded according to the following scheme: < 100 rounded to nearest 1; 100–999 rounded to nearest 10; 1000–9999 rounded to nearest 100; and > 10 000 rounded to nearest 1000.

GOVERNANCE AND COORDINATION

NATIONAL FOCAL POINT FOR DROWNING PREVENTION

NATIONAL DROWNING PREVENTION STRATEGY

NATIONAL COORDINATION MECHANISM FOR **DROWNING PREVENTION**

POLICY AND LEGISLATION

drowning

water transport

near public waterbodies

Policy for disaster risk management which specifies

Legislation for fencing around **private** swimming pools

Legislation for fencing around **public** swimming pools

Legislation to ensure safety of domestic passenger

Legislation mandating lifejacket use when boating

Regulations preventing alcohol consumption and/or sales

GOVERNMENT SECTORS CONTRIBUTING TO DROWNING PREVENTION: Health | Disaster Risk Reduction | Education | Tourism

NON-GOVERNMENT SECTORS CONTRIBUTING TO DROWNING **PREVENTION:**

POPULATION^c **INCOME GROUP**^d 10 389 799

Lower middle income

GROSS NATIONAL INCOME PER CAPITA 1 4 4 0

UN World Population Prospects (2023)

^d World Bank Income Groups

DATA

No data

4.4 (2021)

NO

DON'T KNOW

DON'T KNOW

NO

Did not provide

NATIONAL

DROWNING DEATHS CAPTURED IN VITAL REGISTRY SYSTEM MOST DETAILED NATIONAL DATA SOURCE CAPTURES:

| Age of victim | × | Sex of victim | × |
|--------------------|---|------------------------------|---|
| Type of water body | X | Activity at time of drowning | X |

INTERVENTIONS

| Daycare services provided for pre-school children |
|---|
| Swimming and water safety included in school curriculum |
| Barriers installed to limit access to water |
| Lifeguards present at public swimming venues |
| Rescue and resuscitation training programmes available |
| Operational search and rescue service present |
| Free weather alerts available |
| Operational disaster warning systems |
| Community resilience for managing flood risk exists |
| |

Community disaster resilience programs exist which specify drowning

AWARENESS RAISING

Drowning prevention mass media campaigns

Campaigns on child safety

Campaigns highlighting the dangers of consuming alcohol before or during aquatic activities

National coverage Sub-national with extensive coverage Sub-national levels with limited coverage

- Not implemented
- Don't know / did not provide

SHARE OF DROWNING DEATHS BY AGE GROUP AND SEX

No data

RATE OF DROWNING DEATHS OVER TIME



* Rate = age standardized death rate

Source: Global Health Estimates Data, 2000-2021

THAILAND

REPORTED FATALITIES (YEAR)^a:

4 544 (2022)

9.0 (2021)

WHO ESTIMATED DROWNING FATALITIES (YEAR)^b: 6 500 (2021)

WHO ESTIMATED DEATH RATE PER 100 000 POPULATION (YEAR)^b:

^a Data from Ministry of Public Health

^b Data from WHO Gobal Health Estimates. Numbers of deaths have been rounded according to the following scheme: < 100 rounded to nearest 1; 100–999 rounded to nearest 10; 1000–9999 rounded to nearest 100; and > 10 000 rounded to nearest 1000. Interpreting Thailand's drowning death estimates requires considering the country's reported data.

GOVERNANCE AND COORDINATION

| NATIONAL FOCAL POINT FOR DROWNING PREVENTION | \checkmark |
|--|--------------|
| NATIONAL DROWNING PREVENTION STRATEGY | \checkmark |
| NATIONAL COORDINATION MECHANISM FOR DROWNING PREVENTION | \checkmark |

GOVERNMENT SECTORS CONTRIBUTING TO DROWNING PREVENTION:

Ministry of Public Health | Ministry of Tourism and Sports | Police | Transport | Maritime Safety | Disaster Risk Reduction | Environment / Climate | Sport and Leisure | Education | Tourism | Military / Coastguard | Fisheries | Department of Local Administration | National Institute for Emergency Medicine | Department of National Parks, Wildlife and Plant Conservation | Department of Children and Youth

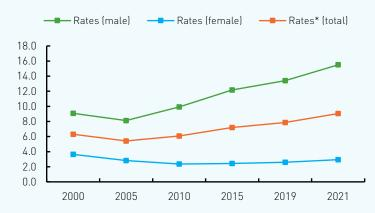
NON-GOVERNMENT SECTORS CONTRIBUTING TO DROWNING PREVENTION:

Lifesaving organizations | Swimming associations | Research organizations | Search and rescue organizations | Save the Children

POLICY AND LEGISLATION

| Policy for disaster risk management which specifies drowning | NATIONAL |
|---|----------|
| Legislation for fencing around private swimming pools | NO |
| Legislation for fencing around public swimming pools | NATIONAL |
| Legislation to ensure safety of domestic passenger water transport | NATIONAL |
| Legislation mandating lifejacket use when boating | NATIONAL |
| Regulations preventing alcohol consumption and/or sales near public waterbodies | NATIONAL |

RATE OF DROWNING DEATHS OVER TIME



* Rate = age standardized death rate

Source: Global Health Estimates Data, 2000–2021

 POPULATION^c
 INCOME GROUP^d

 71 702 435
 Upper middle

 income
 income

GROSS NATIONAL INCOME PER CAPITA 7 180

UN World Population Prospects (2023)

^d World Bank Income Groups

DATA

DROWNING DEATHS CAPTURED IN VITAL REGISTRY SYSTEM

| MOST DETAILED N | ATION | AL DATA SUURCE CAPTURES: | |
|--------------------|--------------|------------------------------|--------------|
| Age of victim | \checkmark | Sex of victim | \checkmark |
| Type of water body | | Activity at time of drowning | \checkmark |

INTERVENTIONS

| Daycare services provided for pre-school children | |
|---|--|
| Swimming and water safety included in school curriculum | |
| Barriers installed to limit access to water | |
| Lifeguards present at public swimming venues | |
| Rescue and resuscitation training programmes available | |
| Operational search and rescue service present | |
| Free weather alerts available | |
| Operational disaster warning systems | |
| Community resilience for managing flood risk exists | |
| Community disaster resilience programs exist which specify drowning | |

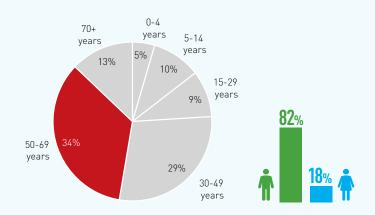
AWARENESS RAISING

Drowning prevention mass media campaigns

Campaigns on child safety

Campaigns highlighting the dangers of consuming alcohol before or during aquatic activities

National coverage
 Sub-national with extensive coverage
 Sub-national levels with limited coverage
 Not implemented
 Don't know / did not provide



TIMOR-LESTE

REPORTED FATALITIES (YEAR)^a:

WHO ESTIMATED DROWNING FATALITIES (YEAR)^b: 110 (2021)

WHO ESTIMATED DEATH RATE PER 100 000 POPULATION (YEAR)^b:

^a Data from Civil Protection Authority

^b Data from WHO Global Health Estimates. Numbers of deaths have been rounded according to the following scheme: < 100 rounded to nearest 1; 100–999 rounded to nearest 10; 1000–9999 rounded to nearest 100; and > 10 000 rounded to nearest 1000.

GOVERNANCE AND COORDINATION

| NATIONAL FOCAL POINT FOR DROWNING PREVENTION | \checkmark |
|--|--------------|
| NATIONAL DROWNING PREVENTION STRATEGY | \checkmark |
| NATIONAL COORDINATION MECHANISM FOR DROWNING PREVENTION | × |

GOVERNMENT SECTORS CONTRIBUTING TO DROWNING PREVENTION:

Health | Police | Maritime Safety | Disaster Risk Reduction | Environment / Climate | Education | Tourism | Military / Coastguard | Fisheries

NON-GOVERNMENT SECTORS CONTRIBUTING TO DROWNING PREVENTION:

POPULATION^c

1 384 286

DATA

7.8 (2021)

NO

DROWNING DEATHS CAPTURED IN VITAL REGISTRY SYSTEM X MOST DETAILED NATIONAL DATA SOURCE CAPTURES: Age of victim

2 140

INCOME GROUP^d

Lower middle income

| Age of victim | Sex of victim | |
|--------------------|------------------------------|--|
| Type of water body | Activity at time of drowning | |

INTERVENTIONS

| Daycare services provided for pre-school children | |
|---|--|
| Swimming and water safety included in school curriculum | |
| Barriers installed to limit access to water | |
| Lifeguards present at public swimming venues | |
| Rescue and resuscitation training programmes available | |
| Operational search and rescue service present | |
| Free weather alerts available | |
| Operational disaster warning systems | |
| Community resilience for managing flood risk exists | |
| Community disaster resilience programs exist which specify drowning | |

POLICY AND LEGISLATION Policy for disaster risk management which specifies drowning

RATE OF DROWNING DEATHS OVER TIME

| Legislation for fencing around private swimming pools | NO |
|---|----------|
| Legislation for fencing around public swimming pools | NO |
| Legislation to ensure safety of domestic passenger water transport | NATIONAL |
| Legislation mandating lifejacket use when boating | NATIONAL |
| Regulations preventing alcohol consumption and/or sales near public waterbodies | NO |

Rates (female)

AWARENESS RAISING

Drowning prevention mass media campaigns

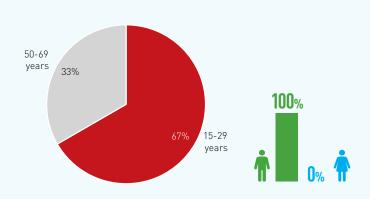
Campaigns on child safety

Campaigns highlighting the dangers of consuming alcohol before or during aquatic activities

National coverage Sub-national with extensive coverage Sub-national levels with limited coverage Not implemented

Don't know / did not provide

SHARE OF DROWNING DEATHS BY AGE GROUP AND SEX



6.0 4.0

14.0 12.0

10.0

8.0

2.0

0.0 **2**000 2005 2010 2015 2019 2021

* Rate = age standardized death rate

Source: Global Health Estimates Data, 2000-2021

REPORTED FATALITIES (YEAR)^a:

54 (2023)

6.4 (2021)

WHO ESTIMATED DROWNING FATALITIES (YEAR)^b: 570 (2021)

WHO ESTIMATED DEATH RATE PER 100 000 POPULATION (YEAR)^b:

- ^a Data from Gendarmerie
- ^b Data from WHO Global Health Estimates. Numbers of deaths have been rounded according to the following scheme: < 100 rounded to nearest 1; 100–999 rounded to nearest 10; 1000–9999 rounded to nearest 100; and > 10 000 rounded to nearest 1000.

GOVERNANCE AND COORDINATION

NATIONAL FOCAL POINT FOR DROWNING PREVENTION

NATIONAL DROWNING PREVENTION STRATEGY

NATIONAL COORDINATION MECHANISM FOR DROWNING PREVENTION

GOVERNMENT SECTORS CONTRIBUTING TO DROWNING PREVENTION:

Préfecture Maritime | Groupement de Gendarmerie Maritime | Brigade littorale de la police nationale | Marine Nationale | Direction des Affaires Maritimes

NON-GOVERNMENT SECTORS CONTRIBUTING TO DROWNING PREVENTION:

Lifesaving organizations | Fisher associations

POLICY AND LEGISLATION

| Policy for disaster risk management which specifies drowning | NO |
|---|--------------|
| Legislation for fencing around private swimming pools | NO |
| Legislation for fencing around public swimming pools | NO |
| Legislation to ensure safety of domestic passenger water transport | NO |
| Legislation mandating lifejacket use when boating | NO |
| Regulations preventing alcohol consumption and/or sales near public waterbodies | SUB-NATIONAL |

RATE OF DROWNING DEATHS OVER TIME



* Rate = age standardized death rate

Source: Global Health Estimates Data, 2000-2021

| POPULATION ^c | 1 | INCOME GROUP |
|--------------------------------|---|--------------|
| 9 304 337 | | Low income |

GROSS NATIONAL INCOME PER CAPITA 1 030

^c UN World Population Prospects (2023)

^d World Bank Income Groups

DATA

DROWNING DEATHS CAPTURED IN VITAL REGISTRY SYSTEM XOST DETAILED NATIONAL DATA SOURCE CAPTURES:

| Age of victim | \checkmark | Sex of victim | ~ |
|--------------------|--------------|------------------------------|--------------|
| Type of water body | | Activity at time of drowning | \checkmark |

INTERVENTIONS

| Daycare services provided for pre-school children | |
|---|--|
| Swimming and water safety included in school curriculum | |
| Barriers installed to limit access to water | |
| Lifeguards present at public swimming venues | |
| Rescue and resuscitation training programmes available | |
| Operational search and rescue service present | |
| Free weather alerts available | |
| Operational disaster warning systems | |
| Community resilience for managing flood risk exists | |
| Community disaster resilience programs exist which specify drowning | |

AWARENESS RAISING

Drowning prevention mass media campaigns

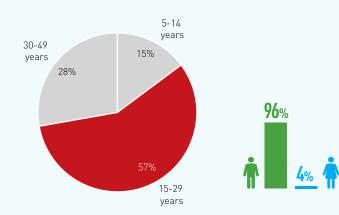
Campaigns on child safety

Campaigns highlighting the dangers of consuming alcohol before or during aquatic activities

National coverage Sub-national with extensive coverage Sub-national levels with limited coverage

Not implemented

Don't know / did not provide



TONGA

REPORTED FATALITIES (YEAR)^a: 6 (2022–2023)

WHO ESTIMATED DROWNING FATALITIES (YEAR)^b: 6 (2021)

WHO ESTIMATED DEATH RATE PER

100 000 POPULATION (YEAR)^b:

- ^a Data from Hospital Electronic Database
- ^b Data from WHO Global Health Estimates. Numbers of deaths have been rounded according to the following scheme: < 100 rounded to nearest 1; 100–999 rounded to nearest 10; 1000–9999 rounded to nearest 100; and > 10 000 rounded to nearest 1000.

GOVERNANCE AND COORDINATION

| NATIONAL FOCAL POINT FOR DROWNING PREVENTION | X |
|--|---|
| NATIONAL DROWNING PREVENTION STRATEGY | X |
| NATIONAL COORDINATION MECHANISM FOR DROWNING PREVENTION | X |

GOVERNMENT SECTORS CONTRIBUTING TO DROWNING PREVENTION:

Health | Police | Maritime Safety | Environment / Climate | Military / Coastguard | Fisheries | Fire and emergency services | Meteorology Department | Ministry of Internal Affairs

NON-GOVERNMENT SECTORS CONTRIBUTING TO DROWNING PREVENTION:

Lifesaving organizations \mid Search and rescue organizations \mid NGO (Boating and safety education)

104 597 Lo inc

POPULATION^c

Lower middle income

INCOME GROUP^d

GROSS NATIONAL INCOME PER CAPITA 5 000

UN World Population Prospects (2023)

^d World Bank Income Groups

DATA

5.3 (2021)

DROWNING DEATHS CAPTURED IN VITAL REGISTRY SYSTEM MOST DETAILED NATIONAL DATA SOURCE CAPTURES:

| Age of victim | \checkmark | Sex of victim | \checkmark |
|--------------------|--------------|------------------------------|--------------|
| Type of water body | X | Activity at time of drowning | \checkmark |

INTERVENTIONS

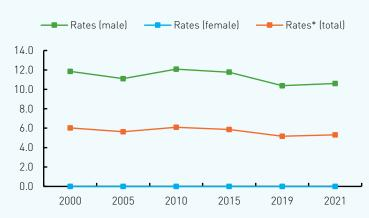
| Daycare services provided for pre-school children |
|---|
| Swimming and water safety included in school curriculum |
| Barriers installed to limit access to water |
| Lifeguards present at public swimming venues |
| Rescue and resuscitation training programmes available |
| Operational search and rescue service present |
| Free weather alerts available |
| Operational disaster warning systems |
| Community resilience for managing flood risk exists |
| |

Community disaster resilience programs exist which specify drowning

POLICY AND LEGISLATION

| Policy for disaster risk management which specifies drowning | NO |
|---|----------|
| Legislation for fencing around private swimming pools | NO |
| Legislation for fencing around public swimming pools | NO |
| Legislation to ensure safety of domestic passenger water transport | NATIONAL |
| Legislation mandating lifejacket use when boating | NATIONAL |
| Regulations preventing alcohol consumption and/or sales near public waterbodies | NO |

RATE OF DROWNING DEATHS OVER TIME



* Rate = age standardized death rate

Source: Global Health Estimates Data, 2000-2021

AWARENESS RAISING

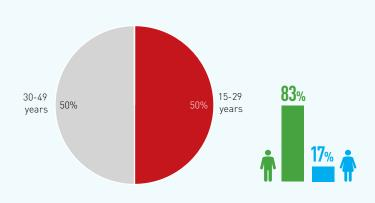
Drowning prevention mass media campaigns

Campaigns on child safety

Campaigns highlighting the dangers of consuming alcohol before or during aquatic activities

National coverage Sub-national with extensive coverage Sub-national levels with limited coverage Not implemented

- Don't know / did not provide



TUNISIA

REPORTED FATALITIES (YEAR)^a:

WHO ESTIMATED DROWNING FATALITIES (YEAR)*: 86 (2021)

WHO ESTIMATED DEATH RATE PER

100 000 POPULATION (YEAR)^b:

Data from National Institute of Health

Data from WHO Global Health Estimates. Numbers of deaths have been rounded according to the following scheme: < 100 rounded to nearest 1; 100–999 rounded to nearest 10; 1000–9999 rounded to nearest 100; and > 10 000 rounded to nearest 1000.

GOVERNANCE AND COORDINATION

| NATIONAL FOCAL POINT FOR DROWNING PREVENTION | \checkmark |
|--|--------------|
| NATIONAL DROWNING PREVENTION STRATEGY | \checkmark |
| NATIONAL COORDINATION MECHANISM FOR DROWNING PREVENTION | \checkmark |

GOVERNMENT SECTORS CONTRIBUTING TO DROWNING PREVENTION:

Health | Police | Maritime Safety | Disaster Risk Reduction | Environment / Climate | Sport and Leisure | Tourism | Military / Coastguard | Fisheries | National Office for Civil Protection / Marine Relief, Rescue and Ambulance | Marine Guard / Rescue at Sea | Local authorities and municipalities | Vocational training centers in marine fishing | Meteorological Department

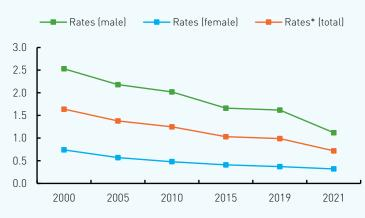
NON-GOVERNMENT SECTORS CONTRIBUTING TO DROWNING **PREVENTION:**

Lifesaving organizations | Swimming associations | Research organizations | Search and rescue organizations | Fisher associations

POLICY AND LEGISLATION

| Policy for disaster risk management which specifies drowning | NATIONAL |
|---|----------|
| Legislation for fencing around private swimming pools | NO |
| Legislation for fencing around public swimming pools | NO |
| Legislation to ensure safety of domestic passenger water transport | NATIONAL |
| Legislation mandating lifejacket use when boating | NATIONAL |
| Regulations preventing alcohol consumption and/or sales near public waterbodies | NO |

RATE OF DROWNING DEATHS OVER TIME



* Rate = age standardized death rate

Source: Global Health Estimates Data, 2000-2021

| POPULATION ^c | 1 | INCOME GROUP |
|--------------------------------|---|------------------------|
| 12 200 431 | | Upper middle income |

GROSS NATIONAL INCOME PER CAPITA 3 770

UN World Population Prospects (2023)

^d World Bank Income Groups

DATA

57 (2021)

0.7 (2021)

DROWNING DEATHS CAPTURED IN VITAL REGISTRY SYSTEM X MOST DETAILED NATIONAL DATA SOURCE CAPTURES:

| Age of victim | | Sex of victim | \checkmark |
|--------------------|---|------------------------------|--------------|
| Type of water body | ✓ | Activity at time of drowning | \checkmark |

INTERVENTIONS

| Daycare services provided for pre-school children |
|---|
| Swimming and water safety included in school curriculum |
| Barriers installed to limit access to water |
| Lifeguards present at public swimming venues |
| Rescue and resuscitation training programmes available |
| Operational search and rescue service present |
| Free weather alerts available |
| Operational disaster warning systems |
| Community resilience for managing flood risk exists |
| |

Community disaster resilience programs exist which specify drowning

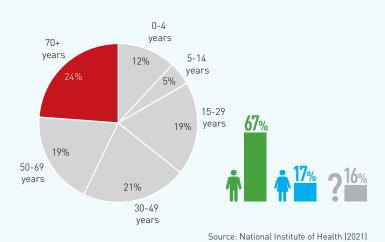
AWARENESS RAISING

Drowning prevention mass media campaigns

Campaigns on child safety

Campaigns highlighting the dangers of consuming alcohol before or during aquatic activities

National coverage Sub-national with extensive coverage Sub-national levels with limited coverage Not implemented Don't know / did not provide



UGANDA

REPORTED FATALITIES (YEAR)^a:

1 332 (2018)

4.4 (2021)

NATIONAL

NO

NO

NATIONAL

NO

NO

WHO ESTIMATED DROWNING FATALITIES (YEAR)^b: 2 000 (2021)

WHO ESTIMATED DEATH RATE PER 100 000 POPULATION (YEAR)^b:

- ^a Data from Makerere School of Public Heath
- ^b Data from WHO Global Health Estimates. Numbers of deaths have been rounded according to the following scheme: < 100 rounded to nearest 1; 100–999 rounded to nearest 10; 1000–9999 rounded to nearest 100; and > 10 000 rounded to nearest 1000.

GOVERNANCE AND COORDINATION

POLICY AND LEGISLATION

drowning

water transport

near public waterbodies

| NATIONAL FOCAL POINT FOR DROWNING PREVENTION | \checkmark |
|--|--------------|
| NATIONAL DROWNING PREVENTION STRATEGY | × |
| NATIONAL COORDINATION MECHANISM FOR DROWNING PREVENTION | × |

GOVERNMENT SECTORS CONTRIBUTING TO DROWNING PREVENTION: Health | Police | Transport | Maritime Safety | Disaster Risk Reduction | Environment / Climate | Sport and Leisure | Military / Coastguard | Fisheries

NON-GOVERNMENT SECTORS CONTRIBUTING TO DROWNING PREVENTION:

Lifesaving organizations | Swimming associations | Research organizations | Search and rescue organizations

| POPULATION ^c | 1 | INCOME GROUP ^d |
|--------------------------------|---|---------------------------|
| 48 656 601 | 1 | Low income |

GROSS NATIONAL INCOME PER CAPITA 980

- UN World Population Prospects (2023)
- ^d World Bank Income Groups

DATA

DROWNING DEATHS CAPTURED IN VITAL REGISTRY SYSTEM MOST DETAILED NATIONAL DATA SOURCE CAPTURES:

| Age of victim | × | Sex of victim | \checkmark |
|--------------------|---|------------------------------|--------------|
| Type of water body | ✓ | Activity at time of drowning | \checkmark |

INTERVENTIONS Daycare services provided for pre-school children

| Swimming and water safety included in school curriculum |
|---|
| Barriers installed to limit access to water |
| Lifeguards present at public swimming venues |
| Rescue and resuscitation training programmes available |
| Operational search and rescue service present |
| Free weather alerts available |
| Operational disaster warning systems |
| Community resilience for managing flood risk exists |
| |

Community disaster resilience programs exist which specify drowning

AWARENESS RAISING

Drowning prevention mass media campaigns

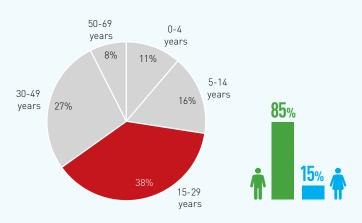
Campaigns on child safety

Campaigns highlighting the dangers of consuming alcohol before or during aquatic activities

National coverage Sub-national with extensive coverage Sub-national levels with limited coverage

- Not implemented
- Don't know / did not provide

SHARE OF DROWNING DEATHS BY AGE GROUP AND SEX



RATE OF DROWNING DEATHS OVER TIME

Policy for disaster risk management which specifies

Legislation for fencing around private swimming pools

Legislation for fencing around **public** swimming pools

Legislation to ensure safety of domestic passenger

Legislation mandating lifejacket use when boating

Regulations preventing alcohol consumption and/or sales



* Rate = age standardized death rate

Source: Global Health Estimates Data, 2000-2021

Source: Makerere School of Public Heath (2018)

UNITED KINGDOM OF GREAT BRITAIN AND NORTHERN IRELAND

REPORTED FATALITIES (YEAR)*: 597 (2022)

WHO ESTIMATED DROWNING FATALITIES (YEAR)^b: 270 (2021)

WHO ESTIMATED DEATH RATE PER 100 000 POPULATION (YEAR)^b:

^a Data from Water Incident Database

^b Data from WHO Global Health Estimates. Numbers of deaths have been rounded according to the following scheme: < 100 rounded to nearest 1; 100–999 rounded to nearest 10; 1000–9999 rounded to nearest 100; and > 10 000 rounded to nearest 1000.

GOVERNANCE AND COORDINATION

| NATIONAL FOCAL POINT FOR DROWNING PREVENTION | |
|--|--|
| NATIONAL DROWNING PREVENTION STRATEGY | |
| NATIONAL COORDINATION MECHANISM FOR DROWNING PREVENTION | |

GOVERNMENT SECTORS CONTRIBUTING TO DROWNING PREVENTION:

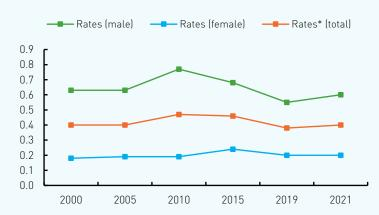
Health | Police | Transport | Maritime Safety | Environment / Climate | Sport and Leisure | Education | Tourism | Military / Coastguard | Fisheries | Fire and Rescue Services | Business and consumer products regulators | Occupational workplace regulators | Justice

NON-GOVERNMENT SECTORS CONTRIBUTING TO DROWNING PREVENTION:

Lifesaving organizations | Swimming associations | Research organizations | Search and rescue organizations | Fisher associations

| POLICY AND LEGISLATION | |
|---|--------------|
| Policy for disaster risk management which specifies drowning | NATIONAL |
| Legislation for fencing around private swimming pools | NO |
| Legislation for fencing around public swimming pools | NO |
| Legislation to ensure safety of domestic passenger water transport | NATIONAL |
| Legislation mandating lifejacket use when boating | SUB-NATIONAL |
| Regulations preventing alcohol consumption and/or sales near public waterbodies | NO |

RATE OF DROWNING DEATHS OVER TIME



* Rate = age standardized death rate

Source: Global Health Estimates Data, 2000-2021

POPULATION^cINCOME GROUP^d68 682 962High income

GROSS NATIONAL INCOME PER CAPITA 47 800

UN World Population Prospects (2023)

^d World Bank Income Groups

DATA

0.4 (2021)

✓ ✓

DROWNING DEATHS CAPTURED IN VITAL REGISTRY SYSTEM MOST DETAILED NATIONAL DATA SOURCE CAPTURES:

| Age of victim | \checkmark | Sex of victim | \checkmark |
|--------------------|--------------|------------------------------|--------------|
| Type of water body | ✓ | Activity at time of drowning | \checkmark |

INTERVENTIONS

| Daycare services provided for pre-school children | |
|---|--|
| Swimming and water safety included in school curriculum | |
| Barriers installed to limit access to water | |
| Lifeguards present at public swimming venues | |
| Rescue and resuscitation training programmes available | |
| Operational search and rescue service present | |
| Free weather alerts available | |
| Operational disaster warning systems | |
| Community resilience for managing flood risk exists | |
| Community disactor resilience programs exist which specify drawning | |

Community disaster resilience programs exist which specify drowning

AWARENESS RAISING

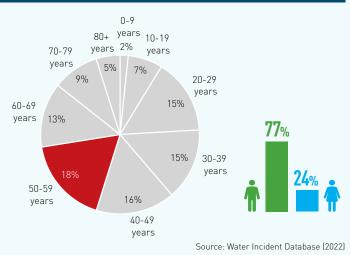
Drowning prevention mass media campaigns

Campaigns on child safety

Campaigns highlighting the dangers of consuming alcohol before or during aquatic activities

National coverage
Sub-national with extensive coverage
Sub-national levels with limited coverage
Not implemented

Don't know / did not provide



UNITED REPUBLIC OF TANZANIA

REPORTED FATALITIES (YEAR)^a:

33 (2022)

3.9 (2021)

✓ X

 \checkmark

WHO ESTIMATED DROWNING FATALITIES (YEAR)^b: 2 500 (2021)

WHO ESTIMATED DEATH RATE PER 100 000 POPULATION (YEAR)^b:

^a Data from Ministry of Health

^b Data from WHO Global Health Estimates. Numbers of deaths have been rounded according to the following scheme: < 100 rounded to nearest 1; 100–999 rounded to nearest 10; 1000–9999 rounded to nearest 100; and > 10 000 rounded to nearest 1000.

GOVERNANCE AND COORDINATION

| NATIONAL FOCAL POINT FOR DROWNING PREVENTION | |
|--|--|
| NATIONAL DROWNING PREVENTION STRATEGY | |
| NATIONAL COORDINATION MECHANISM FOR DROWNING PREVENTION | |

GOVERNMENT SECTORS CONTRIBUTING TO DROWNING PREVENTION:

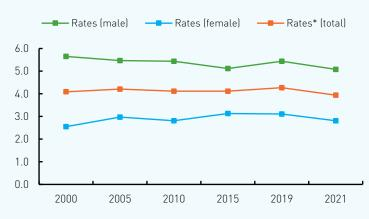
Health | Police | Transport | Maritime Safety | Disaster Risk Reduction | Environment / Climate | Sport and Leisure | Education | Tourism | Military / Coastguard | Fisheries | Fire and Rescue Force | Research Institutions | Water Sector

NON-GOVERNMENT SECTORS CONTRIBUTING TO DROWNING PREVENTION:

Lifesaving organizations | Swimming associations | Research organizations | Search and rescue organizations | Fisher associations

| POLICY AND LEGISLATION | |
|---|----------|
| Policy for disaster risk management which specifies drowning | NO |
| Legislation for fencing around private swimming pools | NATIONAL |
| Legislation for fencing around public swimming pools | NATIONAL |
| Legislation to ensure safety of domestic passenger water transport | NATIONAL |
| Legislation mandating lifejacket use when boating | NATIONAL |
| Regulations preventing alcohol consumption and/or sales near public waterbodies | NO |

RATE OF DROWNING DEATHS OVER TIME



* Rate = age standardized death rate

Source: Global Health Estimates Data, 2000-2021



DN^c INCOME GROUP^d Lower middle income GROSS NATIONAL INCOME PER CAPITA 1 210

UN World Population Prospects (2023)

^d World Bank Income Groups

DATA

DROWNING DEATHS CAPTURED IN VITAL REGISTRY SYSTEM MOST DETAILED NATIONAL DATA SOURCE CAPTURES:

| Age of victim | \checkmark | Sex of victim | \checkmark |
|--------------------|--------------|------------------------------|--------------|
| Type of water body | \checkmark | Activity at time of drowning | \checkmark |

INTERVENTIONS

| Daycare services provided for pre-school children |
|---|
| Swimming and water safety included in school curriculum |
| Barriers installed to limit access to water |
| Lifeguards present at public swimming venues |
| Rescue and resuscitation training programmes available |
| Operational search and rescue service present |
| Free weather alerts available |
| Operational disaster warning systems |
| Community resilience for managing flood risk exists |
| |

Community disaster resilience programs exist which specify drowning

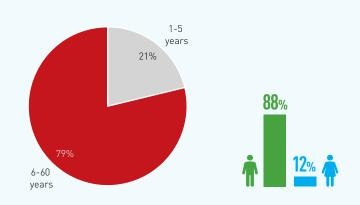
AWARENESS RAISING

Drowning prevention mass media campaigns

Campaigns on child safety

Campaigns highlighting the dangers of consuming alcohol before or during aquatic activities

National coverage
 Sub-national with extensive coverage
 Sub-national levels with limited coverage
 Not implemented
 Don't know / did not provide



ZANZIBAR (UNITED REPUBLIC OF TANZANIA)

REPORTED FATALITIES (YEAR)^a:

25 (2022)

NO GHE (2021)

WHO ESTIMATED DROWNING FATALITIES (YEAR)^b:NO GHE (2021)

WHO ESTIMATED DEATH RATE PER 100 000 POPULATION (YEAR)^b:

^a Data from Marine Coast Guard

^b Data from WHO Global Health Estimates. Numbers of deaths have been rounded according to the following scheme: < 100 rounded to nearest 1; 100–999 rounded to nearest 10; 1000–9999 rounded to nearest 100; and > 10 000 rounded to nearest 1000.

GOVERNANCE AND COORDINATION

| NATIONAL FOCAL POINT FOR DROWNING PREVENTION | \checkmark |
|--|--------------|
| NATIONAL DROWNING PREVENTION STRATEGY | X |
| NATIONAL COORDINATION MECHANISM FOR DROWNING PREVENTION | X |

GOVERNMENT SECTORS CONTRIBUTING TO DROWNING PREVENTION: Maritime Safety | Disaster Risk Reduction | Education | Military / Coastguard | Fisheries

NON-GOVERNMENT SECTORS CONTRIBUTING TO DROWNING PREVENTION:

Lifesaving organizations | Fisher associations

| POLICY AND LEGISLATION | |
|---|----------|
| Policy for disaster risk management which specifies drowning | NO |
| Legislation for fencing around private swimming pools | NO |
| Legislation for fencing around public swimming pools | NO |
| Legislation to ensure safety of domestic passenger water transport | NATIONAL |
| Legislation mandating lifejacket use when boating | NATIONAL |
| Regulations preventing alcohol consumption and/or sales near public waterbodies | NO |

RATE OF DROWNING DEATHS OVER TIME

Global Health Estimate data not available

| POPULATION ^c | 1 | INCO |
|--------------------------------|---|------|
| 1 890 000 | | Low |

INCOME GROUP GROSS

GROSS NATIONAL INCOME PER CAPITA UK

^c UN World Population Prospects (2023)

^d World Bank Income Groups

DATA

DROWNING DEATHS CAPTURED IN VITAL REGISTRY SYSTEM XOST DETAILED NATIONAL DATA SOURCE CAPTURES:

| Age of victim | × | Sex of victim | \checkmark |
|--------------------|---|------------------------------|--------------|
| Type of water body | ✓ | Activity at time of drowning | \checkmark |

INTERVENTIONS

| Daycare services provided for pre-school children | |
|---|--|
| Swimming and water safety included in school curriculum | |
| Barriers installed to limit access to water | |
| Lifeguards present at public swimming venues | |
| Rescue and resuscitation training programmes available | |
| Operational search and rescue service present | |
| Free weather alerts available | |
| Operational disaster warning systems | |
| Community resilience for managing flood risk exists | |
| Community disaster resilience programs exist which specify drowning | |

AWARENESS RAISING

Drowning prevention mass media campaigns

Campaigns on child safety

Campaigns highlighting the dangers of consuming alcohol before or during aquatic activities

National coverage
Sub-national with extensive coverage
Sub-national levels with limited coverage
Not implemented
Don't know / did not provide

SHARE OF DROWNING DEATHS BY AGE GROUP AND SEX

UNITED STATES OF AMERICA

REPORTED FATALITIES (YEAR)^a:

4 677 (2021)

1.3 (2021)

WHO ESTIMATED DROWNING FATALITIES (YEAR) : 4 500 (2021)

WHO ESTIMATED DEATH RATE PER 100 000 POPULATION (YEAR)^b:

^a Data from National Vital Statistics System

^b Data from WHO Global Health Estimates. Numbers of deaths have been rounded according to the following scheme: < 100 rounded to nearest 1; 100–999 rounded to nearest 10; 1000–9999 rounded to nearest 100; and > 10 000 rounded to nearest 1000.

GOVERNANCE AND COORDINATION

| NATIONAL FOCAL POINT FOR DROWNING PREVENTION | × |
|--|--------------|
| NATIONAL DROWNING PREVENTION STRATEGY | \checkmark |
| NATIONAL COORDINATION MECHANISM FOR DROWNING PREVENTION | \checkmark |

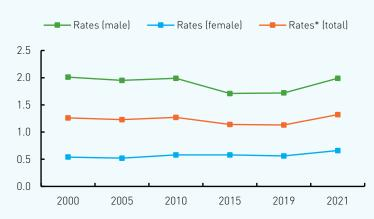
GOVERNMENT SECTORS CONTRIBUTING TO DROWNING PREVENTION: Health | Police | Maritime Safety | Disaster Risk Reduction | Environment / Climate | Sport and Leisure | Education | Military / Coastguard | Regulatory agencies (federal, state, local governments) | National Park Service | Public Safety (Fire and Police) | Lifeguard services

NON-GOVERNMENT SECTORS CONTRIBUTING TO DROWNING PREVENTION:

Lifesaving organizations | Swimming associations | Research organizations | Search and rescue organizations

| POLICY AND LEGISLATION | |
|---|--------------|
| Policy for disaster risk management which specifies drowning | NATIONAL |
| Legislation for fencing around private swimming pools | SUB-NATIONAL |
| Legislation for fencing around public swimming pools | SUB-NATIONAL |
| Legislation to ensure safety of domestic passenger water transport | NATIONAL |
| Legislation mandating lifejacket use when boating | SUB-NATIONAL |
| Regulations preventing alcohol consumption and/or sales near public waterbodies | SUB-NATIONAL |

RATE OF DROWNING DEATHS OVER TIME



* Rate = age standardized death rate

Source: Global Health Estimates Data, 2000-2021

| POPULATION ^c | 1 | INCOME GROUP |
|--------------------------------|---|--------------|
| 343 477 335 | | High income |

GROSS NATIONAL INCOME PER CAPITA 80 300

UN World Population Prospects (2023)

^d World Bank Income Groups

DATA

DROWNING DEATHS CAPTURED IN VITAL REGISTRY SYSTEM MOST DETAILED NATIONAL DATA SOURCE CAPTURES:

| Age of victim | Sex of victim | \checkmark |
|--------------------|------------------------------|--------------|
| Type of water body | Activity at time of drowning | \checkmark |

INTERVENTIONS

| Daycare services provided for pre-school children | |
|---|--|
| Swimming and water safety included in school curriculum | |
| Barriers installed to limit access to water | |
| Lifeguards present at public swimming venues | |
| Rescue and resuscitation training programmes available | |
| Operational search and rescue service present | |
| Free weather alerts available | |
| Operational disaster warning systems | |
| Community resilience for managing flood risk exists | |
| Community disaster resilience programs exist which specify drowning | |

AWARENESS RAISING

Drowning prevention mass media campaigns

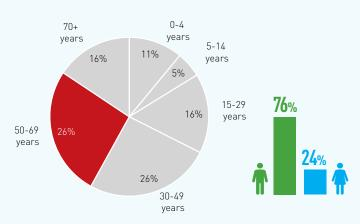
Campaigns on child safety

Campaigns highlighting the dangers of consuming alcohol before or during aquatic activities

National coverage Sub-national with extensive coverage Sub-national levels with limited coverage Not implemented

Don't know / did not provide

SHARE OF DROWNING DEATHS BY AGE GROUP AND SEX



Source: National Vital Statistics System (2021)

URUGUAY

REPORTED FATALITIES (YEAR)^a:

WHO ESTIMATED DROWNING FATALITIES (YEAR)*: 49 (2021)

WHO ESTIMATED DEATH RATE PER 100 000 POPULATION (YEAR)^b:

^a Data from Ministry of Public Health

Data from WHO Global Health Estimates. Numbers of deaths have been rounded according to the following scheme: < 100 rounded to nearest 1; 100–999 rounded to nearest 10; 1000–9999 rounded to nearest 100; and > 10 000 rounded to nearest 1000.

GOVERNANCE AND COORDINATION

| NATIONAL FOCAL POINT FOR DROWNING PREVENTION | \checkmark |
|--|--------------|
| NATIONAL DROWNING PREVENTION STRATEGY | × |
| NATIONAL COORDINATION MECHANISM FOR | \checkmark |

GOVERNMENT SECTORS CONTRIBUTING TO DROWNING PREVENTION:

Health | Police | Maritime Safety | Disaster Risk Reduction | Sport and Leisure | Tourism | Military / Coastguard | Departamental Governments

NON-GOVERNMENT SECTORS CONTRIBUTING TO DROWNING **PREVENTION:**

Lifesaving organizations | Swimming associations | Research organizations | Search and rescue organizations

| POPULATION ^c | INCOME GROUP ^d |
|--------------------------------|---------------------------|
| 3 388 081 | High income |

GROSS NATIONAL INCOME PER CAPITA 19 530

UN World Population Prospects (2023)

^d World Bank Income Groups

DATA

DROWNING DEATHS CAPTURED IN VITAL REGISTRY SYSTEM MOST DETAILED NATIONAL DATA SOURCE CAPTURES:

| Age of victim | \checkmark | Sex of victim | \checkmark |
|--------------------|--------------|------------------------------|--------------|
| Type of water body | ✓ | Activity at time of drowning | \checkmark |

INTERVENTIONS Daycare services provided for pre-school children

AWARENESS RAISING

Campaigns on child safety

National coverage

Not implemented

Don't know / did not provide

before or during aquatic activities

Drowning prevention mass media campaigns

Sub-national with extensive coverage Sub-national levels with limited coverage

Campaigns highlighting the dangers of consuming alcohol

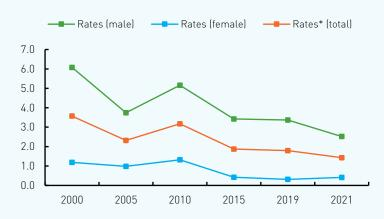
| Swimming and water safety included in school curriculum |
|---|
| Barriers installed to limit access to water |
| Lifeguards present at public swimming venues |
| Rescue and resuscitation training programmes available |
| Operational search and rescue service present |
| Free weather alerts available |
| Operational disaster warning systems |
| Community resilience for managing flood risk exists |
| |

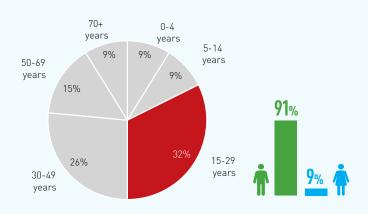
Community disaster resilience programs exist which specify drowning

POLICY AND LEGISLATION

| Policy for disaster risk management which specifies drowning | NATIONAL |
|---|----------|
| Legislation for fencing around private swimming pools | NO |
| Legislation for fencing around public swimming pools | NO |
| Legislation to ensure safety of domestic passenger water transport | NATIONAL |
| Legislation mandating lifejacket use when boating | NATIONAL |
| Regulations preventing alcohol consumption and/or sales near public waterbodies | NATIONAL |

RATE OF DROWNING DEATHS OVER TIME





SHARE OF DROWNING DEATHS BY AGE GROUP AND SEX

* Rate = age standardized death rate Source: Global Health Estimates Data, 2000-2021 34 (2022)

1.4 (2021)

UZBEKISTAN

REPORTED FATALITIES (YEAR)^a:

797 (2022)

3.4 (2021)

WHO ESTIMATED DROWNING FATALITIES (YEAR)^b: 1200 (2021)

WHO ESTIMATED DEATH RATE PER 100 000 POPULATION (YEAR)^b:

^a Data from Republican Scientific and Practical Center of Forensic Medical Examination
 ^b Data from WHO Global Health Estimates. Numbers of deaths have been rounded according to the following scheme: < 100 rounded to nearest 1; 100–999 rounded to nearest 10; 1000–9999 rounded to nearest 100; and > 10 000 rounded to nearest 1000.

GOVERNANCE AND COORDINATION

NATIONAL FOCAL POINT FOR DROWNING PREVENTION

NATIONAL DROWNING PREVENTION STRATEGY

NATIONAL COORDINATION MECHANISM FOR DROWNING PREVENTION

GOVERNMENT SECTORS CONTRIBUTING TO DROWNING PREVENTION:

NON-GOVERNMENT SECTORS CONTRIBUTING TO DROWNING PREVENTION:

| POLICY AND LEGISLATION | |
|---|------------|
| Policy for disaster risk management which specifies drowning | DON'T KNOW |
| Legislation for fencing around private swimming pools | DON'T KNOW |
| Legislation for fencing around public swimming pools | DON'T KNOW |
| Legislation to ensure safety of domestic passenger water transport | DON'T KNOW |
| Legislation mandating lifejacket use when boating | DON'T KNOW |
| Regulations preventing alcohol consumption and/or sales near public waterbodies | DON'T KNOW |

POPULATIONINCOM35 652 307Lower

INCOME GROUP^d Lower middle income

GROSS NATIONAL INCOME PER CAPITA 2 360

UN World Population Prospects (2023)

^d World Bank Income Groups

DATA

DROWNING DEATHS CAPTURED IN VITAL REGISTRY SYSTEM MOST DETAILED NATIONAL DATA SOURCE CAPTURES:

| Age of victim | \checkmark | Sex of victim | \checkmark |
|--------------------|--------------|------------------------------|--------------|
| Type of water body | ✓ | Activity at time of drowning | \checkmark |

INTERVENTIONS

| Daycare services provided for pre-school children | |
|---|--|
| Swimming and water safety included in school curriculum | |
| Barriers installed to limit access to water | |
| Lifeguards present at public swimming venues | |
| Rescue and resuscitation training programmes available | |
| Operational search and rescue service present | |
| Free weather alerts available | |
| Operational disaster warning systems | |
| Community resilience for managing flood risk exists | |
| | |

Community disaster resilience programs exist which specify drowning

AWARENESS RAISING

Drowning prevention mass media campaigns

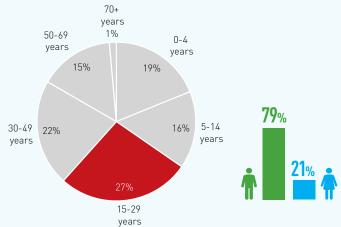
Campaigns on child safety

Campaigns highlighting the dangers of consuming alcohol before or during aquatic activities

National coverage Sub-national with extensive coverage

- Sub-national levels with limited coverage
- Not implemented
- Don't know / did not provide

SHARE OF DROWNING DEATHS BY AGE GROUP AND SEX



RATE OF DROWNING DEATHS OVER TIME



* Rate = age standardized death rate

Source: Global Health Estimates Data, 2000-2021

Source: Republican Scientific and Practical Center of Forensic Medical Examination (2022)

VIET NAM

REPORTED FATALITIES (YEAR)^a:

4 019 (2021)

7.8 (2021)

WHO ESTIMATED DROWNING FATALITIES (YEAR)^b: 7700 (2021)

WHO ESTIMATED DEATH RATE PER 100 000 POPULATION (YEAR)^b:

^a Data from Ministry of Labor, War Invalids and Social Affairs

 Data from WHO Global Health Estimates. Numbers of deaths have been rounded according to the following scheme: < 100 rounded to nearest 1; 100–999 rounded to nearest 10; 1000–9999 rounded to nearest 100; and > 10 000 rounded to nearest 1000.

GOVERNANCE AND COORDINATION

NATIONAL FOCAL POINT FOR DROWNING PREVENTION

NATIONAL DROWNING PREVENTION STRATEGY

NATIONAL COORDINATION MECHANISM FOR DROWNING PREVENTION

GOVERNMENT SECTORS CONTRIBUTING TO DROWNING PREVENTION:

Health | Police | Transport | Maritime Safety | Disaster Risk Reduction | Education | Ministry of Labor, War Invalids and Social Affairs | Ministry of Culture – Sports and Tourism | Ministry of Agriculture and Rural Development | Ministry of Construction | Vietnam Women's Union, Ho Chi Minh Communist Youth Union, Vietnam Farmers' Union

NON-GOVERNMENT SECTORS CONTRIBUTING TO DROWNING PREVENTION:

Swimming associations | Research organizations | The Campaign for Tobacco-Free Kids | Hue Help | Swim Viet Nam

POLICY AND LEGISLATION

| Policy for disaster risk management which specifies drowning | NATIONAL |
|---|----------|
| Legislation for fencing around private swimming pools | NO |
| Legislation for fencing around public swimming pools | NATIONAL |
| Legislation to ensure safety of domestic passenger water transport | NATIONAL |
| Legislation mandating lifejacket use when boating | NATIONAL |
| Regulations preventing alcohol consumption and/or sales near public waterbodies | NO |

RATE OF DROWNING DEATHS OVER TIME



* Rate = age standardized death rate

Source: Global Health Estimates Data, 2000-2021

POPULATION^c INCO 100 352 192 Low inco

INCOME GROUP^d GROSS N Lower middle 4 180 income

GROSS NATIONAL INCOME PER CAPITA 4 180

UN World Population Prospects (2023)

^d World Bank Income Groups

DATA

DROWNING DEATHS CAPTURED IN VITAL REGISTRY SYSTEM MOST DETAILED NATIONAL DATA SOURCE CAPTURES:

| Age of victim | Sex of victim | \checkmark |
|--------------------|------------------------------|--------------|
| Type of water body | Activity at time of drowning | \checkmark |

INTERVENTIONS

| Daycare services provided for pre-school children | |
|---|--|
| Swimming and water safety included in school curriculum | |
| Barriers installed to limit access to water | |
| Lifeguards present at public swimming venues | |
| Rescue and resuscitation training programmes available | |
| Operational search and rescue service present | |
| Free weather alerts available | |
| Operational disaster warning systems | |
| Community resilience for managing flood risk exists | |
| Community disaster resilience programs exist which specify drowning | |

AWARENESS RAISING

Drowning prevention mass media campaigns

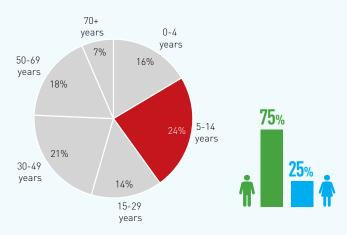
Campaigns on child safety

Campaigns highlighting the dangers of consuming alcohol before or during aquatic activities

National coverage Sub-national with extensive coverage Sub-national levels with limited coverage Not implemented

Don't know / did not provide

SHARE OF DROWNING DEATHS BY AGE GROUP AND SEX



Source: Ministry of Labor, War Invalids and Social Affairs (2021)

ZAMBIA

REPORTED FATALITIES (YEAR)^a:

89 (2022)

4.9 (2021)

X

WHO ESTIMATED DROWNING FATALITIES (YEAR)^b: 1 000 (2021)

WHO ESTIMATED DEATH RATE PER 100 000 POPULATION (YEAR)^b:

^a Data from Zambia Police Service

^b Data from WHO Global Health Estimates. Numbers of deaths have been rounded according to the following scheme: < 100 rounded to nearest 1; 100–999 rounded to nearest 10; 1000–9999 rounded to nearest 100; and > 10 000 rounded to nearest 1000.

GOVERNANCE AND COORDINATION

```
NATIONAL FOCAL POINT FOR DROWNING PREVENTION
NATIONAL DROWNING PREVENTION STRATEGY
```

NATIONAL COORDINATION MECHANISM FOR DROWNING PREVENTION

GOVERNMENT SECTORS CONTRIBUTING TO DROWNING PREVENTION:

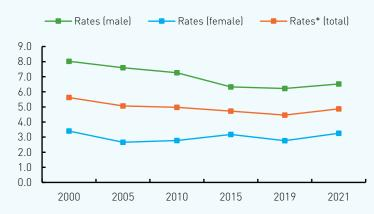
Health | Police | Transport | Maritime Safety | Disaster Risk Reduction | Environment / Climate | Sport and Leisure | Military / Coastguard | Fisheries | Metrology Department | Livestock Department | Water Development Bodies

NON-GOVERNMENT SECTORS CONTRIBUTING TO DROWNING PREVENTION:

Lifesaving organizations \mid Swimming associations \mid Search and rescue organizations \mid Fisher associations

| POLICY AND LEGISLATION | |
|---|----------|
| Policy for disaster risk management which specifies drowning | NO |
| Legislation for fencing around private swimming pools | NO |
| Legislation for fencing around public swimming pools | NO |
| Legislation to ensure safety of domestic passenger water transport | NATIONAL |
| Legislation mandating lifejacket use when boating | NATIONAL |
| Regulations preventing alcohol consumption and/or sales near public waterbodies | NO |

RATE OF DROWNING DEATHS OVER TIME



* Rate = age standardized death rate

Source: Global Health Estimates Data, 2000-2021

POPULATION[•] IN 20 723 965 Lo

N^c INCOME GROUP^d Lower middle income GROSS NATIONAL INCOME PER CAPITA 1 320

UN World Population Prospects (2023)

^d World Bank Income Groups

DATA

DROWNING DEATHS CAPTURED IN VITAL REGISTRY SYSTEM MOST DETAILED NATIONAL DATA SOURCE CAPTURES:

| Age of victim | \checkmark | Sex of victim | \checkmark |
|--------------------|--------------|------------------------------|--------------|
| Type of water body | ✓ | Activity at time of drowning | \checkmark |

INTERVENTIONS

| Daycare services provided for pre-school children | |
|---|--|
| Swimming and water safety included in school curriculum | |
| Barriers installed to limit access to water | |
| Lifeguards present at public swimming venues | |
| Rescue and resuscitation training programmes available | |
| Operational search and rescue service present | |
| Free weather alerts available | |
| Operational disaster warning systems | |
| Community resilience for managing flood risk exists | |
| Community disaster resilience programs exist which specify drowning | |

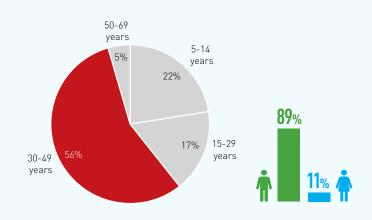
AWARENESS RAISING

Drowning prevention mass media campaigns

Campaigns on child safety

Campaigns highlighting the dangers of consuming alcohol before or during aquatic activities

National coverage
 Sub-national with extensive coverage
 Sub-national levels with limited coverage
 Not implemented
 Don't know / did not provide



ZIMBABWE

REPORTED FATALITIES (YEAR)^a:

200 (2023)

6.5 (2021)

NO

WHO ESTIMATED DROWNING FATALITIES (YEAR)^b: 1 000 (2021)

WHO ESTIMATED DEATH RATE PER 100 000 POPULATION (YEAR)^b:

- ^a Data from Sub Aqua Unit, Zimbabwe Republic Police
- ^b Data from WHO Global Health Estimates. Numbers of deaths have been rounded according to the following scheme: < 100 rounded to nearest 1; 100–999 rounded to nearest 10; 1000–9999 rounded to nearest 100; and > 10 000 rounded to nearest 1000.

GOVERNANCE AND COORDINATION

NATIONAL FOCAL POINT FOR DROWNING PREVENTION

GOVERNMENT SECTORS CONTRIBUTING TO DROWNING PREVENTION: Police | Disaster Risk Reduction | Education | Fisheries

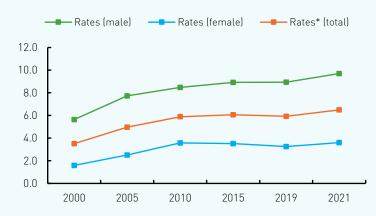
NON-GOVERNMENT SECTORS CONTRIBUTING TO DROWNING

PREVENTION: Lifesaving organizations | Swimming associations

POLICY AND LEGISLATION Policy for disaster risk management which specifies drowning

| Legislation for fencing around private swimming pools | NO |
|---|----------|
| Legislation for fencing around public swimming pools | NO |
| Legislation to ensure safety of domestic passenger water transport | NATIONAL |
| Legislation mandating lifejacket use when boating | NATIONAL |
| Regulations preventing alcohol consumption and/or sales near public waterbodies | NATIONAL |

RATE OF DROWNING DEATHS OVER TIME



Source: Global Health Estimates Data, 2000-2021

POPULATION^c IN 16 340 822 Lo

N° INCOME GROUP^d Lower middle income GROSS NATIONAL INCOME PER CAPITA 1 740

UN World Population Prospects (2023)

^d World Bank Income Groups

DATA

DROWNING DEATHS CAPTURED IN VITAL REGISTRY SYSTEM MOST DETAILED NATIONAL DATA SOURCE CAPTURES:

| Age of victim | \checkmark | Sex of victim | \checkmark |
|--------------------|--------------|------------------------------|--------------|
| Type of water body | | Activity at time of drowning | \checkmark |

INTERVENTIONS

| Daycare services provided for pre-school children |
|---|
| Swimming and water safety included in school curriculum |
| Barriers installed to limit access to water |
| Lifeguards present at public swimming venues |
| Rescue and resuscitation training programmes available |
| Operational search and rescue service present |
| Free weather alerts available |
| Operational disaster warning systems |
| Community resilience for managing flood risk exists |
| |

Community disaster resilience programs exist which specify drowning

AWARENESS RAISING

Drowning prevention mass media campaigns

Campaigns on child safety

Campaigns highlighting the dangers of consuming alcohol before or during aquatic activities

National coverage Sub-national with extensive coverage Sub-national levels with limited coverage Not implemented

- Don't know / did not provide
- Don't know / and not provide

No data by age



References

References

- Global drowning prevention. Adopted by the United Nations General Assembly, seventy-fifth session, resolution 75/273, 29 April 2021. New York (NY): United Nations; 2021 (https://documents.un.org/ doc/undoc/gen/n21/106/27/pdf/n2110627.pdf, accessed 26 September 2024).
- Resolution WHA76.18. In: Seventy-sixth World Health Assembly, Geneva, 30 May 2023. Geneva: World Health Organization; 2023 (https://apps.who. int/gb/ebwha/pdf_files/WHA76/A76_R18-en.pdf, accessed 26 September 2024).
- Global Health Estimates, 2021 [online database]. Geneva: World Health Organization; 2021 (https:// www.who.int/data/global-health-estimates, accessed 30 September 2024).
- Global report on drowning: preventing a leading killer. Geneva: World Health Organization; 2014 (https://iris.who.int/bitstream/ handle/10665/143893/9789241564786_eng.pdf, accessed 26 September 2024).
- Davey M, Callinan S, Nertney L. Identifying risk factors associated with fatal drowning accidents in the paediatric population: a review of international evidence. Cureus. 2019;11(11). https://doi. org/10.7759/cureus.6201.
- Wallis BA, Watt K, Franklin RC, Taylor M, Nixon JW, Kimble RM. Interventions associated with drowning prevention in children and adolescents: systematic literature review. Inj Prev. 2015;21(3):195–204. https://doi.org/10.1136/injuryprev-2014-041216.
- Clemens T, Peden AE, Franklin RC. Exploring a hidden epidemic: drowning among adults aged 65 years and older. JAH. 2021;33(10):828-37. https://doi.org/10.1177/08982643211014770.

- Roberts K, Thom O, Devine S, Leggat PA, Franklin RC. A focus on sex differences in drowning deaths in Australia: the need for reporting on sex and gender in drowning research. J Public Health. 2024;32(9):1797–1814. https://doi.org/10.1007/ s10389-023-01931-3.
- Fishing Safety. In: Food and Agriculture Organization [website]. Rome: Food and Agriculture Organization; 2024 (https://www.fao.org/fishing-safety, accessed 26 September 2024).
- Preventing drowning in the fishing industry. In: WHO/Newsroom [website]. Geneva: World Health Organization; 2023 (https://www.who.int/newsroom/feature-stories/detail/preventing-drowning-inthe-fishing-industry, accessed 26 September 2024).
- International Panel on Climate Change. Climate Change 2022: Impacts, adaptation and vulnerability. Working Group II Contribution to the Sixth Assessment Report of the Intergovernmental Panel on Climate Change. Cambridge, UK and New York (NY): Cambridge University Press; 2022.
- Sindall R, Mecrow T, Queiroga AC, Boyer C, Koon W, Peden AE. Drowning risk and climate change: a state-of-the-art review. Inj Prev. 2022;28(2):185–91. https://doi.org/10.1136/injuryprev-2021-044486.
- Doocy S, Daniels A, Murray S, Kirsch TD. The human impact of floods: a historical review of events 1980– 2009 and systematic literature review. PLOS Curr. 2013;5(5).
- Sharma S, Blagrave K, Watson SR, O'Reilly CM, Batt R, Magnuson JJ et al. Increased winter drownings in ice-covered regions with warmer winters. PLoS One. 2020;15(11):e0241222. https://doi.org/10.1371/ journal.pone.0241222.

- Beltaos S, Prowse T. River-ice hydrology in a shrinking cryosphere. Hydrol Process. 2009;23(1):122–44. https://doi.org/10.1002/ hyp.7165.
- Peden AE, Mason HM, King JC, Franklin RC. Examining the relationship between heatwaves and fatal drowning: a case study from Queensland, Australia. Inj Prev. 2024;30(1):7–13. https://doi. org/10.1136/ip-2023-044938.
- Jagnoor J, Lukaszyk C, Baset KU, Ivers R, Easmin S, Rahman A. Context of water-transport related drownings in Bangladesh: a qualitative study. BMC Public Health. 2019;19(1). https://doi.org/10.1186/ s12889-019-7871-1.
- World migration report 2024. Geneva: International Organization for Migration; 2024 (https://worldmigrationreport.iom.int/, accessed 30 September 2024).
- Missing Migrants Project [website]. Geneva: Innernational Organization for Migration and Global Data Institute; 2024 (https://missingmigrants.iom. int/data, accessed 30 September 2024).

- Willcox-Pidgeon SM, Franklin RC, Leggat PA, Devine S. Identifying a gap in drowning prevention: high-risk populations. Inj Prev. 2020;26(3):279–88. https://doi. org/10.1136/injuryprev-2019-043432.
- Haw C, Hawton K. Suicide and self-harm by drowning: a review of the literature. Arch Suicide Res. 2016;20(2):95–112. https://doi.org/10.1080/13811118. 2015.1025120.
- Lukaszyk C, Ivers RQ, Jagnoor J. Systematic review of drowning in India: assessment of burden and risk. Inj Prev. 2018;24(6):451–8. https://doi.org/10.1136/ injuryprev-2017-042622.
- Peden AE, Scarr J, Doan Minh T, Latif R, Le Thi Anh D, Chong TL et al. Drowning prevention challenges and opportunities: an exploratory study of perspectives of delegates from ASEAN nations. PLoS one. 2024;19(6):e0304138. https://doi. org/10.1371/journal.pone.0304138.
- Hidden depths: the global investment case for drowning prevention. Geneva: World Health Organization; 2023 (https://iris.who.int/bitstream/ handle/10665/371701/9789240077720-eng. pdf?sequence=1, accessed 30 September 2024).

Annex 1. Methodology

This report presents the findings of the first global situational assessment performed by WHO on drowning prevention, which builds on experiences from two regional reports published in 2021: the *Regional status report on drowning in South-East Asia (1)* and the *Regional status report on drowning in the Western Pacific (2)*.

For this report, a consultative Advisory Board was established to evaluate the structure of both previous regional reports and their outcomes, and to discuss the focus for this report. Following the advice of the Advisory Board, the objectives for this report were broadened to better reflect Member States' commitments to drowning prevention through both the United Nations General Assembly (UNGA) Resolution on Drowning Prevention (2021) *(3)* and World Health Assembly (WHA) Resolution on Accelerating Action on Global Drowning Prevention (2023) *(4)*.

WHO Regional Advisors established regional networks through their respective WHO Regional Data Focal Points (RDFP) and government-designated National Data Focal Points (NDFP). In turn, NDFPs were invited to seek

Data sources

This report uses several data sources. These include:

a) WHO latest data on deaths by country. Drowning mortality estimates throughout the report have been taken from WHO Global Health Estimates (GHE), which provide a comprehensive and comparable set of cause of death estimates from year 2000 onwards. The latest estimates (2021) are accessible on the WHO Global Health Estimates website (who.int). For detailed information on methodology used, please refer to WHO methods and data sources for countrylevel causes of death 2000-2021 (5). help from up to 10 National Data Collaborators (NDCs) to foster country-based networks of experts from a variety of backgrounds and arrive at consensual responses to the questionnaire developed for this project. WHO headquarters coordinated the management and data collection processes using online tools, which were specifically built for this report. Data validation required frequent consultation with collaborators. For the most part, all processes were handled remotely, though a number of countries held national face-to-face consultations to complete the questionnaire.

Once the report (including the country and territory profiles) and the summary report were available, feedback was solicited from Advisory Board members, WHO Regional Advisors and Regional Data Focal Points (RDFPs). Estimated mortality figures were shared with countries and territories to enable them to respond to any changes resulting from the verification and validation process. This consultation provided countries with an opportunity to comment on WHO's estimates for drowning fatalities, which may not correspond to countries' official statistics.

b) Data collected for this report via survey.

Following the advice of the Advisory Board, the questionnaire used for previous regionals reports was updated and simplified (the questionnaire was significantly reduced in length) and better reflect the commitments set out in both UNGA and WHA resolutions. The new survey was reviewed by Advisory Board members and WHO Headquarters and Regional Advisors on Injury. The questionnaire was officially translated into all six official UN languages, as well as Portuguese, and distributed by RDFPs to NDFPs. A supporting Instruction Guide was developed and translated into the aforementioned languages to provide additional detail and clarification on each question included. Data collection ran from June 2023 to April 2024. A copy of the original questionnaire in English is available. Training on completion of the questionnaire and the use of the platform was done via online meetings during the second quarter of 2023. Data validation involved verifying data against source documents where available and checking for logical inconsistencies. Discrepancies were referred, where possible, to the NDFPs for resolution. The platform allowed for the uploading of support documents as needed. Data in the survey was requested in relation to 2023 or as close to it as possible.

c) Qualitative data collected on perspectives of drowning risk. As part of data collection for this report, all multisectoral respondents contributing data to the project questionnaire were asked to discuss their perspectives on drowning within their country. Prompts were provided to illicit discussion on drowning risks for specific life stages, locations, activities and events in the national context. The outcomes of these discussions were summarized in one sentence of open text against each prompt which represented consensus at the national level. This text underwent qualitative analysis (thematic coding) to investigate trends. Due to a general dearth in quantitative data providing detail on the context of drowning deaths, these open-text responses have been used as a proxy to better understand national circumstances in which drownings occur.

d) WHO review of legislation collected for the Global status report on drowning prevention 2024.

The WHO-generated questionnaire performed detailed investigation into two legislative matters associated with improving safety around water: legislation for safety of water transport vessels and legislation for fencing around the perimeter of public and private swimming pools. Using the answers to the questionnaire and supporting legislation documentation provided by country contributors or identified in legal libraries and/or via the Internet, an experienced and trained lawyer validated country submissions. The lawyer performed in-depth analyses on all available legislation, identifying emerging, frequently cited, key attributes. Content analysis was then used to investigate which submitted pieces of legislation addressed each identified attribute, enabling the assessment of legislation content and comprehensiveness. The lawyer was a native English and Spanish speaker and used translations into English of legislation written in other languages. The review lasted from August 2023 to May 2024. The legal analysis was then shared with NDFPs, and a validation process was undertaken to resolve any data conflicts through discussion and/or submission of new legal documents.

e) WHO review of supporting document collected for the Global status report on drowning prevention 2024. The WHO-generated guestionnaire performed detailed investigation into supporting documentation associated with three WHO recommendations for drowning prevention: national drowning prevention strategies, national coordination mechanisms for drowning prevention, and policies for disaster risk management that reference drowning prevention. Using the answers to the questionnaire and supporting documentation provided by country contributors or identified via the Internet, experienced and trained project personnel validated country submissions. The team performed in-depth analyses on available documents. For national drowning prevention strategies, frequently cited, key attributes emerged, reflecting important features linked to strategy comprehensiveness and therefore, an increased likelihood of strategy effectiveness. For national coordination mechanisms, frequently cited, key attributes emerged that reflected important structural and operational considerations of mechanisms, and therefore an increased likelihood of mechanism effectiveness. For disaster risk management policies, frequently cited, key attributes emerged, providing detail on approaches taken by countries to incorporate drowning prevention into the broader, crosscutting agenda of disaster risk reduction. Content analysis was then used to investigate which submitted supporting documentation addressed the identified relevant attributes.

Data management

Data collected through the project was categorized into five domains and 25 subdomains, which reflect Member State commitments set out in the UNGA and WHA resolutions. Global progress in each of these domains and subdomains is set out in Section 7. For a description of indicators used in the text of this report, please see Annex 2.

Data analysis

This is a descriptive report and the primary unit of analyses are Member States and territories themselves, which we refer to as "countries" in the text. Analyses in the report include all Member States and territories voluntarily contributing to the report questionnaire. The analyses are kept at global level and variations by region and country-income level are presented.

Participation results

All 194 countries were formally invited to collaborate in this report, with 135 countries submitting completed questionnaires and agreeing to be included in the report. In addition, four territories requested to participate.¹⁰ This corresponds to a population of 6.9 billion people, representing 85% of the world's population.

Annex 1 references

- Regional status report on drowning in South-East Asia. Delhi: World Health Organization; 2021 (https://iris.who.int/handle/10665/343085, accessed 26 September 2024).
- Regional status report on drowning the Western Pacific. Manila: World Health Organization; 2021 (https://iris.who.int/handle/10665/343073, accessed 26 September 2024).
- Global drowning prevention. Adopted by the United Nations General Assembly, seventy-fifth session, resolution 75/273, 29 April 2021. New York (NY): United Nations; 2021 (https://documents.un.org/doc/ undoc/gen/n21/106/27/pdf/n2110627.pdf, accessed 26 September 2024).

NDFPs and NDCs for the 139 participating states or territories total nearly 1000 individuals. Additionally, over 60 professionals have participated in the production of this report, including WHO headquarters staff, regional advisors, RDFPs and consultants participating in data management, communications, and coordination.

- Resolution WHA76.18. In: Seventy-sixth World Health Assembly, Geneva, 30 May 2023. Geneva: World Health Organization; 2023 (https://apps.who.int/gb/ ebwha/pdf_files/WHA76/A76_R18-en.pdf, accessed 26 September 2024).
- WHO methods and data sources for countrylevel causes of death 2000-2021. Geneva: World Health Organization; 2024 (https://cdn.who.int/ media/docs/default-source/gho-documents/ global-health-estimates/ghe2021_cod_methods. pdf?sfvrsn=dca346b7_1, accessed 28 October 2024).

¹⁰ Bermuda, China, Hong Kong SAR, China, Macao SAR, Zanzibar (United Republic of Tanzania)


Annex 2. Five domains and 25 subdomains for drowning prevention

Data collected through the project were categorized into five domains and 25 subdomains that reflect Member State commitments set out in the UNGA and WHA resolutions. Global progress in each of these domains and subdomains is set out in Section 7. A breakdown of indicators contributing to each domain is outlined below.

| Subdomain titles | Indicators contributing to each subdomain | Number of countries meeting indicator (n=139) | % of countries meeting indicator | Final indicator calculated for domain |
|--|--|--|---|--|
| 1a. National focal point | % of countries with a government nominated national focal person or sector/department for drowning prevention | 74 | 53% | |
| 1b. National coordination mechanism | % of countries with a national coordination mechanism for drowning prevention | 56 | 40% | 40% |
| 1c. National drowning prevention strategy | % of countries who have a national drowning prevention strategy | 36 | 26% | |
| 2a. Disaster risk management policy | % of countries that have a dedicated national strategy, policy or plan for disaster risk management that prioritizes drowning risk reduction | 38 | 27% | |
| 2b. Legislation for safety of passenger vessels | % of countries with national laws that set out minimum safety requirements for the seaworthiness and operation (e.g. operator certification, passenger capacity etc.) of domestic passenger vessels | 110 | 79% | |
| 2c. Legislation mandating lifejacket use | % of countries with national regulations which make lifejacket use compulsory during recreational boating and/or on passenger transport vessels. | 90 | 65% | 42 % |
| 2d. Legislation for swimming pool fencing | % of countries with national laws that require the use of fencing to exclude unsupervised child access to public and or private swimming pools | 19 | 14% | |
| 2e. Alcohol regulations | % of countries that regulate alcohol consumption and/or sales from vendors operating in close proximity to public waterbodies such as beaches and public swimming pools at the national level | 36 | 26% | |

| Subdomain titles | Indicators contributing to each subdomain | Number of countries meeting indicator (n=139) | % of countries meeting indicator | Final indicator calculated for domain |
|---|--|--|---|--|
| 3a. Installation of barriers near water | % of countries who implement interventions promoting installation of physical barriers to control the access of children to water at the national level | 28 | 20% | |
| 3b. Swimming and water safety training | % of countries teaching swimming and water safety to children through schools as part of routine national curriculum | 31 | 22% | |
| 3c. Day care services for pre-school children | % of countries who provide safe places for pre- school children with structured arrangements for child care provided by trained adults at the national level | 39 | 28% | |
| 3d. Search and rescue services | % of countries with a nationally operating, dedicated search and rescue service, which is fully operational | 101 | 73% | |
| 3e. Lifeguard services | % of countries that provide lifeguard services at all designated public swimming venues at the national level | 53 | 38% | |
| 3f. First responder training | % of countries that offer regular and financially accessible programmes with accredited trainers to train bystanders in safe rescue and resuscitation with national coverage | 46 | 33% | 48% |
| 3g. Disaster and weather warning systems | % of countries with advanced national cyclone/ flood/tsunami warning systems in place and are operational | 99 | 71% | |
| 3h. Weather warning systems | % of countries who provide freely available weather alerts with information for safety on or near waterbodies, or in direct relation to flooding risks at the national level | 113 | 81% | |
| 3i. Building community disaster resilience | % of countries with national community resilience programmes that include drowning prevention measures for example basic rescue, first aid, swim skills and other drowning prevention awareness. | 58 | 42% | |
| 3j. Community flood risk management | % of countries who undertake national efforts to build community resilience to disasters and to manage flood risks | 101 | 73% | |
| 4a. Drowning prevention mass media campaigns | % of countries running national mass media communication campaigns with a specific focus to prevent drowning | 64 | 46% | |
| 4b. Awareness campaigns on child drowning prevention | % of countries running national mass media communication campaigns with a specific focus on child drowning prevention, including the importance of child supervision around water | 53 | 38% | 38% |
| 4c. Awareness campaigns on alcohol use near water | % of countries running national awareness campaigns to raise awareness on dangers of consuming alcohol before or during aquatic activities | 40 | 29% | |

| Subdomain titles | Indicators contributing to each subdomain | Number of countries meeting indicator (n=139) | % of countries meeting indicator | Final indicator calculated for domain |
|---|---|--|---|--|
| 5a. Capture of drowning deaths through civil registration systems | % of countries that capture drowning deaths through their civil registration and vital statistics registers | 90 | 65% | 56% |
| 5b. Availability of sufficiently detailed drowning data | % of countries that routinely collect at least one source of sufficiently detailed drowning data (with level of detailed recorded including age, sex, activity at time of drowning and type of water body) | 100 | 72% | |
| 5c. Capture of drowning deaths through cross-sectoral data collection | % of countries collecting drowning data through three or more separate government sectors | 70 | 50% | |
| 5d. Research on drowning | % of countries with research/academic institutions actively contributing to reducing the likelihood of drowning | 53 | 38% | |



World Health Organization

Department of Social Determinants of Health Safety and Mobility Unit

20 Avenue Appia 1211 Geneva 27 Switzerland Phone +41 22 791 2881 https://www.who.int/teams/socialdeterminants-of-health/safety-and-mobility/ global-report-on-drowning-prevention